

August 2023

www.oryxschool.qa

Respect | Integrity | Excellence | Compassion | Responsibility

مدرسة اوريكس العالمية




Welcome to Oryx International School

Welcome to Oryx International School, at Oryx we believe the first step in your child's education is the most important one. We pride ourselves on providing a unique, learning-enriched environment accompanied by highquality and experienced teaching staff.

We believe that every child is unique and special and it is our job to provide them with the appropriate attention, care, support and encouragement required to bring out his or her own talents and strengths. We lay down the foundation for children's success to move from one key stage to another to achieve both academically and personally throughout life.

Oryx International School is owned by Qatar Airways and managed by Orbital Education and is exclusively for the children of employees of Qatar Airways.



Orbital Education



Orbital Education, which is based in the UK, owns and operates a growing group of international schools across the globe that cater for students between the ages of 3 and 18 years.

They specialise in delivering the English National Curriculum, enhanced to meet the needs of an internationally diverse student population.

Our school values

Respect | Integrity | Excellence | Compassion | Responsibility

What we do

Our mission

Our mission at Oryx is to deliver an engaging, value rich, broad and balanced 'British International Education Programme' to the children of the employees of Qatar Airways by highly qualified and experienced UK teachers.

Our vision

Our vision is to ensure that students leave Oryx International School enabled, confident and ready to face the challenges that their next stage of life will bring. They will have developed effective behaviours that will enable them to thrive and succeed as global citizens of the 21st century.

Code of Conduct

All members of our school community are valued and should value others.

Be respectful

- in speech and conduct
- by showing respect for others
- by being attentive
- by speaking when it is your turn to do so
- by respecting school equipment and that of your classmates
- by speaking in the language of the class

Be prepared

- by wearing the school uniform correctly
- by being on time
- by being organised
- by having all the correct equipment
- by being ready to work

Be hard-working

- by following instructions
- by starting work quickly
- by being focused on the learning activity
- by completing homework

Be responsible

- by taking pride in your work
- by caring for your surroundings
- by moving around the school calmly
- by observing all safety practices
- by using all equipment carefully

Certain forms of behaviour will not be tolerated under any circumstances:

- Bullying and malicious teasing
- Cyberbullying
- Physical or verbal abuse
- Persistent lying to a member of staff

- Stealing
- Vandalism
- · Cheating in an exam
- Insolence towards any member of staff

PLEASE NOTE

Mobile phones are not allowed to be used during the school day, whilst on site, on a school trip or at an official school event. Secondary students can only use their mobile phones with their teacher's permission. Collection at the end of the school day can be expedited by using mobile phones.

Chewing gum, all nuts and sunflower seeds and carbonated soft drinks are not allowed in school.

We have a very clear set of procedures for dealing with any breach of conduct at school and whilst we endeavour to support and reinforce positive behaviour, students will be accountable for their own actions and should expect consequences for any unacceptable behaviour as per our Rewards and Sanctions Policy.

Reporting incidents

Students have a responsibility to report incidents of bullying, stealing and vandalism to a member of staff because these things are very damaging. Covering up for others will do much more harm than good. Please speak to your children about this.

Secondary school structure

Key Stage	Year group	Curriculum	Exams
Key Stage 3	Year 7	UK National Curriculum plus regulatory requirements of the MOE&HE, Qatar	Termly school exams
,g	Year 8	UK National Curriculum plus regulatory requirements of the MOE&HE, Qatar	Termly school exams
	Year 9	UK National Curriculum plus regulatory requirements of the MOE&HE, Qatar	Termly school exams
Key Stage 4	Year 10	First year of I/GCSE courses with Edexcel Pearson Examination Board	Termly exams and GL Assessments
	Year 11	Second year of I/GCSE courses with Edexcel Pearson Examination Board	 Mock exams in November/ December and March Most external exams in May/June
Key Stage 5	Year 12	First year of A Level and BTEC Courses Edexcel Pearson Examination Board	Mock exams in Nov/ Dec.Most external exams in May/June
	Year 13	Second year of A Level and BTEC Courses Edexcel Pearson Examination Board	Mock exams in Nov/Dec.Most external exams in Jan & May/ June.

School routine

06:50	School gates / doors open
07:15	School gates / doors close
07:15 - 07:30	School starts - Registration taken and Form time
07:30	Lesson 1
08:25	Lesson 2
09:20	Break
09:35	Lesson 3
10:30	Lesson 4
11:25	Lunch
12:10	Lesson 5
13:05	Lesson 6
14:00	School gates / doors open
14:15	School gates / doors close for 14:00 pick up
14:15	End of academic school day
14:10	ASAs begin
15:00	ASAs end - Students must be collected on time
15:30	External ASAs begin - TBC

Registration and Form Time

Each Form Class will meet for 10 minutes at the beginning of each school day. This will allow Tutors to:

Register students attendance and punctuality, follow up referrals from teachers (positive and negative), check on the wellbeing of students, announce any forthcoming school events or activities, and send any occasional letters or forms to parents.

Assemblies & trips, Parent portal, School policies

Assemblies form an important part of the pastoral programme.

Assemblies

Assemblies form an important part of the pastoral programme in our Secondary School. Year Group assemblies and whole school Secondary assemblies will take place on a regular rotation during PSHE lessons.

Form Tutors and SLT will be responsible for providing a programme of assemblies.

Field trips and outings

School trips are considered important to your child's learning, all visits are encouraged as they are associated with schoolwork and projects. Parents will be required to give permission for all outings and will be asked to cover the cost of arranged trips, including transport and entrance fees, we will try to keep costs to a minimum. All trips are risk assessed in advance and signed off by the Executive Principal.

Parents will be provided with a Transportation Agreement Policy via a link at the beginning of the academic year, which needs to be completed as per the email instructions.

A Trip Permission Form will be sent out for each trip, which needs to be completed and returned to the Class Teacher or Form Tutor.

Parent Portal

Our Parent Portal will give you access to relevant school information, most importantly your child's School Report as well as the School Calendar and essential school documents and forms.

To create an account, our technical team will send you an email with the link to the parent portal

https://parentsoryx.orbitaled.com/

and your personal registration details which will include your registration number and password with a step-by-step process to follow.

Once you have set up your account please check under 'COMMUNICATION --> MY CONTACT INFORMATION" to update your contact details, this will ensure that the school has your current information.

If you have any difficulties with setting up your account, you can contact IT on +974 4036 0088 for assistance.

School Policies

Our main school policies can be found on our website: https://oryxschool.qa/school-life/school-policies-reports, other policies will be made available through the Parent Portal.

Policies on our website include:

- Admissions
- Anti-bribery & Corruption
- Anti-bullying
- BYOD (Bring your own device to school)
- Child Protection and Safeguarding
- Concerns and Complaints
- Curriculum
- EAL (English as an Additional Language)
- Equal Opportunities

- Fee Schedule and Regulation Agreement
- First Aid
- Global Citizenship, Internationalism and Intraculturalism
- Health and Safety
- · Online Safety
- Parent Code of Conduct
- Peer on Peer Abuse
- · Rewards and Sanctions Primary
- Rewards and Sanctions Secondary
- SEND
- Staff Behaviour Code of Conduct
- Student Attendance
- Withdrawal Form

School information



DID YOU KNOW?

An attendance level of 90% means your child is missing 1 day of learning every two weeks...

Homework

Homework forms an integral part of your child's education. We constantly review our procedures for homework in light of most effective practice and new arrangements for the curriculum in KS3. As an initial guide, we recommend the following advice to parents:

KS3: Students receive homework regularly each week from core subjects (English, Maths and Science). Other subjects may vary the regularity of homework and set longer time frames for projects and research topics etc. In general, each homework task should last no longer than 30 minutes. Where specific homework tasks have not been set, students are encouraged to revise notes, research, continue with further reading and preparation of the topics in class.

A Homework timetable will help students and parents to organise homework schedules. This is included in the Student Planner.

Homework should be seen as additional study at home to complement the work done in school time. It should not be excessive and students should not become stressed over this. Students are, however, expected to hand in homework on time and completed to the best of their ability. Students should record the due date for each piece of homework in their pupil planner.

Flipped learning: sometimes the teacher will ask students to prepare work at home to be discussed later in class. This allows for more time in class to help and support each pupil's learning and progress.

Enrichment opportunities

Enrichment activities are currently not taking place in Qatar. When enrichment activities are back up and running we provide a range of optional activities and clubs to help our students develop various skills and pursue interests. We also provide a number of visits and trips which are complemented by a programme of visiting speakers from the community. We expect our students to take advantage of these opportunities and to contribute to the wider life of the school through in-school events, charity events and other organised activities. All students must sign up for at least one After School Activity per week. Some optional activities require an additional payment as they are provided by outside agencies.

Student leaders

We believe in giving students the opportunity to take responsibility for certain aspects of school life and to experience leadership. Each form class elects two representatives for the Student Council which meets regularly to discuss student issues and to contribute to the wider life of the school community. These posts will rotate each term.

In addition, various monitor posts and buddy positions will be available for students in their areas of particular interest (eg) library etc.

Concerns

If you have any concerns regarding the welfare of your child, you should contact your child's **Head of Year** in the first instance in order to raise the matter. Thereafter, the **Assistant Principal** - **Head of Secondary** will be able to meet with you to discuss any specific ongoing concerns.

The school operates an Anti-Bullying Policy (including Cyber-Bullying) and we encourage students, parents and staff to discuss concerns openly towards a satisfactory conclusion. In all cases of wrong-doing we aim to change attitudes and behaviour to more acceptable levels and where necessary implement appropriate sanctions.

If you have a concern regarding a member of staff, or a particularly sensitive issue, please contact Mr. Laidlaw, Executive Principal, directly.

Attendance

Attendance at school and at every timetabled lesson or activity is compulsory. If you wish your child to leave school during the school day or to miss any scheduled school day, please contact the school office in writing in advance. Requests to miss school will be treated on an individual basis and generally cannot be supported unless in extraneous circumstances.

We understand that sometimes children get ill and are unable to attend school, however, we expect a minimum of 95% - 97% attendance.

Subject information Timetable



Year 7 Curriculum

The curriculum in Year 7 is based on the National Curriculum of England and Wales supplemented by elements of the Qatar Curriculum as required by the MoEHE.

Subject	Lessons per fortnight	Curriculum
English	8	National Curriculum core
Mathematics	8	National Curriculum core
Science	8	National Curriculum core
Computer Science	2	National Curriculum
Art	2	National Curriculum
French	2	National Curriculum
Spanish	2	National Curriculum
Design Technology	2	National Curriculum
Geography	3	National Curriculum
History	3	National Curriculum
Physical Education	2	National Curriculum
PSHE	2	National Curriculum
Islamic Studies* or	4	Qatar Curriculum (MOE&HE)
Performing Arts	(2)	Complementary studies
QNV (Qatar National Vision Project)	(2)	
Arabic* or	8	Qatar Curriculum (MOE&HE)
English Reading	(2)	National Curriculum
Physical Education	(2)	Complementary studies
Enrichment programme	(4)	
Qatar History and Culture	2	Qatar Curriculum (MOE&HE)
Music	(1)	23 National Curriculum compulsory
Drama	(1)	

^{*}Arabic first language students only

Year 8 Curriculum

The curriculum in Year 8 is based on the National Curriculum of England and Wales supplemented by elements of the Qatar Curriculum as required by the MoEHE.

Subject	Lessons per fortnight	Curriculum
English	8	National Curriculum core
Mathematics	8	National Curriculum core
Science	8	National Curriculum core
Computer Science	2	National Curriculum
Art	2	National Curriculum
French	2	National Curriculum
Spanish	2	National Curriculum
Design Technology	2	National Curriculum
Geography	3	National Curriculum
History	3	National Curriculum
Physical Education	2	National Curriculum
PSHE	2	National Curriculum
Islamic Studies* or	4	Qatar Curriculum (MOE&HE)
Performing Arts	(2)	Complementary studies
QNV (Qatar National Vision Project)	(2)	
	(2)	
Arabic* or	8	Qatar Curriculum (MOE&HE)
English Reading	(2)	National Curriculum
Physical Education	(2)	Complementary studies
Enrichment programme	(4)	
Qatar History and Culture	2	Qatar Curriculum (MOE&HE)
Music	(1)	23 National Curriculum compulsory
Drama	(1)	

^{*}Arabic first language students only

Year 9 Curriculum

The curriculum in Year 9 is based on the National Curriculum of England and Wales supplemented by elements of the Qatar Curriculum as required by the MoEHE.

Subject	Lessons per fortnight	Curriculum
English	10	National Curriculum core
Mathematics	8	National Curriculum core
Science	8	National Curriculum core
Computer Science	2	National Curriculum
Art	2	National Curriculum
Design Technology	2	National Curriculum
Geography	3	National Curriculum
History	3	National Curriculum
French or Spanish	4	National Curriculum
Physical Education	2	National Curriculum
Music	2	National Curriculum
Drama	2	National Curriculum
PSHE	2	National Curriculum
Islamic Studies* or	4	Qatar Curriculum (MOE&HE)
QNV (Qatar National Vision Project)	(2)	Complementary studies
Enrichment programme	(2)	
Arabic* or	8	Qatar Curriculum (MOE&HE)
Physical Education	(2)	National Curriculum
Enrichment	(4)	Complementary studies
English Reading	(2)	Complementary studies
Qatar History and Culture	2	Qatar Curriculum (MOE&HE)
		23 National Curriculum compulsory

^{*}Arabic first language students only

Ministry of Education and Higher Education, Qatar (MOE&HE) *As an International school in Qatar we are obliged to offer an approved programme of lessons from the Qatar Curriculum as follows:

Subject	Lessons per fortnight	followed by
Islamic studies	4	All Muslim / Islamic students
Arabic language	8	All Arabic speaking students
Qatari History & Culture	28	All students

- Non- Arabic speaking students and non-Muslim students are not required to follow Arabic or Islamic Studies. Instead they will follow a programme of Complementary studies, which will include a lesson of Arabic for non-Arabic speakers.
- All students will follow I lesson per week of the History & Culture of Qatar.

Subject information Year 7



English

Half Term 1

War Horse

- 1. Writing in Character
- 2. Speaking and Listening speech writing

WWI History, Context of early 19th Century society, research, character relationship dynamics, sympathy and empathy building, writing in role, comprehension, hot seating, genre writing, narrative points, Report writing, writing to describe.

Half Term 2

War Horse

- 1. Analytical writing
- 2. Creative writing fan fiction

PEE paragraphs, recognising language devices and explaining their impact, writing to inform, building tension, compare and contrast writing, grammar practice, letter writing, writing to argue, expanding vocabulary.

Half Term 3

Our Day Out

- I. Write next Act 5 years on
- 2. Speaking and Listening
- 3. Writing a letter/diary/monologue / in role

(Role play, hot seating, writing in role, character studies, book comic design, research historical context, performance, reading in role, private reading, play script conventions, story boarding, film and play comparison) Letter writing to characters in role/to author.

Half Term 4

Our Day Out

- 1. Write next Act 5 years on
- 2. Speaking and Listening

(Role play, hot seating, writing in role, character studies, book comic design, research historical context, performance, reading in role, private reading, play script conventions, story boarding, film and play comparison) Letter writing to characters in role/to author.

Half Term 5

Introduction to poetry

- 1. Analysing Poetry
- 2. Writing a poem

Identifying poetic techniques, being aware of the cultural backgrounds of styles of poetry -e.g. Haiku-Japanese, conventions of styles of poetry, structure of poetry, rhythm and rhyme, meaning and tone, analogies, extended metaphors, music and poetry, art and poetry, black out poetry, spoken word, sensory description.

Half Term 6

Introduction to poetry

- Reading assessment exam (School based poems - Growing up, First day at school, The lesson, If, Bully poem) Transition poetry.
- 2. Comprehension questions, illustrating the poem, learn poetic terms, hot-seating, converting poetry in to prose, sequencing/comic strips, comparing contrasting poems, PEE paragraph analysis practice.

Mathematics

Half Term 1	Half Term 2	Half Term 3
Module title:	Module title:	Module title:
• Unit 1 - Data	· Unit 3 - Algebra	• Unit 5 - Shape
· Unit 2 - Number	· Unit 4 - Number.	• Unit 6 - Number
Half Term 4	Half Term 5	Half Term 6
Half Term 4 Module title:	Half Term 5 Module title:	Half Term 6 Module title:

Science - Pearson Exploring Science 7

Half Term 1	Half Term 2	Half Term 3
Cells, Tissues, Organs and Organ Systems	 Muscles and bones Acids and Alkalis 	 Current electricity Eco system
2. Mixtures and Separation		
3. Energy		
Half Term 4	Half Term 5	Half Term 6
1. Forces	1. Atoms and Elements	1. Project Learning
2. Particle Model	2. Sound	



Computer Science

Half Term 1	Half Term 2	Half Term 3
APP Creation – Create an APP for Oryx International School 1. APP Reseach 2. APP Design 3. Creation of APP 4. Evaluate APP	Scratch - Creating a Pacman Game 1. Design Game 2. Sprites 3. Actions 4. Variables 5. Finish Game 6. Evaluate Game	Input, Output and Hardware 1. Computer Systems 2. Input and Output devices 3. Hardware 4. Software 5. Memory 6. Build a Computer
Half Term 4	Half Term 5	Half Term 6
Website Creation	Kodu Game Making	Python Programming
1. Website Research	1. Design Game	1. What is Programming?
 Website Design Navigation and Menu 	2. Create Game3. Evaluate Game	Block programming compared to High Level Programming
4. Pages		3. Data Types
5. APP Content		4. Operators
		5. Constants and Variables
		6. Inputs
		7. Condition Statements - If and else statements

Art & Design

Half Term 1 & 2

Elements and principles of art and design. Concertina portfolio.

- 1. Using the art elements and principles, students will explore the interaction between people and the natural world. The impact (change) of the environment on human activity., the impact of scientific advancements on communities and environments.
- 2. The investigation is supported using a variety of artist models, including:
 - Unity & colour Jaspar Johns
 - · Rhythm & space Vicent Willem van Gogh
 - · Balance & shap Wassily Kandinsky
 - Emphasis & line Roy Lichtenstein
 - Contrast & texture Max Ernst
 - Movement & value Umberto Boccioni (Futurist)
 - Pattern & form Bridget Riley (Optical art)

Half Term 3 & 4

Zentangle design

- 1. Students will experiment and create their own Zentable designs while exploring the nature and purpose of creative expression.
- 2. Students will explore the concepts of:
 - Unity using proximity
 - Similar elements with variations
 - Working with contrast
 - Emphasis
 - Balance

Key Slills:

- Uses process journal to develop ideas and concepts
- Displays care for work done to the best of their personal ability
- Encouraging contributions from others
- Varies quality of line
- Selecting and rejecting information according to goal
- Use feedback to inform their own artistic development and processes.

Half Term 5 & 6

Linoleum relief printing

- 1. Inspired by the Biodiversity exhibition by Kurt Jackson.
- 2. Students will create their own leaf/biodiverse lino design, which illustrates effective use of line, shape, balance and positive and negative space.

Key Skills:

- Printing processes and how to use tools correctly
- How to hold goug + safety rules
- How to use 'V' Gouge, its purpose and basic function

Preparedness for class:

- Neccessary materials
- Equipment
- Sketchpad

Formal analysis

Design Technology

Half Term 1 & 2

Core Graphic Skills

1. During this unit students will be learning to develop basic design communication skills including sketching, drawing controlled lines, 3D sketching and annotation.

Pop-Up Book (Mechanisms)

- 1. Students will then design and make a prototype pop-up book.
- 2. The book is aimed at children, and must contain a creative, eye-catching and interesting design to capture their imaginations.
- 3. It will contain a range of card mechanisms such as rotary, v-fold, internal stand, mouth and slide.
- 4. The project allows students to learn to develop their design communication skills and understand basic graphic principles.

Half Term 3 & 4

Pewter Cast Keyring

- 1. In this project students will design and make a pewter cast piece of jewellery to a given theme.
- 2. Iin this unit students will research and develop a brief, develop a specification and from this generate ideas for designs.
- 3. Using CAD software students model and test their designs, and produce a mould before casting and finishing their designed product.


Mini Light Keyring

- 1. The LED key ring lights are designed as an introduction for students to design and make a product using basic electronics.
- 2. Students start by investigating the need for security and the problems of using locks in the dark.
- 3. They can then complete the design process of a mini-ligh, which can be attached to a key ring.

Half Term 5 & 6

Block Bots

- I. In this project students will create a small wooden character, with moveable arms and legs, that can be personalised.
- 2. Students will learn how to work safely in the workshop, how to select and identify tools and equipment by using the correct name and how to use basic hand tools and machinery to shape materials.
- 3. Students will be developing their knowledge and understanding of wood (soft, hard, manufactured board, processing, types, defects, sustainable forests and joining techniques).



Drama

Half Term 1

Drama Techniques

- 1. Students will learn various drama skills and techniques.
- 2. Basic theatre terminology and formats.
- Create characters, devise, use scripts and create short performances for assessment.
- 4. Students will explore a huge variety of drama techniques which they use throughout the subject.
- 5. Students will learn how they interpret signs and symbols on stage, through space, movement, lighting, sound, characterisation, and character interaction.
- Students are introduced to technical terms used within the industry.

Half Term 2

Drama Techniques continued

- I. Techniques covered:- Hot seating, Characterisation, still image, flashback, mark the moment, messenger, split- stage, narration, slow motion, choral speaking, performer as resource, physical theatre, sound scape and dramatic irony.
- 2. Understanding how to manipulate the language of theatre through:
 - Hot and cold spots on stage
 - Highlighting specific moments through lighting, sound, movement
 - Creating a lighting and sound cue sheet

Half Term 3

Ancient Greece

Learning Objectives: To explore theatrical convention and to what extent this is defined by the social and historical context of the performance.

- To develop students ability to create character, using Greek characters, myths and texts as their basis.
- 2. To use the dramatic structure of Greek Theatre as the form through which students create their own stories and performances.

Outcomes:

- Where European Theatre began, based on rituals.
- Stage configuration, role of the
- Identify 2 Playwrights and a play written by them as well as a Greek Myth

Half Term 4

Ancient Greece with plays

- 1. Develop work onto various Greek texts.
- 2. Various Scripts from Greek Theatre.
- 3. The origins of Ancient Greek
 Theatre, The Gods, The Chorus,
 Zeus, Euripides, Sophocles, Medea,
 Antigone, Oedipus, Amphitheatre,
 Pandora's Box, Masks, Comedy and
 Tragedy, Thespis, Hubris

Half Term 5

Drama Techniques

- Students will learn various drama skills and techniques.
- 5. Basic theatre terminology and formats.
- Create characters, devise, use scripts and create short performances for assessment.
- Students will explore a huge variety of drama techniques which they use throughout the subject.
- 8. Students will learn how they interpret signs and symbols on stage, through space, movement, lighting, sound, characterisation, and character interaction.
- 9. Students are introduced to technical terms used within the industry.

Half Term 6

Python Programming

Drama Techniques continued

- 1. Techniques covered:- Hot seating, Characterisation, still image, flashback, mark the moment, messenger, split- stage, narration, slow motion, choral speaking, performer as resource, physical theatre, sound scape and dramatic irony.
- 2. Understanding how to manipulate the language of theatre through:
 - Hot and cold spots on stage
 - Highlighting specific moments through lighting, sound, movement
 - Creating a lighting and sound cue sheet







French - Accès Studio & Studio 1

Half Term 1

Introduction to French / C'est Perso using Accès Studio/Studio 1:

Numbers (AS 6-7), age, days & months, birthday (AS 6-9), School bag items (AS 10-11) Introductions & how you are (AS 4-5); Describing yourself

Half Term 2

C'est Perso / Mes passetemps using Accès Studio / Studio 1:

- 1. Family members (AS 20-21), Adjectives & agreement (SI 12-13, 23), Hair & eye colour and describing others (SI 14-17), Pets (AS 18-19), Colours & agreement (AS 16-17)
- 2. Assessment 1

Half Term 3

Mon portable et mon ordi et mon college using Studio 1:

- 1. Computer and mobiles (SI 50-51),
- 2. School and school Subjects (SI 28-29)
- 3. Opinions on school and school subjects (SI 30-3I)
- 4. Daily routine (S1 92-93)

Half Term 4

Mon collège using Studio 1:

- SayTime & Describe timetable (32-33),
- 2. Writing exam preparation
- 3. Assessment 2
- 4. Cultural difference between the French & English system (SI 40/41)

Half Term 5

Sing Accès Studio / Studio 1:

- 1. Weather (AS 28-29),
- 2. Basic sports & opinions (AS 14-15)
- 3. Beginner hobbies & opinions (SI 8-9)

Half Term 6

Introduction to French / Ma zone using Accès Studio / Studio 1:

- 1. Sports (SI 52-53) activities including links to weather (SI 54-55).
- Hobbies you like doing (SI 56-57), discuss the speaking and writing exam

Geography

Half Term 1 - 2

Geography Skills:

- 1. Continents, oceans, mountains, landmarks, major countries
- Skills: locating major world physical geog features, OS maps - grid references /contours/relief/ scale.
- 3. This will run into Half Term 1.

Half Term 2 - 3

Natural Hazards including Geography skills will begin in Half Term 2 and contineu in Half Term 3:

- 1. Structure of earth, Plate boundaries, Plate movements and associated features, earthquakes, volcanoes
- Skills: latitude and longitude, interpreting photos, graphical skills. This will be included into Half Term 3.

Half Term 3

Natural Hazards including Geography skills will begin in Half Term 2 and continue in Half Term 3:

- 1. Structure of earth, Plate boundaries, Plate movements and associated features, earthquakes, volcanoes
- Skills: latitude and longitude, interpreting photos, graphical skills.

Half Term 4

Resource issues:

- Energy; renewable/non-renewable, fracking, climate change; Blood diamonds, sustainability; waste management
- 2. Skills: graphical skills

Half Term 5 - 6

Rivers:

- Processes, features, flooding and flood management
- Skills: annotating photographs, field sketching, choropleth maps of flooding, hydrographs)

History

Module 1

Ancient Civilisations

- 1. Students will investigate a range of ancient civilisations and will explore what is meant by the term 'civilisation'.
- 2. They will compare similarities and differences and will also be introduced to key skills, e.g. chronology, how historians use sources. This will extend into Term 2.

Module 2

What impact did ancient civilisations have on the world?

- 1. Students will invetigate a range of ancient civilisations and will explore what is meant by the term 'civilisation'.
- 2. They will compare similarities and differences and will also be introduced to key skills, e.g. chronology, how historians use sources.
- 3. Project on Ancient Civilisations.

Module 3

Why is the Mughal Empire significant?

- I. Students will investigate when the Mughal Empire existed, key events in its rise and why it ended.
- 2. This will support their chronological understanding and will also challenge their ability to explain cause and consequences.
- 3. Research Project Comparing cities around the world.

Module 4

Significance - how do we use criteria to make judgements on historial significance?

- 1. Students will consider what is meant by 'historical significance'.
- 2. They will develop criteria to make a judgement on sifnigicancre and then will research and produce a project on a historically significant person or even of their choice.
- 3. Project select a topic of their choice and explain why it is historically significant.



Music

Half Term 1

Blues music

Students begin secondary music by learning about 'the Blues'.

We learn about chord sequences (12 Bar Blues), students learn to play a bluse bass line and melody.

We look at improvisation on the Blues Scale.

Students learn the historical and cultural significance of the blues, the heavy African influence and an introduction to the politics at the time of the origins of Blues Music.

Key Skills:

Guitar performance, reading tab and musical notation and performing in an ensemble.

Assessment

- Individual and ensemble peformance
- Blues background quiz
- Improvisation

Half Term 2

Keyboard skills

Students are introduced to keyboard instruments by learning a range of pieces of varying difficulty on the electronic keyboards.

The music students learn ranges from one handed extracts with a limited range to longer extracts using two hands with more rhythmic / fingering complexity.

Students learn the origins of the keyboard, how it developed over time into many different instruments and the cultural significance of the instruments.

Key skills:

Keyboard peformance (both solo and pairs), playing with correct fingering, playing in time and eading musical notation.

Assessment

- A range of short performances
- Keyboard
- Instrument quiz

Half Term 3

African drumming

Students ar taught the history and cultural significance of African drumming (linking to the Blues Music taught).

We learn to perform on teh Djembe using pieces based on authentic African rhythms and performance practice.

Students lear to read drum notation and peform with correct technique (bass, tone, slap and flam) as a class and in small ensembles.

Students are also given the opportunity to add rhythmmic improvisation to their work.

Key skills:

Djembe performance, rhythmic accuracy, ensemble performance, following direction during performance and reading rhythmic notation

Assessment

- Individual & ensemble peformance
- African drumming
- Background quiz
- Rhythmic improvisation

Half Term 4

500 miles

Students learn to perform an adapted version of the song '500 miles' by the Proclaimers.

Students have the option of singing, peforming on guitar, peforming on keyboards, or their own instrument.

They learn the importance of each part in the ensemble.

Students practice individually on their chosen part and then work together to perform the song in a small ensemble. Key skills:

Vocal/instrument peformance, ability to follow a pop song, structure and reading tab notation.

Assessment:

 Accurate performance of individual part and in an ensemble.

Half Term 5

Music theory during Ramadan.

We will use the term during Ramadan to recap topics including, The Blues and African Drumming.

Students will also revise music notation. Following this students will introduce ledger lines, bass clef and and Grand Staff.

Key skills:

Knowledge on the history and cultural significance of various musical genres, reading musical notation.

Assessment:

- Revision
- Quiz
- Musical notation

Half Term 6

Guitar skills

Students are given a recap on guitar technique from earlier in the year. Students then move on to learning pieces of varying difficulty using both tabs and notation.

They learn ranges from short extracts with a limited range to longer extracts using more strings and complex rhythmic / fingering complexity. They learn the originas of the guitar family, how it developed over time into many different instruments and the cultural significance of the instruments.

Key skills:

Keyboard peformance, (solo and in pairs), playing the correct fingering and in time, and reading musical and tab notation.

Assessment:

- A range of short performances
- Guitar history
- Quiz

Qatar History - Ministry Curriculum

Half Term 1

Qatar National vision – what is means to be the future of Qatar.

- 1. Ideal world
- 2. Meaning of the National Anthem Symbolism of the Qatar Flag

Half Term 2

Ancient History

- I. What is civilisation?
- Looking at ancient civilisations and their connection to the Arabian Gulf including – Stone ages, Bronze ages, Kassite's, Greek, Roman, Hellenistic and Sasanian.
- 3. Evidence from the civilisation (archaeological sites)
- 4. Trade routes and key cities

Half Term 3

Ancient civilisations in the Arabian Gulf

- 1. Delmon civilisation, Majan civilisation and Majan civilisation
- 2. Cultural importance

What did Arabia look like before the Prophet?

Half Term 4

Arabian Gulf region in the Islamic Age

- Spread of Islam in the Arabian Gulf
- 2. The role of Muhammad pbuh
- 3. Arab-Islamic culture
- 4. Factors affecting the spread of Islam

The role of Qatar in preserving Arab-Islamic culture

Half Term 5

The concept of culture, its resources and the factors affecting Arab-Islamic culture formation

- I. Importance of culture in the revival of a nation
- 2. How does a nation acquire culture?
- 3. The factors affecting the development of Arab-Islamic culture (Religion, language, customs and traditions)

Half Term 6

Role of Qatar in Maintaining the Arab Islamic Culture

- 1. Purpose of the ministries
- 2. Different ministry's aims and achievements
- 3. Events in Qatar that promote Arab-Islamic culture

Spanish - ¡Viva! Libro 1 (all groups)

Half Term 1

Module 1: Mi Vida

- 1. Phonics Alphabet (p.15) &
- 2. Introducing yourself (pp. 8-9);
- 3. Talking about age;
- 4. Using the verb tener (to have) (pp.12-13);
- 5. Saying when your birthday is; Using numbers and the alphabet (pp.14-15)
- Talking about pets; Making adjectives agree with nouns (pp.16-17)

Half Term 2

Module 1

- Talking about your personality;
 Using adjectives that end in -o/-a (pp. 10-11);
- 2. Talking about age, brothers and sisters; Using the verb tener (to have) (pp.12-13);
- 3. Assessment preparation
- 4. Assessment
- 5. Assessment correction

Half Term 3

Module 2: Mi tiempo libre

- I. Phonics.
- Saying what you like to do; giving opinions using me gusta + infinitive (pp.30-31); Saying what you do in your free time; Using –ar verbs in the present tense (pp.32-33); Talking about the weather; Using cuando (when) (pp. 34-35);
- 3. Using Saying what sports you do; Using hacer (to do) and jugar (to play) (pp.36-37)

Half Term 4

Module 3: Mi insti

- 1. Phonics
- 2. Saying what subjects you study;
 Using –ar verbs to say what 'we'
 do (pp. 54-55);Giving opinions
 about school subjects; Using me
 gusta(m) + el/la/los/las (pp. 56-57);
 Describing your school; Using the
 correct words for 'a', 'some', and
 'the' (pp.58-59); EXTRA Talking
 about break time; Using –er
 and –ir verbs (pp. 60-61); EXTRA
 Understanding details about
 schools; Using prediction as a
 listening strategy (pp. 62-63)

Half Term 5

The concept of culture, its resources Module 4: Mi Familia y mis amigos

- 1. Phonics.
- 2. Describing your family; Using possessive adjectives (pp.76-77); Describing your hair and eyes colour; Using the verbs ser and tener (pp. 78-79); Saying what other people look like; Using verbs in the third person (pp. 80-81); Describing where you live; Using the verb estar (pp. 82-83); EXTRA Reading about the carnival in Cádiz; Looking up new words in a dictionary (pp.84-85)

Half Term 6

Modules 1,2 & 3 Revision

- . Assessment preparation
- 2. Speaking Assessment
- 3. Assessment Feedback & Preparation for Y8

STEM

Half Term 1 & 2

Steady Hand Game (Electronics)

- 1. Students design a prototype electronic system that could be embedded in to a young child's activity toy that uses a number of inputs and outputs.
- 2. Th toy will need to match the age of the child and take into account the environment in which it is expected to function.
- 3. The focus is to adapt a design problem to a particular use and create a specification based on the design brief that results in an appealing, functional and innovative product.
- 4. Students must also present their ideas and refine their design ideas based on feedback.

Half Term 3 & 4

Structures and Mechanisms

- 1. Students will design and build a series of structural items including; bridges, mechanical hands and hydraulic systems.
- 2. Students will work individually and in teams by following an engineering design process.
- 3. These hands-on engineering projects mimic that of engineering techniques.
- 4. They wil either use simple hydraulic systems made from plastic syringes and tubing or be made with simpled mechanical tiggers with hinges.
- 5. Once complete, students can test the ability of their hand, bridge or crane.

Half Term 5 & 6

Self-propelling Vehicles

- 1. Automobile manufacturers across the world are working to design and build cars that are energy-efficient and emit less pollution into the air, while still allowing the driver to go long distances.
- 2. Students will be challenged to create a car out of recycled materials that can move on its own without a battery or
- 3. From balloons, rubber bands, gravity or with a push students will engage in designing, developing and experimentation of their self-propelled vehicles.



Arabic - Ministry Curriculum

Half Term 1	Half Term 2	Half Term 3
تعريف بالطائب والقواتين والأنظماء وقرأ الطائب نص الهوابة هياه متجدد ويشرهه ويشير مقرباته من 17 يميز بين القبل الثارم والقبل المتحدي من 24 مع إعطاء أمثة لكل منهما. وتعرف أضية ممارسة الرياضة من 27 يتعرف أضية ممارسة الرياضة من 27 يتعرف إلى قبل الأمر من 40 القائدة الإمانية الهياة المتوسطة من 44 يستمع إلى نمن جاير حارات الكرام ويجيب عن أسطته من 47	يقر الطلب نصر من العنة ويتعرف علوداته وللعماليس النص النصل والعماليس النصل المعارخ من 83 النجور من 86 النجور على النجور على 87 النجود المنظرفة من 87 النجود المنظرفة من 87 النجود النجود المنازة المنظرفة من 87 النجود النجود المنازة المنظرفة من 87 النجود النجود المنازة النظرة من 87 النجود على النجود من 85 النجود النجو	يتعرف كان والخواتها ويطبقهما في أمثلة من إنشاته من 102 من 102 بثعرف هصالحس كتابة نص المنتكرات البومية حس يقرأ نص فصياحه ويلسر يقرأ نص فصياحه ويلسر بقراناته ويستنج أهم الإفتار الرئيسة الواردة البه عن 111 من والحواتها ويطبقهما في أسالة من بشائله من 118 من المناته المناتبة المتناوين عن 122 بعارز القاعدة الإمانتية المير ويجبب عن أسائلة من بستنج الى نص حكمة أمير ويجبب عن أسائلة من 128
المال	Half Term 5 يطط الطائب أينت من نص مساء الخير يا وطني من 37 يحد أدم الأفكار الرئيسة والكراحية تلتمن ويقس معلى المؤردات والتراكيب يتعرف الدمل المصارع الديني للمجهول من 45 ينتم في محد الثاني فيصل بن قاسم آل تابي من 50 يقر أ الطائب نمس قصنة الجزيرة المجهولة من 58 يتعرف اسم الطول من 70 يتعرف طريقة للدية حرف الهاء بخط الرقعة من 73	المال ويتنبه المعتبرات ويحدد الأفتار الترجية والمعتبرات ويحدد الأفتار الترجية والرئيسة فيه ويضد متردته من 77 من الإساقة من 91 من 91 من 91 من القامدة الإمانية لمنف النون للإساقة يه يعمد الطلب إحال مراحية المصالص المنطقة يه وهذ أيلت من نص النطلة الصديقة من 97 ويحدد الأفتار الرئيسة والترجية ويضر ماردته يتعرف على الحل من 108 بينر الهجزاة المحدودة من 110 يتميز الهجزاة المحدودة من 110 يتميز الهجزاة المحدودة من 110 يتامين المحدودة من 110 يتامين المحدد المحدودة من 110 يتامين المحدودة من 110 يتامين المحدودة من 110 يتامين الأستانة المحدودة المحدودة من 110 يتامين الأستانة المحدودة المحدود

Islamic Studies - Ministry Curriculum

Half Term 1	Half Term 2	Half Term 3
فتعریف بخطاف و فقو فین و وافظمة	يبين فضل الدعاء وأدايه من 72	نبى اڭ شعرب مال 116
يثلو أيات من سورة الأهزاب من 14	پین کسی ۱۳۵۰ و دیاب کس کے ر	عبي سد سعوب سن ١١٥
يتعرف لمكام النون السائلة والتنوين ص	يتلو أبلت من سورة الأحزاب من 82	يتعرف على لحكام التيمم ص 122
18	يتعرف أحكام التون الساكنة والتتوين ص	
	86	يقدي بالصحابي علي بن أبي طالب رضي
يطظ أيات من سورة الإنسان ص 23	يحفظ أيات من سورة المرسلات عس 90	الله عنه من خلال سيرته الشريفة (حياته
يعدد دلائل قدرة الله تعالى من 27	يوضح وصايا للمان لاينه من خلال سورة	جهاده ــ إسلامه ــ وفقه) ص 130
يجثيد في حفظ الحديث الثريف، ويعرف	المَان ص 95	يوضح أثر الحدروكظم الغيظ من 138
بجنهد في خفط الخدوث فصريف، ويعرف بالراء ي ويضر معانى المفردات والثراكيب		پوسنج در حمم زعمم العوم ما
من 36	يحفظ الحديث الشريف ويقسر معانيه ومقرادته ويعرف بالراوي (نسبه - علمه -	يتلو أبات من مورة فاطر ص 14 (كتاب
	(بقران (برک پر کار کی اور 106	الفصل الثاني)
الإيمان باليوم الأخر ص 46		
يوضح أحكام اللجاسات من 54		
بذكر أحداث بوم بد ، يوم الفرقان مي 62		
02 04 0434 1 24 1 24 344		
Half Term 4	Half Term 5	Half Term 6
يطظ أيات من سورة النباً حن 21	يوضح مفهود الاحسان ص 78	يقتدى بالأنبياء من خلال " نبى الله أيوب
	يئلو سورة فاطر مس 90	عليه السلام " س 124
يتعرف تفسير سورة الملك من 25		
	يعقظ سورة الناز عات من 99	يتعرف أحكام صلاة الجماعة ص 132
يطظ العديث الشريف، ويعرف بالراوي	يضر أهوال يوم القياسة من خلال سورة	يقكى بالصحابية نسية بنث كعب
ويضر معانيه ومفرداته من 34	الحاقة ص 103	يفتي بالصحابية سبية بنت خعب الأتصارية رضي الله عنها من خلال
يتعرف مفهوم الإيمان بالقدر عس 48		سرتها الشريفة (حياتها - جهادها -
پنغرف عقوم اوپدن بنظر من ۱۹۵	بحثيد في حفظ الحنيث الثريف، ويع ف	إسلامها _وفاتها) من 140
يتعرف مفهوم سجرد السهر عس 58	پچهه في خطع تحقيق اندريت، ويغرف بالراوي ويفسر معلى المفردات والتراكيب	
3 3. (3 3 3	س 114	أصية المحافظة على البيئة من 150
يثعرف يوم أحد من 66		اهبيه المحافظة على البيته من 150

Subject information Year 8



English

Half Term 1

Private Peaceful

- 1. Charlie and Tommo's letter home
- 2. Comprehension based on Private Peaceful

(Historical research, character study, PEE practice, silent private personal class reading course, reading diaries, film and novel comparisons, language skills practice, quote quest, chronology, writing in role, diaries, letters, newspaper responses, advertising propaganda posters, music, contextual research).

Half Term 2

Private Peaceful

- 1. Charlie and Tommo's letter home
- 2. Comprehension based on Private Peaceful

(Historical research, character study, PEE practice, silent private personal class reading course, reading diaries, film and novel comparisons, language skills practice, quote quest, chronology, writing in role, diaries, letters, newspaper responses, advertising propaganda posters, music, contextual research).

Half Term 3

Romeo and Juliet

- 1. Comprehension
- 2. Writing (imaginative written response-writing in role

(Contextual research, language analysis, PEE paragraphs, story boards, soliloquy, writing in role, diaries, letters, newspapers, hot seating, cover design, costume design, labelling, comprehension questions, character study, scene analysis).

Half Term 4

Romeo and Juliet

- 1. Comprehension
- 2. Writing (imaginative written response-writing in role

(Contextual research, language analysis, PEE paragraphs, story boards, soliloquy, writing in role, diaries, letters, newspapers, hot seating, cover design, costume design, labelling, comprehension questions, character study, scene analysis).

Half Term 5

Poetry from different cultures

(Analysis, annotation, research, comprehension/worksheet/imagery drawing, PEE paragraphs, STRIVE, presentations, poetry into prose)
Present from my aunt in Pakistan.
Unseen poetry, rewriting poetry into prose, illustrating poetry, culture research, personal writing, annotations, ven diagrams.

Half Term 6

Poetry from different cultures

(Analysis, annotation, research, comprehension/worksheet/imagery drawing, PEE paragraphs, STRIVE, presentations, poetry into prose) Present from my aunt in Pakistan. Unseen poetry, rewriting poetry into prose, illustrating poetry, culture research, personal writing, annotations, ven diagrams.

Mathematics

Half Term 1	Half Term 2	Half Term 3
1. Unit 1 - Number	1. Unit 3 - Shape	Unit 5 - Algebra
2. Unit 2 - Algebra	2. Unit 4 - Algebra	Unit 6 - Number
Half Term 4	Half Term 5	Half Term 6
1. Unit 7 - Data	1. Unit 9 - Shape	1. Unit 11 - Algebra
2. Unit 8 - Number	2. Unit 10 - Data	

Science

Half Term 1	Half Term 2	Half Term 3
1. Food and Nutrition	1. Plants and their reproduction	1. Light
2. Combustion	2. The periodic table	2. Breathing and respiration
3. Fluids		
Half Term 4	Half Term 5	Half Term 6
1. Metals and uses	1. Energy transfers	1. Rocks
	2. Unicellular organisms	2. Earth and Space

Computer Science

Half Term 1	Half Term 2	Half Term 3
 Programming What is Programming? Block programming compared to High Level Programming Data Types Operators Constants and Variables Inputs Condition Statements - If and else statements 	Programming 1. Strings 2. Arrays 3. Loops 4. Design System 5. Create a System 6. Evaluate System	Computational Thinking, Encryption & Algorithms 1. Intro to Computational Thinking 2. Encryption 3. Cipher Wheel 4. Morse Code 5. Number & Mobile Phone Cipher 6. Pigpen Cipher 7. Vigenere Cipher 8. Rail Fence Cipher 9. Flow chart Algorithms
Half Term 4 Databases – Superhero Databases 1. Introduction to Databases 2. Primary keys & DBMS 3. Intro to SQL 4. Create a Database 5. Evaluate Database	Half Term 5 Spreadsheets 1. Rows and columns 2. Tables 3. Formatting 4. Formulae 5. Graphs	Half Term 6 Representation of Data 1. Binary to Denary 2. Adding Binary Numbers 3. Denary to Binary 4. Hexadecimal numbers 5. Logic Gates

Art & Design

Half Term 1 & 2

Topic: Creative Right Brain Drawing

Beginner foundation inspired by Betty Edwards:

Students will be introduced to the basic principles of right-brain drawing skills and the ability to recognise and draw negative spaces or space.

Key skills:

- 1. Displays care for work done to the best of personal ability.
- 2. The application and understanding of contour drawing or edges.
- 3. The ability to recognise and draw negative spaces or space.
- 4. Knowledge and skills to apply value or light and dark shading.
- 5. Consider personal performance and identify strengths and weaknesses.

Half Term 3 & 4

Topic: Tessellation

Tessellation art is created through the process of covering a surface with a number of geometric shapes that fit together almost like a jiq-saw puzzle, never overlapping and leaving no spaces between.

Also known as tiling, this process results in a mosaic pattern that can be used in a highly creative manner, despite its largely confining mathematical structure.

Key skills:

- 1. Analysis of Art relevant to the unit studied.
- 2. Communicate knowledge and understanding of the visual arts including specialised visual arts language, concepts and processes.
- 3. Varies quality of line.
- 4. Working tonally in light and shade.
- 5. Selecting and rejecting information according to goal.
- 6. Reflect on the success of methods, procedures and techniques.

Half Term 5 & 6

Topic : Clay sea-life - Texture Vessels

The clay project starts with students looking at an artist's ceramic work (Heather Knight) and considering the differences between cutting into clay and adding to it.

Students then complete an artist research page about Heather Knight and this informs their clay vessel designs later on. From here students are introduced to the concept of underwater textures incised and applied to clay. They will used this concept to make at least one vessel.

Key skills:

- 1. Uses sketchbook to develop ideas and concepts.
- 2. Clay processes, joining, slip and score technique, incised and applied.
- 3. Making thinking visible, e.g. through drawing.
- 4. Reflect on the success of methods, procedures and techniques.
- 5. Collaborative skills: Assisting with the care and maintenance of tools and equipment helping clean up at the end of lessons

Design Technology

Term 1 & 2

Clock Project (Design History

- 1. The clock project combines different coloured pieces of acrylic to create an innovative product, which can be indivually designed around a theme and manufactured by students.
- 2. In this project pupils will work out their ideas with some precision, taking into account how products will be used, who will use them, how much they cost and their appearance.
- 3. They will develop their understanding of designing and making and expand their practical skill.
- 4. The will use Computer Aided Design and Manufacture, as an integral part of designing and making process.

Term 3 & 4

Board Game (Paper and Boards / Packaging)

- 1. Students will design and manufacture a prototye interactive board game.
- 2. The board has to be able to sense and respond to the player's pieces and then create random effects such as lighting and sound.
- 3. The board may also include an embedded dice using an appropriate display system.
- 4. Students will develop design strategies to develop ideas that meet a design brief, use CAD to develop as basic design and develop an appropriate programme.
- 5. The will need to be aware of costs and processes in manufacture, present their ideas and evaluate their proposed solution.

Term 5 & 6

Puzzle Project

- 1. Students will be required to design and make a puzzle for children aged between 5 to 10 years old.
- 2. It is the students decision on the type of game that they make (pin ball, maze, board game, etc) and the difficulty level.
- 3. The project allows pupils to understand basic principles of product analysis, design, development, material properties, processes, evaulation of a product and testing.



Drama

Half Term 1

Melodrama

What is melodrama?

- Research period/style/genre
- Students will explore physicality in role
- Students will develop structured improvisations, relating to style and characters in melodrama
- 3. Students will perform and direct small extracts of existing text
- 4. Students will move further in their understanding of the relationship between actor and audience in theatre, with reference to Victorian conventions
- 5. An introduction to Victorian theatre
- 6. An introduction to Melodrama as a genre and a style of performance.
- 7. To explore the notion of stock characters

Half Term 2

Tension

To explore how to create tension on stage in : relationships, Surprise, Mystery

- To create scenes in which status is explored and manipulated to create tension
- To apply learning to an extract of Text
- 3. Explore various scripts from Shakespeare to Modern Day.
- Look at the news articles to recreate dramatic tense events.
- 5 Outcomes
 - of scenes linked through story, which will explore different techniques of creating tension.
 - Students will then apply this learning in realising a piece of text.
- 6. Focus is on tension in duologue, and will explore links between Shakespeare and soap opera

Half Term 3

Introduction to Elizabethan Theatre (looking at Hamlet, Macbeth and Romeo and Juliet)

- 1. To learn and use basic types of stage fighting
- 2. To begin to consider how conflict and resolution are a fundamental part of building a role-play.
- 3. To be introduced to the thrust/ apron stage
- 4. To consider the use of space when performing understanding the use of blocking, sightlines and justification
- 5. To use sound and movement to develop the atmosphere and characters in a scene
- To develop understanding of the different ways in which text can be performed
- To work in a group developing a prepared improvisation based on discord
- 8. To understand the term blocking and begin to consider proxemics.

Half Term 4

Physical Theatre/Surrealism

- 1. To introduce physical theatre as a style of performance
- To introduce the key rules and safety issues involved in physical theatre
- 3. Students will learn Physical characteristics
- 4. Theatre de Complicite levels of tension.
- 5. To develop group skills through trust games and choral work
- 6. To explore movement in unison and canon through choral work
- 7. Reimagining fairy tales through movement
- Recapping on Year 7 mask work but adding more technique and skill.

Half Term 5

Aladdin Live Theatre SUMMER project

- . To watch live theatre production (online) of Aladdin.
- 2. To analyse and critic the performance and design elements.
- 3. To perform elements of production.
- 4. To explore characterisations.
- 5. To make set models from performance.
- 6. To design costumes and label them.

Half Term 6

Continuation of Aladdin project. Choosing to be either performer or designer to produce final work for assessment.

French - Accès Studio & Studio 1

Half Term 1

Studio 2 vert - Module 1 'T'es branché(e)':

- 1. Tv programs, film types, book genres & opinions (p8-13), internet uses (p14-15), Hobbies linked to weather and verb ALLER (p16-17) PLUS –er verbs, avoir, être & faire
- 2. GRAMMAR: activities last night, -er verbs in perfect tense (p16-17)

Half Term 2

Studio 2 vert - Module 2 'Paris touristique/je t'adore':

- 1. Activities you can do & like doing (on peut/j'aime + inf p28-31) & why, formulating questions (p32-33), holiday activities in perfect tense using -er verbs (p34-37), preparation for the photocard speaking test
- 2. GRAMMAR: -ir/-re, irregular & être perfect verbs

Half Term 3

Studio 2 vert - Module 3 'Mon identité':

- 1. Personality adjectives & agreements (p48-49), activities within relationships / friendships (p50-51), music types & opinions (p52-53), clothes you wear/are going to wear & colours and agreement (p54-55), past tense activities (p56-57), preparation for the writing assessment
- 2. GRAMMAR: reflexive verbs (p50) and all 3 tenses (p56-57)

Half Term 4

Studio 2 vert - Module 3 'Mon identité':

- 1. Personality adjectives & agreements (p48-49), activities within relationships / friendships (p50-51), music types & opinions (p52-53), clothes you wear/are going to wear & colours and agreement (p54-55), past tense activities (p56-57), preparation for the writing assessment
- 2. GRAMMAR: reflexive verbs (p50) and all 3 tenses (p56-57)

Half Term 5

Studio 2 vert - Module 4 'Chez moi, chez toi'.

- 1. Where you live, rooms of the house, prepositions, breakfast, lunch & dinner, quantities of food, opinions, events including future tense (je vais + inf)
- 2. Extension: comparatives (p69), events in all 3 tenses (p76-77)

Half Term 6

Studio 2 vert - Module 4 'Chez moi, chez toi'.

- 1. Where you live, rooms of the house, prepositions, breakfast, lunch & dinner, quantities of food, opinions, events including future tense (je vais + inf)
- 2. Extension: comparatives (p69), events in all 3 tenses (p76-77)

Geography

T1-2

Weather and climate:

- 1. Types of rainfall, world climates, jet streams, global warming, extreme weather eg hurricanes.
- 2. Fieldwork: micro climate study (Skills: climate graphs, interpreting satellite images).

T 2 - 4

International Development:

1. Indicators of development, countries at differing stages of development (skills: mathematical skills – mean, range, median, mode, calculating percentages).

T / - 5

Coast Fieldwork (possibly)

1. Opportunity to collect primary data and write up a report based on the evidence.

T 5 - 6

Coasts:

1. Coastal processes, landforms and defences (Skills: annotating photos, OS map skills, field sketches)

History

Term 1

British empire and the transatlantic slave trade.

- The development of the British Empire - Who built the Empire?
- 2. Trade in the empire
- 3. Britain's Transatlantic slave trade Its effects and its eventual abolition
- 4. India impact on society
- 5. Eventual collapse of the Empire.

Term 2

Civil Rights / Suffragettes

- 1. Women before 1900
- 2. Suffrogettes vs Suffragists
- 3. Impact of the suffrogette movement
- 4. Brown vs Topeka
- 5. Emmett Till
- 6. Rosa Parks
- 7. Non-violent protest
- 8. Violent protest

Term 3

The Great War

- 1. Short and long term causes of the Great War.
- 2. Why men chose to fight.
- 3. Propaganda
- 4. Soldiers
- 5. Trenches
- 6. Weapons
- 7. Civilians

The Great War

- 1. Weapons of war
- 2. Harry Farr & Deserters
- 3. Soldiers of the Empire
- 4. How did the war effect ordinary citizens
- 5. Poppy Day
- 6. Treaties
- 7. Post war impact
- 8. Cost of War
- 9. Independence for Ireland



Music

Half Term la

Topic: Composer/Titanic Keyboard Performance

Brief Overview:

- 1. Students learn to perform the main theme song from the "Titanic" on the keyboards. Initially they learn the melodic line and move on to add in the chordal accompaniment using the auto harmonize feature on the keyboards.
- 2. Students also learn about 5 historically noted composers by reading and listening

Key Skills:

- Solo Keyboard Performance
- Use of Music Technology
- Historical and Cultural knowledge

Assessment

- Keyboard Performance
- Composers Quiz

Half Term 1b

Topic: We Will Rock You

Brief Overview:

- Students learn to perform in groups an adapted version of the famous song by the band Queen.
- Students have a choice of instrumental or vocal parts.
- 3. Students learn how to include their own musical ideas within the song, extend and develop the original material.

Key skills:

- Ensemble Performance
- Instrumental/Vocal Performance
- Composition and Improvisation in a Rock Music style

Assessment

- Ensemble Performance
- Composition/Improvisation

Half Term 2a

Topic: Gamelan Brief Overview:

- Students are taught the history and cultural significance of Indonesian Gamelan Music.
- 2. We learn to perform on tuned percussion/keyboards using pieces based on authentic Gamelan Melodies and textures.
- Students learn to read and compose using numeric notation similar to that used in Indonesia as a class an in small ensembles.
- Students are also given the opportunity to add additional sections to their work.

Key skills:

- Instrumental Performance
- Ensemble Performance
- Composing in the style of Gamelan Music
- Historical and Cultural Knowledge

Assessment

- Instrumental Ensemble Performance
- Gamelan Quiz

Half Term 2b

Topic: Composing with Modes

Brief Overview:

- Students learn the origins and significance of the Modal system.
 Students listen to examples of modal music from various cultures and times.
- 2. Students use the Aeolian and Dorian modes on the keyboard to compose and improvise extended composition using binary, ternary and rondo forms.

Key skills:

- Composing using modal tonality
- Keyboard Performance
- Composing extended pieces
- Knowledge of music structures.

Assessment

- Modes Ouiz
- Composition
- Keyboard Performance

Half Term 3a

Topic: Music theory during Ramadan.

- We will use the term during Ramadan to recap topics including Gamelan and Modes.
- 2. Students will also revise music notation.
- 3. Following this we will introduce more detail on rhythmic notation (dotted notes and ties) as well as using basic time signatures.

Key skills:

- Knowledge on the History and Cultural Significance of various musical genres.
- Reading Musical Notation including pitch and rhythm

Assessment:

- Revision Quizzes
- Musical Notation and Rhythm Test

Half Term 3b

Topic: Waka Waka Brief Overview:

- 1. Students learn to perform an adapted version of the song "Waka Waka" by J.Hill.
- 2. Students have the option of singing/performing on guitar/ performing on keyboard/their own instrument. They learn the importance of each part in the ensemble.
- 3. Students practice individually on their chosen part and then work together to perform the song in a small ensemble.

Key skills:

- Vocal/Instrumental Performance
- Ability to follow a pop song structure
- Reading Tab Notation
- Reading Musical Notation
- Performing in an Ensemble

Assessment:

- Accurate performance of individual part
- Accurate performance in an ensemble

Qatar History - Ministry Curriculum

Half Term 1

Qatar National vision – what is means to be the future of Qatar.

- 1. Ideal world
- 2. Meaning of the National Anthem
- 3. Symbolism of the Qatar Flag

Half Term 2

Colonial motivates in the Arabian region

- 1. The importance of the location of Arabian gulf region
- 2. The importance of Qatar overseas Empires and their motives
- 3. What did the Middle East like under the age of Empires?
- 4. Physical characteristics of the Middle East, Indian subcontinent and roles of trading posts.
- 5. Motives for overseas Empires in the Arabian Gulf region

Half Term 3

Colonial motives

- 1. The sequence of events for each of the main colonial powers
- 2. Dutch, French, British and ottoman dominance.
- 3. Investigate their possessions, importance and trade
- Understand how and why the Empires fought each other for advantage and control

Half Term 4

Qatar under the Ottoman rule

- 1. Ottoman-Qatari Relationship
- 2. Reason for the Battle
- 3. Rulers at that time

Half Term 5

Qatar and Human rights

- Qatar's participation in social improvements and relations around improving the rights of people, international relationsImportance of agencies like the Red Crescent and Qatar foundation
- 2. Qatar state and its impact around the world.

Half Term 6

History Project



Spanish - ¡Viva! Libro 1 (all groups)

Half Term 1

Module 1: Mis vacaciones

- 1. Talking about a past holiday;
- 2. Using the preterite of ir (pp. 8-9);
- 3. Saying what you did on holiday;
- 4. Using the preterite of regular -ar verbs (pp. 10-11);
- 5. Describing the last day on holiday;
- 6. Using the preterite of -er and -ir verbs (pp.12-13);
- Saying what your last holiday was like; Using the preterite of ser (pp.14-15);
- 8. Giving a presentation about your holiday;
- Making your sentences interesting (pp. 16-17); EXT:
- 10. Using the present and the preterite together;
- 11. Describing an amazing holiday (pp. 18-19)

Half Term 2

Module 2: Todo sobre mi vida

- 1. Saying what you use your phone for;
- 2. Revising the present tense (pp. 30-31);
- 3. Saying what type of music you like;
- 4. Giving range of opinions (pp.32-33);
- 5. Talking about TV; using the comparatives (pp. 34-35);
- 6. Saying what you did yesterday;
- 7. Using the present and the preterite (pp. 36-37);
- 8. Understanding a TV guide;
- 9. Tackling an authentic text (pp. 38-39);
- 10. EXT: Learning about young people's lives;
- 11. Using two tenses in the he/she form (pp. 40-41)

Half Term 3

Module 3: ¡A comer!

- 1. Saying what food you like;
- 2. Using wider range of opinions (pp. 52-53);
- 3. Describing mealtimes; Using negatives (pp. 54-55);
- 4. Ordering a meal;
- 5. Using Usted / Ustedes (pp. 56-57);
- 6. Discussing what you buy for a party:
- 7. Using the near future (pp. 58-59);
- 8. Giving an account of a party;
- 9. Using three tenses together (pp. 60-61);
- 10. Using coping strategies when speaking;
- 1. Responding to what people say (pp. 62-63)
- 12. EXT: Learning about food in other countries;
- 13. Using direct objects pronouns (pp. 64-65)

Half Term 4

Module 4: ¡A comer!

- Saying what food you like; Using wider range of opinions (pp. 52-53):
- 2. Describing mealtimes;
- 3. Using negatives (pp. 54-55);
- 4. Ordering a meal; Using Usted / Ustedes (pp. 56-57);
- Discussing what you buy for a party;
- 6. Using the near future (pp. 58-59);
- 7. Giving an account of a party;
- 8. Using three tenses together (pp. 60-61);
- Using coping strategies when speaking;
- 10. Responding to what people say (pp. 62-63) EXT:
- 11. Learning about food in other countries;
- 12. Using direct objects pronouns (pp. 64-65)

Half Term 5

Module 5: ¿Qué hacemos?

- 1. Arranging to go out;
- 2. Using me gustaría + infinitive (pp. 76-77);
- 3. Making excuses; Using querer and poder (pp. 78-79);
- 4. Discussing getting ready to go out;
- 5. Using reflexive verbs (pp. 80-81);
- 6. Talking about clothes;
- 7. Saying 'this'/'these' (pp. 82-83);
- 8. Talking about sporting events;
- 9. Using three sentences (pp. 84-85);
- 10. Describing a fancy dress outfit;
- 11. Using a dictionary (pp. 86-87);
- 12. EXT: Writing about a problem;
- 13. Using structures with two verbs (pp. 88-89)

Half Term 6

Modules 6: Operación verano

- Describing a holiday home;
- 2. Discovering more about the comparative (pp. 100-101);
- 3. Describing holiday activities;
- 4. Using the superlative (pp.102-103);
- 5. Asking for directions ;
- 6. Using the imperative (pp. 104-105);
- 7. Talking about summer camps;
- 8. Learning more about using three tenses (pp. 106-107);
- 9. Describing a world trip; Tackling challenging listening (pp. 108-109);
- 10. EXT : Discussing holiday destinations;
- 11. Using mejor and peor (pp. 110-111)

STEM

Half Term 1

Lanterns

- Students will design and manufacture a small batch of identical lanterns based around a theme.
- 2. Students work in groups to design and manufacture lanterns to help them understand manufacturing processes including batch and scales of production.

Half Term 2

Environmental Design

- During this unit students will develop an awareness and understanding about how design can solve real problems in parts of the world where natural disasters occur.
- 2. Students consider images of flooding and drought and the impact this can have.
- 3. They are introduced to Practical Action and the work they do in developing countries including Bangladesh where floating gardens help crops survive floods.
- 4. Students then design and build a model raft of a floating garden and test it using weights.

Half Term 3

Pewter Casting

- In this project students will design and make a pewter cast piece of jewellery to a given theme. In this unit students will research and develop a brief, develop a specification and from this generate ideas for designs.
- 2. Using CAD software students model and test their designs, and produce a mould before casting and finishing their designed product.

Half Term 4

Micro:Bit and Arduino Programming

- Arduino Education and Micro:Bit programs allow students to progress through programming, increasing in complexity to challenge them as they develop their skills.
- 2. Students will use a range of electronics such as programmable boards, sensors, mechanical parts and simple open-source software.
- 3. The focus for students is for them to adapt a design problem to a particular use and create a specification based on the design brief that results in an appealing, functional and innovative product using Micro:Bit or Arduino.

Half Term 5

Passive Speakers

- 4. Students develop an understanding for a passive speaker and explore how different designs can improve the sound quality of the product.
- 5. Students will investigate a range of options before producing a specification, making examples and considering finishing techniques.

Half Term 6

CAD / CAM (3D Printing - OnShape and Cura)

- Developing skills in CAD/CAM to help communication and modelling.
- Students explore modelling and advanced modelling using CAD/CAM and 3D printing before producing an electronic portfolio and using CAD software to produce a model of their choice.

Arabic - Ministry Curriculum

Half Term 1	Half Term 2	Half Term 3
تعريف بالطلاب والقوانين والأنظمة	يتعرف الديني والمعرب من الأسماء ص 94	يقرأ الطالب نص شرات الرياضة ويشرحه ويضر مفرداته
يقرأ الطالب نص من رواد التعليم في قطر ويشرحه ويضير		من 149
مغرداته ص 19	التعيير الكتابي : كذابة قصة مراعباً عناصر القصة خلال كتابته	
يميز بين الأفعال الصحيحة والإقعال المعتلة ص 26 مع إعطاء لمثلة لكل مفهما.	ص 98	يعزز ما تعلمه سابقاً في الهمزة المتطرفة ص 155
منه من منهم. يتعرف كتابة الألف اللبنة في نهاية الأفعال الأسماء الثلاثية ص 20	يمرد حكاية ويقوم بتقمص ادوار الشخصيات ص 102	يستمع إلى نص الوقت ويقوم بحل الأسئلة المتعلقة به ص 159
30	1	139
يكتب سيرة غيرية ص 33		كذاب الغصل الدراسي الثاني
يحفظ أبيات من قصيدة أحسن إلى الناس من 41	والفرعية	يقرا نص هل تهدد الروبوتات الذكية الجنس البشري ؟
يميز بين التشبيه التذه والتشبيه البليغ ص 47	تمييز الخبر وأتواعه من 116	يتعرف خصائصه ويفسر مفرناته ويستنتج أهم الأفكار الرئيسة الواردة فيه ص 21
to buttered blooding	الهنزة المتوسطة من 120	00 411 51 11 11 14 1 1 1 1
يتعرف أنواع الفعل الصحيح وأنواع الفعل المعتل عن 49 نثر أبيات شعرية وإبداء الرأي فيها ص 53	يكتب رسالة رسمية ويرسلها إلى أحد المؤسسات ص 123	يتعرف إن وأخواتها ويطبقهما في أمثلة من إنشائه ص 29
يقرأ الطالب نص مكتبة قطر الوطنية ص 61 ويشرحه ويفسر	يحفظ أبيات من الصيدة أنا وأنت هن 129 بتعرف كان وأخواتها ويطبقهما في أمثلة من إنشاته ص 136	يتعرف زيادة وحذف بعض الحروف من الكلمات ص 34
مقرداته		يحفظ أبيك من نص قصيدة ورد الربيع ص 45
يتعرف عائمات الإعراب الأصلية والفرعية ص 68	يكتب نص حول أهنية العل النطوعي ص 141 يندم عرض تقديمي عن أهنية التعاون بين أفراد المجتمع ص	
يتعرف كتابة الألف اللينة في نهاية الأسماء والأقعال الغير ثلاثلية ص 74	144	
س 78 بستنع إلى نص خدمات عامة ويجيب على أسللته عس 78		
يقرأ نص من أجل قطرة ماه ويفسر معانيه ويتعرف مفوداته		
وخصدائص التصريص		
85		
Half Lerm 4	Half Term 5	Half Term 6
	Half Term 5	Half Term 6
Half Term 4 TERM 4		TERM 6
Half Lerm 4	TERM 5	
Half 1erm 4 TERM 4 يتعرف الصرف من خلال المجرد والمزيد من الأفعال الثلاثية		TERM 6 يميز طريقة كثابة الأعداد المفردة من (1 – 10)
Hair Term 4 TERM 4 zeq ف الصرف من خلال السجرد والمزيد من الألمال الثلاثية وغير الثلاثية من 51 إلفاء قصيدة مراعياً نبرة الصوت والمركات فيها من 55 يقرأ الطالب نص عالمية اللغة العربية ويوضح أهم خصائص	TERM 5 و TERM 5 و اللجنة العلوا للإرث والمشاريع	TERM 6 يميز طريقة كثابة الأعداد المفردة من (1 – 10)
Hair Term 4 TERM 4 TERM 4 وغير الشائية من خلال السجرد والمزيد من الأفعال الثلاثية وغير الشائية من 51 (أغاه قصيدة مراعياً نبرة الصوت والمركات فيها من 55 يقرأ الطائب نص عالمية اللغة العربية ويوضح أهم خصائص النص ويضر معائية وأفكارة الرئيسة والغرعية من 61	TERM 5 يقر أ الطالب تقرير صحفي " اللجنة العلوا للإرث والمشاريع " ص 109 يحدد أهم الأفكار الرئيسة والفرعية للنص ويفسر معاني المفردات والتراكيب	TERM 6 يميز طريقة كتابة الأعداد المفردة من (1 – 10) من 157 تعزيز كتابة الألف اللينة في آخر الأسماء والأفعال الثلاثية والغير ثلاثية من 161
Hair Term 4 TERM 4 zeq ف الصرف من خلال السجرد والمزيد من الألمال الثلاثية وغير الثلاثية من 51 إلفاء قصيدة مراعياً نبرة الصوت والمركات فيها من 55 يقرأ الطالب نص عالمية اللغة العربية ويوضح أهم خصائص	TERM 5 يقرأ الطالب تقرير صحفي " اللجنة العليا للإرث والمشاريع " ص 109 يحدد أهم الإفكار الرئيسة والفرعية للنص ويفسر معاني	TERM 6 يميز طريقة كتابة الأعداد المفردة من (1 – 10) من 157 تعزيز كتابة الآلف الليئة في آخر الأسماء والأفعال الثلاثية
Hair Term 4 TERM 4 TERM 4 وغير الشائية من خلال السجرد والمزيد من الأفعال الثلاثية وغير الشائية من 51 (أغاه قصيدة مراعياً نبرة الصوت والمركات فيها من 55 يقرأ الطائب نص عالمية اللغة العربية ويوضح أهم خصائص النص ويضر معائية وأفكارة الرئيسة والغرعية من 61	TERM 5 يقر أ الطالب تقرير صحفي " اللجنة العلوا للإرث والمشاريع " ص 109 يحدد أهم الأفكار الرئيسة والفرعية للنص ويفسر معاني المفردات والتراكيب	TERM 6 يميز طريقة كتابة الأعداد المفردة من (1 – 10) من 157 تعزيز كتابة الألف الليئة في آخر الأسماء والأقعال الثلاثية والخير تلاثية من 161 كتابة نص وصفى " وصف معلم من معالم قطر " من 165
Half Term 4 TERM 4 TERM 4 و غير الصرف من خلال السجرد و المزيد من الألعال الثلاثية و غير الثلاثية من 51 إلقاء قصيدة مراعياً نبرة الصوت والحركات فيها من 55 يقرأ الطاقب نص عالمية اللغة العربية ويرضح أهم خصائص النص ويفسر معاتبة و أفكارة الرئيسة والفرعية من 61 الجملة الفطية ; الواع الفاعل من 68	TERM 5 يقر أ الطالب تقرير صحفي " اللجنة العليا للإرث والمشاريع " ص 109 بحند أهم الأفكار الرئيسة والترعية للنص ويفسر معاني المفردات والتراكيب يتعرف الميزان الصرفي عن 117 يكترف الديزان الصرفي عن الملامة الدرورية عن 122	TERM 6 يميز طريقة كتابة الأعداد المفردة من (1 – 10) من 157 تعزيز كتابة الآلف الليفة في آخر الأسماء والأقعال الثلاثية والخير تلاثية من 161 كتابة نص وصفى " وصف مطم من معالم قطر "
Half Term 4 TERM 4 TERM 4 و غير الشائية من خلال السجرد و المزيد من الألعال الثلاثية و غير الشائية من 51 إلقاء قصيدة مراعياً نبرة الصوت والحركات فيها من 55 يقرأ الطاقب نص عالمية اللغة العربية ويرضح أهم خصائص النص ويفسر معائية و أفكارة الرئيسة والفرعية من 61 الجملة الفطية ; الواع الفاعل من 68 تعزيز الهبزة المتوسطة من 73 أن يكتب الطائب عن انتشار ظاهرة مسابقات اللغة العربية في دولة قطر من 76	TERM 5 يقر أ الطالب تقرير صحفي " اللجنة العلوا للإرث والمشاريع " ص 109 بحند أهم الأفكار الرئيسة والغرعية للنص ويفسر معاني المفردات والتراكيب يتعرف الميزان الصرفي ص 117	TERM 6 يميز طريقة كتابة الأعداد المغردة من (1 – 10) ص 157 تعزيز كتابة الآلف الليئة في آخر الأسماء والأفعال الثلاثية و الغير ثلاثية من 161 كتابة نص وصفى " وصف معلم من معالم قطر " ص 165 قراءة نص " جهود قطر من أجل صحة انضل " ص 175 يميز طريقة قراءة وكتابة الأحداد المركبة من (1 – 19)
Half Term 4 TERM 4 TERM 4 و غير السرف من خلال السجرد و المزيد من الألعال الثلاثية و غير الشلائية من 51 إلقاء قصيدة مراعياً نبرة الصوت والحركات فيها من 55 يقرأ الطاقب نص عالمية اللغة العربية ويرضح أهم خصائص النص ويفسر معاتبة و أفكارة الرئيسة والفرعية من 61 الجملة الفطية ; الواع الفاعل من 68 تعزيز الهيزة المتوسطة من 73 أن يكتب الطالب عن انتشار ظاهرة مسابقات اللغة العربية في	يقر أ الطالب تقرير صحفي " اللجنة العليا للإرث والمشاريع " ص 109 وسم 109 بحدد أمم الإفكار الرئيسة والفرعية للنص ويفسر معاني للمغردات والتراكيب يتعرف الميزان السرامي من 117 يكتب تقرير صحفي عن السلامة المرورية من 122 بحفظ أبيات من قصيدة أماه ويضر بعض المفردات والتراكيب ويستخرج الأفكار الرئيسة والفرعية من 129	TERM 6 يميز طريقة كتابة الأعداد المفردة من (1 – 10) من 157 تعزيز كتابة الآلف الليئة في آخر الأسماء والأفعال الثلاثية و الغير ثلاثية من 161 كتابة نص وصفى " وصف معلم من معالم قطر " من 165 قراءة نص " جهود قطر من أجل صحة افضل " ص 175
Half Term 4 TERM 4 TERM 4 و غير الشائية من خلال السجرد و المزيد من الألعال الثلاثية و غير الشائية من 51 إلقاء قصيدة مراعياً نبرة الصوت والحركات فيها من 55 يقرأ الطاقب نص عالمية اللغة العربية ويرضح أهم خصائص النص ويفسر معائية و أفكارة الرئيسة والفرعية من 61 الجملة الفطية ; الواع الفاعل من 68 تعزيز الهبزة المتوسطة من 73 أن يكتب الطائب عن انتشار ظاهرة مسابقات اللغة العربية في دولة قطر من 76	يقر أ الطالب تقرير صحفي " اللجنة العليا للإرث والمشاريع " ص 109 وسعاني بحدد أمم الأفكار الرئيسة والفرعية للنص ويفسر معاني للمغردات والتراكيب بتعرف الميزان السرامي ص 117 يكتب تقرير صحفي عن السلامة المرورية ص 122 يحفظ أبيات من قصيدة أماه ويفسر بعض المفردات والتراكيب ويستفرج الأفكار الرئيسة والفرعية ص 129 ويتعرف الدفرد ح 135 ويتعرف الدفرد - المضاف إليه " ص 135	TERM 6 يميز طريقة كتابة الأعداد المغردة من (1 – 10) ص 157 تعزيز كتابة الآلف الليئة في آخر الأسماء والأفعال الثلاثية و الغير ثلاثية من 161 كتابة نص وصفى " وصف معلم من معالم قطر " ص 165 قراءة نص " جهود قطر من أجل صحة انضل " ص 175 يميز طريقة قراءة وكتابة الأحداد المركبة من (1 – 19)
Half Jerm 4 TERM 4 TERM 4 وغير الشائية ص 55 وغير الثلاثية ص 55 (لقاء قصيدة مراعياً نبرة الصوت والحركات فيها من 55 يترا الطالب نص عالمية اللغة العربية ويوضح أهم خصائص النص ويضر معائية وأفكارة الرئيسة والترعية من 61 الجملة الفطية : اتواع الفاعل من 68 تعزيز الهمزة المتوسطة من 73 أن يكتب الطائب عن انتشار ظاهرة مسايقات اللغة العربية في يستم إلى نص الإثبال على تعلم اللغة العربية في يستمع إلى نص الإثبال على تعلم اللغة العربية من 79 يتحدث عن ظاهرة انتشار الألفاظ الأجنبية بين الشياب من 82	يقر أ الطالب تقرير صحفي " اللجنة العليا للإرث والمشاريع " ص 109 وسم 109 بحدد أمم الإفكار الرئيسة والفرعية للنص ويفسر معاني للمغردات والتراكيب يتعرف الميزان السرامي من 117 يكتب تقرير صحفي عن السلامة المرورية من 122 بحفظ أبيات من قصيدة أماه ويضر بعض المفردات والتراكيب ويستخرج الأفكار الرئيسة والفرعية من 129	بين طريقة كتابة الأعداد المفردة من (1 – 10) ص 157 تعزيز كتابة الآلف الليئة في آخر الأسماء والأفعال الثلاثية و الغير ثلاثية من 161 كتابة نص وصفى " وصف معلم من معالم قطر " من 165 قراءة نص " جهود قطر من أجل صحة افضل " من 175 يميز طريقة قراءة وكتابة الأحداد المركبة من (1 – 19) من 182
Half Ierm 4 TERM 4 TERM 4 وغير الشرائية ص 55 وغير الشرائية ص 55 (لقاء قصيدة مراعياً نبرة الصوت والحركات فيها من 55 لقاء قصيدة مراعياً نبرة الصوت والحركات فيها من 65 النص ويضر معائية وأفكارة الرئيسة والقرعية ص 61 الجملة الفعلية : أنواع الفاعل من 68 تعزيز الهمزة المتوسطة من 73 أن يكتب الطائب عن التشار ظاهرة مسابقات اللغة العربية في يستم إلى نص الاتبال على تعلم اللغة العربية من 79 يتحدث عن ظاهرة التشار الألفاظ الأجنبية بين الشياب من 82 يتحدث عن ظاهرة التشار الألفاظ الأجنبية بين الشياب من 82	يقر أ الطالب تقرير صحفي " اللجنة العليا للإرث والمشاريع " ص 109 وسعاني بحدد أمم الأفكار الرئيسة والفرعية للنص ويفسر معاني للمغردات والتراكيب بتعرف الميزان السرامي ص 117 يكتب تقرير صحفي عن السلامة المرورية ص 122 يحفظ أبيات من قصيدة أماه ويفسر بعض المفردات والتراكيب ويستفرج الأفكار الرئيسة والفرعية ص 129 ويتعرف الدفرد ح 135 ويتعرف الدفرد - المضاف إليه " ص 135	بين طريقة كتابة الأعداد المفردة من (1 – 10) ص 157 تعزيز كتابة الآلف الليئة في آخر الأسماء والأفعال الثلاثية و الغير ثلاثية من 161 كتابة نص وصفى " وصف معلم من معالم قطر " من 165 قراءة نص " جهود قطر من أجل صحة افضل " من 175 يميز طريقة قراءة وكتابة الأحداد المركبة من (1 – 19) من 182
Half Jerm 4 TERM 4 TERM 4 وغير الشائية ص 55 وغير الثلاثية ص 55 (لقاء قصيدة مراعياً نبرة الصوت والحركات فيها من 55 يترا الطالب نص عالمية اللغة العربية ويوضح أهم خصائص النص ويضر معائية وأفكارة الرئيسة والترعية من 61 الجملة الفطية : اتواع الفاعل من 68 تعزيز الهمزة المتوسطة من 73 أن يكتب الطائب عن انتشار ظاهرة مسايقات اللغة العربية في يستم إلى نص الإثبال على تعلم اللغة العربية في يستمع إلى نص الإثبال على تعلم اللغة العربية من 79 يتحدث عن ظاهرة انتشار الألفاظ الأجنبية بين الشياب من 82	يقر الطالب تقرير صحفي "اللجنة العليا للإرث والمشاريع " ص 109 المنظريع المحدد أهم الأفكار الرئيسة والفرعية للنص ويفسر معاني يشعرف الدين الكوب عن المدلم عن 117 يشعرف الدين المحرفي عن المدلمة المرورية عن 122 يختفظ لبيات من قصيدة أماه ويفسر بعض المفردات والقراكيب ويستخرج الأفكار الرئيسة والفرعية ص 129 يشعرف الدين المسلوة عالم عام 125 يشعرف الدين المسلوة عالم 145 تعزيز الهمزة المتطرفة عن 142	بين طريقة كتابة الأعداد المفردة من (1 – 10) ص 157 تعزيز كتابة الآلف الليئة في آخر الأسماء والأفعال الثلاثية و الغير ثلاثية من 161 كتابة نص وصفى " وصف معلم من معالم قطر " من 165 قراءة نص " جهود قطر من أجل صحة افضل " من 175 يميز طريقة قراءة وكتابة الأحداد المركبة من (1 – 19) من 182
Half Ierm 4 TERM 4 TERM 4 وغير الشرائية ص 55 وغير الشرائية ص 55 (لقاء قصيدة مراعياً نبرة الصوت والحركات فيها من 55 لقاء قصيدة مراعياً نبرة الصوت والحركات فيها من 65 النص ويضر معائية وأفكارة الرئيسة والقرعية ص 61 الجملة الفعلية : أنواع الفاعل من 68 تعزيز الهمزة المتوسطة من 73 أن يكتب الطائب عن التشار ظاهرة مسابقات اللغة العربية في يستم إلى نص الاتبال على تعلم اللغة العربية من 79 يتحدث عن ظاهرة التشار الألفاظ الأجنبية بين الشياب من 82 يتحدث عن ظاهرة التشار الألفاظ الأجنبية بين الشياب من 82	يقر الطالب تقرير صحفي " اللجنة العليا للإرث والمشاريع " ص 109 " ص 109 المنفريع بحدد أمم الأفكار الرئيسة والفرعية للنص ويفسر معاني يتعرف الميزان السرفي ص 117 يتعرف الميزان السرفي ص 117 يكتب تقرير صحفي عن السلامة المرورية ص 122 يحفظ لبيات من قصيدة أماه ويفسر بعض المفردات والقراكيب ويستفرج الأفكار الرئيسة والفرعية ص 129 يتعرف النفردات المفردة من 129 يتعرف النفرة المنفرة عن 135 يتعربز الهمزة المتطرفة ص 142	بين طريقة كتابة الأعداد المفردة من (1 – 10) ص 157 تعزيز كتابة الآلف الليئة في آخر الأسماء والأفعال الثلاثية و الغير ثلاثية من 161 كتابة نص وصفى " وصف معلم من معالم قطر " من 165 قراءة نص " جهود قطر من أجل صحة افضل " من 175 يميز طريقة قراءة وكتابة الأحداد المركبة من (1 – 19) من 182
Half Ierm 4 TERM 4 TERM 4 graph of the process	يقر الطالب تقرير صحفي "اللجنة العليا للإرث والمشاريع " ص 109 المنظريع المحدد أهم الأفكار الرئيسة والفرعية للنص ويفسر معاني يشعرف الدين الكوب عن المدلم عن 117 يشعرف الدين المحرفي عن المدلمة المرورية عن 122 يختفظ لبيات من قصيدة أماه ويفسر بعض المفردات والقراكيب ويستخرج الأفكار الرئيسة والفرعية ص 129 يشعرف الدين المسلوة عالم عام 125 يشعرف الدين المسلوة عالم 145 تعزيز الهمزة المتطرفة عن 142	بين طريقة كتابة الأعداد المفردة من (1 – 10) ص 157 تعزيز كتابة الآلف الليئة في آخر الأسماء والأفعال الثلاثية و الغير ثلاثية من 161 كتابة نص وصفى " وصف معلم من معالم قطر " من 165 قراءة نص " جهود قطر من أجل صحة افضل " من 175 يميز طريقة قراءة وكتابة الأحداد المركبة من (1 – 19) من 182

Islamic Studies - Ministry Curriculum

Half Term 1	Half Term 2	Half Term 3
الثعريف يالطلاب والقوائين والانظمة يتلو آيات من سورة تقمان من 14 يتعرف أحكام الميم الملكنة من 20 يغط آيات من سورة المجرات " وجوب الأنب مع النبي " من 23 من 23 يجانيد في حفظ الحديث الشريف، ويعرف بالراوي ويفسر معاني المغردات والكراكيب من 34 يعدد أقسام المتوحيد من 54 يوضح أحكام الغمل من 66	يبين فضل التواضع والواعه ص 86 يتلو أيات من سورة لشان ص 100 يتعرف لحكام الميم الساكلة ص 102 يحفظ آيات من سورة المزمل ص 104 يفسر آيات من سورة المجرات ص 107 يحفظ الحديث الشريف ويفسر معانيه ومغرانته ويعرف بالراوي (اسبه – علمه – وقاته) ص 118	نبيا الله تعلى داوود وسليدان عليهما السلام ص 128 يتعرف على لحكام صلاة المساقر ص 138 يقدي بالمسدابي سلمان الفارسي رضي الله عنه من خلال مورته الشريفة (حياته - جهاده - إسلامه - وفاته) ص 152 يوضح آثر الثقة بالنفس ص 164
Half Term 4	Half Term 5	Half Term 6
يتلو أيات من سورة السجدة ص 14 (كتاب الفصل الثاني) يحفظ أيات من سورة المدثر ص 19 يحفظ أيات من سورة الحجرات ص 23 يحفظ الحديث الشريف، ويعرف بالراوي ويقسر معاتيه ومفرداته ص 34 يتعرف أشراط الساعة الصغرى الكبرى ص 54 يتعرف مفهوم أحكام الصيام ص 64	دولة المدينة والقبائل اليهودية ص 76 يتعرف مفيوم الشجاعة في الإسلام ص 96 يتلو أيات من سورة السجنة ص 97 يحفظ سورة القياسة ص 100 يفسر مفهوم الإسلام والإيمان من خلال سورة الحجرات ص 103 يجتهد في حفظ الحديث الشريف، ويعرف بالراوي ويفسر معاتي المغردات والتراكيب ص 112	يجتهد في حفظ الحديث الشريف، ويعرف بالراوي ويفسر معاتي المفردات والشراكيب ص 112 بوضح الحكام الاعتكاف وزكاة الفطر حس 122 حسلح المدينية حس 134 بوضح أهدية التعلم والتعليم حس 146

Subject information Year 9



English

Half Term 1

Hunger Games

- 1. Written (100%)
- 2. Character analysis of Katniss Everdeen

Reading diaries, personal, reading homeworks, reading aloud, private reading, writing in role, diaries, letters, cover designs, labelling, propaganda posters, costume designs and labelling, character studies, extract analysis, themes writing for effect, dystopian openings, genre conventions, film and book comparisons, cover designs.

Half Term 2

Hunger Games

1. Reading assessment extract based (How the writer creates tension)

Reading diaries, personal, reading homeworks, reading aloud, private reading, writing in role, diaries, letters, cover designs, labelling, propaganda posters, costume designs and labelling, character studies, extract analysis, themes writing for effect, dystopian openings, genre conventions, film and book comparisons, cover designs.

Half Term 3

Macbeth

- 1. Reading and Writing in role
- 2. Comprehension

Contextual research, language analysis, PEE paragraphs, story boards, soliloquy, writing in role, diaries, letters, newspapers, hot seating, cover design, costume design, labelling, comprehension questions, character study, scene analysis.

Half Term 4

Macbeth

- 1. Reading and Writing in role
- 2. Comprehension

Contextual research, language analysis, PEE paragraphs, story boards, soliloquy, writing in role, diaries, letters, newspapers, hot seating, cover design, costume design, labelling, comprehension questions, character study, scene analysis.

Half Term 5

Poetry of Conflict

1. Reading assessment

Analysis, annotation, research, comprehension/worksheet/imagery drawing, PEE paragraphs, STRIVE, presentations, poetry into prose.

Half Term 6

Poetry of Conflict

1. Reading assessment

Analysis, annotation, research, comprehension/worksheet/imagery drawing, PEE paragraphs, STRIVE, presentations, poetry into prose.

Mathematics

1.1-10 T. . . . 1

Half Term I	Half Term 2	Half Term 3
1. Number 1	1. Shape and Space 1	1. Algebra 2
2. Algebra 1	2. Number 2	2. Graphs 2
3. Graphs 1	3. Sets 1	
Half Term 4	Half Term 5	Half Term 6
1. Shapes 2	1. Algebra 3	1. Graphs 3
2. Handling Data 1	2. Number 3	2. Shape and Space 3 and 4
		3. Number 4

Science - Pearson Exploring Science 9

Half Term 1	Half Term 2	Half Term 3
1. Genetics and Evolution	1. Plant Growth	1. Life Processes and Cells
2. Making Materials	2. Reactivity	2. Biomolecules
3. Forces and Motion	3. Force Fields and Electromagnets	
Half Term 4	Half Term 5	Half Term 6
Half Term 4 1. States of Matter	Half Term 5 1. Forces and shape	Half Term 6 1. Forces and shape II
	1	
1. States of Matter	Forces and shape	Forces and shape II

Computer Science

Half Term 1	Half Term 2	Half Term 3
Representation of Data 1. Binary to Denary 2. Adding Binary Numbers 3. Denary to Binary 4. Hexadecimal numbers 5. Logic Gates 6. Units 7. Characters 8. Storing Images 9. Storing Sound 10. Compression	Programming 1. What is Programming? 2. Data Types 3. Operators 4. Constants and Variables 5. Strings 6. Arrays 7. Inputs 8. If and else statements 9. Condition Statements 10. Loops 11. Design System 12. Create a System 13. Evaluate System	Computational Thinking, Encryption & Algorithms 1. Intro to Computational Thinking 2. Encryption 3. Cipher Wheel 4. Morse Code 5. Number & Mobile Phone Cipher 6. Pigpen Cipher 7. Vigenere Cipher 8. Rail Fence Cipher 9. Flow chart Algorithms 10. Pseudocode 11. Using Algorithms 12. Search Algorithms 13. Sort Algorithms
Half Term 4 Networks 1. Lans and Wans 2. Hardware 3. Client Server and Peer to Peer Networks 4. Network Topologies 5. Networks - The Internet	Half Term 5 Programming 1. Design System 2. Create a System 3. Evaluate System	Half Term 6 Components of a Computer System 1. Computer Systems 2. CPU 3. Memory 4. CPU and System Performance 5. Secondary Storage

Art & Design

Term 1 & 2

Topic: Organic Form

Many cultures consider the balance and harmony found in nature to be the cornerstones of aesthetics.

Henry Matisse once said: "An artist must possess nature. He must identify himself with her rhythm, by efforts that will prepare the matery which will later enable him to express himself in his own language."

Students will examine the relationships between nature and art.

Key Skills:

- 1. Problem solving skills: Interpret visual imagery.
- 2. Identifying cause and effect: Causal relationship indentifying goals / targets.
- 3. Reflection skills: Reflect on the success of methods, procedures and techniques. Reflect critically on their own artistic development and processes at different stages of their work. Use feedback to inform their own artistic development and processes.
- 4. Study practices: Makes thinking visible, e.g. through drawing.

Term 3 & 4

Topic: Urban Environments

How do artists use structures to make sense of the world we live in?

Inspired by different artists, students will produce a number of pieces based around urban environments using different types of medium.

Key Skills:

- 1. Organisational skills: Document artists research and art movements relevant to the unit studied.
- 2. Communication: Communicate knowledge and understanding of the visual arts including specialised visual arts language, concepts and processes.
- 3. Information literacy: Selecting and rejecting information according to goal.
- 4. Reflection: Use feedback to inform their own artistic development and processes. Using performance evaluation to adapt behaviour and learning strategies.

Term 5 & 6

Topic: Lino Printing inspired by German Expressionism

German expressionism was an early twentieth century German art movement that emphasized the artist's inner feelings or ideas over replicating reality, and was characterised by simplified shapes, brigh colours and gestural marks or brushstrokes.

Among the many techniques and processes employed within Germ Expressionism - painting in oils, etching, lithography, drypoint - perhaps their most iconic remain their woodcuts. Students will replicate these techniques using lino printing. Key Skills:

- 1. The application and understanding of printing techniques.
- 2. The ability to recognise and draw negative spaces or space.
- 3. Knowledge and skills to apply value or light and dark through carving into the lino.
- 4. Consider personal performance and identify strengths and weaknesses.

Design Technology

Term 1 & 2

Stationary Holder

- 1. In this project students will create a small wooden holder / case for stationary, jewellery, art equipment, etc.
- 2. Students will learn how to work safely in the workshop, how to select and identify tools and equipment by using the correct names and how to use basic hand tools and machinery to shape materials.
- 3. Students will be developing their knowledge and understanding of wood (soft, hard, manufactured board, processing, types, defects, sutainable forests and joining techniques)

Term 3 & 4

User Centred Design - Design for Visually Impaired users

- 1. Students further their understanding of the engineering design process while combining mechanical engineering and bio-engineering to create assistive devices.
- 2. During this extended activity, students are given a fictional client statement and required to follow the steps of the engineering design process (EDP) to design a new wristwatch face for a visually impaired student at their school.

Term 5 & 6

CAD / CAM Modelling

- 1. Developing skills in CAD/CAM to help communication and modelling.
- 2. Students explore modelling and advanced modelling using CAD/CAM and 3D printing before producing an electronic portfolio and using CAD software to produce a model of their choice.



Drama

Half Term 1

Theatre through Time and Physical Theatre Focus

In this unit students will build on their knowledge of theatre history and the styles of performance through the ages.

- 1. Skills/Knowledge/Techniques
- 2. Text Analysis
- 3. Interpreting a script for performance as an actor, director and designer
- 4. Script writing skills
- 5. Editing and formatting a script

Half Term 2

Theatre through Time

- To use last terms knowledge to write, create and perform/design piece of theatre based from a period in theatre history.
- Create a piece of training for someone to follow who has never created this kind of work before.
- 3. You can present your training in any way you wish:
- 4. Written instructions, animation, comic book, lecture, demonstration puppet show or any other way that you think would be effective.

Half Term 3

Introduction to Konstantin Stanislavski and his System

- I. Students to be introduced to Naturalistic Practitioner and learn about many of his techniques-Status, Given Circumstances, Emotion Memory, Truth, Subtext, Imagination and apply them to a script The Stones.
- Students will create a character, actioning the text and rehearing a short extract in detail.
 - Max Stafford Clarke
 - · Jean Benedetti
- 3. Text dependant on class

Half Term 4

Theatre

- 1. To introduce the conventions of didactic theatre
- 2. To challenge students about their notions of the content of drama
- 3. To explore the relationship between actor/spectator in theatre
- 4. To understand Brecht's political approach to theatre
- 5. To use Montage to highlight key issues in war.
- To explore how Brecht highlights social and political issues through the choices and decisions of key characters.
- 7. Removing the fourth wall.
- 8. To understand the impact of the ensemble
- 9. To explore the use of gestus to portray a political or social attitude toward class.
- 10. To use placards in an effective way.
- 11. Students are developing epic theatre skills to create a piece of political drama with a message.
- 12. Excellent skills basis if go on to GCSE level.

Half Term 5

Antonin Araud and Surrealism/Theatre of the Absurd

- To introduce students to Theatre of the Absurd and Artaud's Theatre of Cruelty.
- To explore a range of extracts from plays critiqued under the Theatre of The Absurd banner, and to move students into taking risks with their work and their understanding as an audience.
- 3. To explore a range of Theatre of Cruelty techniques such as exaggeration, ritual, slow motion, the audience, sensory work and to create pieces of work in this style.
- For students to compound learning on Theatre of The Absurd through text
 - For students to develop understanding of how text is structured, focusing particularly on:
 - Development of character
- 5. Structure of scenes

Half Term 6

Devising Unit

- 1. To introduce students to methods of devising
- 2. To develop students practical knowledge of technical theatre
- To provide KS3 students with an insight to the unit 3 devising exam at GCSE.
- 4. To engage students whose interests, lie outside of performing skills
- 5. To further develop and consolidate styles of theatre they have enjoyed: Greek Theatre and choral work, didactic or educational theatre, theatre of the absurd and comedy, physical theatre....

French - Studio 3

Half Term 1

Describing me, my family and friends and my social life

- 1. Grammar recap
 - Articles
 - Adjectives
 - Using the verbs 'avoir' and 'etre'
- 2. Describing yourself using the verbs avoir and être; the simple noun phrase, une personne heureuse, adjectives of personality and character. (\$3.8-9)
- 3. Describing other people, friends and family members, using first, second and third person singular forms of avoir and être'
- 4. 4Talking about Facebook (or social media of choice)
 - Tweet about online activities
 - Regularity of different activities
 - Present tense -ER verbs(S3 10-11)
- 5. Weekend Plans
 - Describing weekend plans
 - Using the verb "aller" in the present tense (S 12-13)
 - Using 'vouloir" + infinitive to invite and accept invitations
- 6. Describing a date
 - Perfect tense
 - Describing weekend activities in the perfect tense
 - Giving opinions using "c'était" (S 14-15)
- 7. Describing a concert
 - Describe a concert using perfect tense
 - Using the form "on" in the perfect tense (S 16-17)
- 8. Assessment revision week
- Assessment revision and end of topic class assessment

Half Term 2

Health and fitness

- 1. Describing body parts
 - Using "de" to denote possession, e.g. « les cheveux de ma mère... » (S 32-33)
- 2. Sport and staying healthy
- Using "il faut" to describe activities necessary to stay healthy
- Using "parce que" to give opinions (S 34-35)
- 3. Manger sain
 - Using "manger de..."
 - Using negative forms "ne pas" ; "ne plus"; "ne que"; "ne jamais" to speak about eating habits (S 46-47)
- 4. Making plans to get fit
 - Using futur proche to make plans to get fit
 - Using future proche in the 'on' form.
 - Comparing present actions and past options using verbs in the present tense and the future proche. (\$ 38-41)

Half Term 3

Talking holidays

- 1. 1. Travel Plans
 - Using the language of description to describe a holiday destination (on peut voir des plages, on peut visiter des musées).
 - Starting sentences with an infinitive to talk about importance of travelling and languages (S3 p 56-57)
- 2. Imagining adventurous holidays
- Consolidate infinitive phrases (Je voudrais visiter etc.) Consolidate the futur proche this time employing it to talk about travel plans. (S3 p78;79)
- 3. Holidays
 - Writing about usual holiday activities (S3 p 80/81)
- 4. Des vacances d'enfer
 - Passé compose grammar practice
 - Describing holidays gone wrong in the passé compose, using a variety of negative expressions.
 - Using the passé compose in the third person (S3 p 82/83)
- 5. Activity centre
 - Describing activities at the activity centre in the past tense
 - Expressing opinions in the past tense (S3 p 84/85)

French - Studio 3

Half Term 4

Talking about work

- 1. My future
 - Using future simple to talk about dreams, careers and ambitions
- 2. Talking about my ambitions
 - Describing a range of jobs in present tense
 - (S, p 58-62)
- 3. Assessment prep
- 4. Assessment
- 5. Assessment feedback
 - Using the conditional (Je voudrais) + infinitive to talk about future ambitions

Half Term 5


Talking about my house and city

- 1. Talking about where I live
 - Say where you live, ask where another lives; say where another person lives. (SP PPT)
- 2. Rooms of House
 - Say rooms of house on first and second floor using "il y a" (SP PPT)
 - Practice using conjunctions
- 3. Furniture + adjectives
 - Say different types of furniture
 - Match colours/other adjectives with furniture
 - Describe dream bedroom
 - Using "on peut + inf." to say what there is to do where you live
 - Say what there is to do in other locations

Half Term 6

Me in the world

- 1. My rights
 - Asking and answering about rights; using "J'ai le droit de + inf"
 - Using negatives like « ne pas »; "ni...ni » (S p 98/99)
- 2. Saying what's important to you
- Using various expressions to give opinions and say what's important to you
- Using negatives to give your opinion (S p 101)
- 3. Do you like shopping
 - Talking about what we buy using "parfois", "souvent", "de temps en temps"; etc.
 - Saying what I buy in present, past and future (S p 102/3)
- 4. What makes me happy
 - Writing about our passions using different expressions (« Le bonheur, cést de...; Ma passion, c'est... » '; je me passionne pour; je suis passionné par...etc. »)
 - Justifying opinions (S p 104/5)



Geography

Half Term 1 - 2	Half Term 2 - 3
Population and migration;	Glaciers:
1. Differences in birth and death rates,	1. Location of erosional and depositional landforms,
2. Demographic transition model,	2. Impact on people and vice versa,
3. Population policies,	3. Climate change
4. Ageing populations,	4. Skills:
5. Syria	• Map skills
6. Skills:	
· line graphs,	
• population pyramids,	
• flow maps	
Half Term 4	Half Term 5
India:	Global ecosystems
1. Urban issues	1. Hot environments and Tropical rainforests.
2. Pollution, regeneration,	2. Location, climate, diversity, adaptations
3. Designing cities for the future e.g. sustainable	3. Skills:
transport	Latitude and longitude
4. Globalisation	Climate graphs
5. Skills:	
Choropleth mapping	

History

Half Term 1	Half Term 2	Half Term 3
Rise of a dictator and Nazi Germany	World War II	The Post World War - Cold War
 America in the 20's/30's – Wall street crash Why did people vote for the Nazis? How did Hitler become a dictator? Force and terror Education in a Nazi society Women in a Nazi society Hitler's henchmen Who opposed the Nazis? 	 Overview of WW2 – which countries were involved? Why were Germany so successful? The Blitz Evacuation into the countryside Course of WW2 Dunkirk Pearl Harbour Atomic Bomb 	 The welfare state Beveridge's report Post war relations Cold War Conferences and relations Space race Proxy wars Cuba Vietnam, etc.
Half Term 5	Half Term 6	·
WWI/ Civil Rights GCSE Intro	Civil Rights/ Cold War	
 The Moroccan Crises Bosnia and the Balkan Wars Balkan Nationalism The Black Hand The Gallipoli Campaign Why Germany lost the War Red Scare Segregation and Discrimination Rosa Parks Martin Luther King 	 Malcolm X and Black Power The Watergate Scandal Soviet Expansion in Eastern Europe The Marshall Plan The Berlin Crisis 1949 The Hungarian Uprising 1956 Cuban Missile Crisis 1963 	

Music

Half Term 1

World Music

Students recap work from year 7 and 8 on areas of world music. We then study Gagaku and Arabic music, looking at the instrumentation and main musical features as well as the cultural significance of each area.

Key Skills:

- Historical and Cultural Knowledge
- Listen skills
- Knowledge of the musical elements.

Assessment

- Weekly written work submission.
- End of term listening test.

Half Term 2

Thriller

Students learn to perform an adapted version of the song "Thriller" by Michael Jackson.

Students have the option of singing/ performing on guitar/performing on keyboard/their own instrument. They learn the importance of each part in the ensemble.

Students practice individually on their chosen part and then work together to perform the song in a small ensemble. Key skills:

- Vocal/Instrumental Performance
- Ability to follow a pop song structure
- Reading Tab Notation
- Reading Musical Notation
- Performing in an Ensemble.

Assessment:

- Accurate performance of individual part
- Accurate performance in an ensemble

Half Term 3

Raga

Students are taught the history and cultural significance of Raga Music. We learn to perform on guitar/keyboards using pieces based on authentic Gamelan Melodies and textures. Students learn to improvise and use drones in a similar way to that used in India as a class and in small ensembles. Students are also given the opportunity to add additional sections to their work.

Key skills:

- Instrumental Performance
- Ensemble Performance
- Composing in the style of Raga Music
- Historical and Cultural Knowledge

Assessment

- Instrumental Ensemble Performance
- Raga Music Quiz

Half Term 4

Musical EnsemblesIntroduce students to the most important musical ensembles. Covering the topic from a historical and modern perspective. Looking at ensembles ranging from the Orchestra, Chamber Ensembles, Jazz Ensembles, Vocal Music, Pop and Rock Bands, Boy/ Girl Bands and the role of technology in popular music.

Key Skills:

- Listening Skills
- Knowledge of Instruments
- Historical and Cultural Knowledge

Assessment:

- Written assessment
- And Presentation work

Half Term 5

Music Theory During Ramadan
We will use the term during Ramadan to
recap topics including,

World Music and Ensembles. Students will also revise music theory. Following this we will introduce more detail on intervals and how chords are made up.

Key skills:

- Knowledge on the History and Cultural Significance of various musical genres.
- General knowledge of Music Theory.

Assessment:

- Revision
- Quiz
- Music Theory Test

Half Term 6

Chords Composition
Students will use the knowledge
gained last term to write and develop
chord sequences into an extended
composition in the form of a pop
song. We will look at how chord
sequences where first used in Blues
music (relating to year 7 topic I) and
how they are used as the basis of
most pop music, such as the songs
performed through key stage 3.
Key skills:

- Vocal/Instrumental Performance
- Ability to follow a pop song structure in a composition
- Reading Tab Notation
- Reading Musical Notation
- Performing in an Ensemble

Assessment:

- Composition in the style of a pop song
- Accurate performance in ensembles.

Qatar History - Ministry Curriculum

Half Term 1

- 1. Qatar National Vision what it means to be the future of Qatar.
 - · Ideal world
 - Meaning of the National Anthem
- 2. Symbolism of the Qatar Flag.

Half Term 2

- 1. Contemporary History of Qatar.
 - Rulers of Qatar
 - What were their important? achievements – focus on all rulers
- Qatar's reform politically, socially and economically- modern development.

Half Term 3

- Theatres of conflict in the middle east and Mesopotamia during World War 1.
 - Changes as a consequence of war in the region
 - Terms of the subsequent treaties
 - The battle of Gallipoli, Iraq, The Arab Revolt, the post- war agreements and its effects on Arabia.
- 2. Intervention of the British in Qatar.

Half Term 4

- 1. Aspirations of Britain in Qatar.
 - Treaties between Britain and Oatar
 - Terms and effects of the 1916 peace treaty
- 2. Renewal of the peace treaty between Qatar and Britain.

Half Term 5

- Manifestations of political and economic renaissance in Qatar
 - Political policies
 - Economic renaissance (oil and gas, industry, investment and trade, agriculture, animal and fish production)
- Social renaissance Education, Media, health, Sports, social services)

Half Term 6

- 3. Qatar's role in supporting Arab and Islamic issues
 - Qatar's role in the Islamic world supporting worldwide issues
 - Somalia
 - Lebanon
 - Muslim minorities
 - Foreign politics

Spanish - ¡Viva! Libro 1 (all groups)

Half Term 1

- 1. Saying what I like best or I am passionate about.
- 2. Ask someone what they like and dislike p.8, 9.
- 3. Use the present tense IR, HACER, SER p. 9.
- 4. The present tense p.10.
- 5. Say what I do on different days p.10, 11.
- 6. Say what type of film I am going to see p.12, 13.
- 7. Talking about your birthday with the preterite tense IR and SER p.14,15
- 8. Talk about famous people p.16, 17.

Half Term 2

- 1. Talking about jobs and careers.
- 2. Saying what you have to do at work p.32,33.
- 3. Saying what you would like to do and give details about your ideal job p.34,35.
- 4. Talking about your future using the near future p.36,37.
- 5. Describing your job, what qualities are important p.38,39.

Half Term 3

- l. Healthy eating, drinking and living. Describing healthy eating choices and not so healthy choices p 54, 55.
- 2. Talking about an active health style p.56, 57.
- 3. Describing your daily routine p.58, 59.
- 4. Talking about getting fit p 60, 61.
- Describing typical aches and pains and minor illnesses p.62, 63.
- 6. Using verbs of obligation, necessity to talk about what exercise you should do, what food you should eat p.60, 61.
- 7. revision of impersonal verbs with the verb doler p.62, 63.

Half Term 4

- My rights and young people taking in action
- 2. Talking about children's rights p.78, 79.
- 3. Talking about fair trade p.80, 81.
- 4. Taking about recycling p.82, 83.
- 5. Talking about how my town has changed p.84, 85.
- 6. Writing about fundraising p.86, 87.

Half Term 5

- 1. Talking travel adventures. Meeting a Spanish family p.100.
- 2. Talking about a treasure hunt p.102, 103. Buying souvenirs in Spain p. 104, 105.
- 3. Saying what will you do in your travel adventure p.106, 107.
- 4. Skills: surviving in different social situations, saying what you will do depending on the weather, recognising polite forms.

Half Term 6

- Madrid and End of Year Revision.
- 2. Preparation for final end of year examinations, an imaginary visit to Madrid, revising the tenses and structures of the year via a virtual visit of Madrid.
- 3. Revision present, preterite, conditional and future tenses.

STEM

Term 1 & 2

Product Design (Product in a Tine)

- 1. In this project, students will work confidently within a range of relevant domestic, local and industrial contexts, such as the home, health, leisure, culture, engineering, manufacturing, construction, food, energy, agriculture and fashion to help learn about products and inspire students own design work.
- 2. Students will consider a number of products and use the analysis to help them develop their own design specification for a new product.

Term 3 & 4

Eco Design (Eco Schools Project and Crest Awards)

- 1. This unit introduces students to the concept of designing with the environment in mind, using examples from a range of familiar products, re-thought in keeping with the Six Rs principles.
- 2. It discusses a product's life cycle and the 'cradle to the grave' concept.
- 3. The aim is to insprie young people to think and behave like scientists and engineers, creating sustainably minded, environmentally conscious students.
- 4. Students will be introduced to the UN 17 Sustainability Goals, which address the global challenges we face, including those related to poverty, inequality, climate change, environmental degradation, peace and justice.

Term 5 & 6

Boats / Hovercraft

- 1. Students will design and make a miniature propelled boat of hovercraft racer using a range of recycled materials.
- 2. Small motors and propellors will be used as a power source.
- 3. Students will compare boat and hovercraft designs from aroudn the world and analyze them for strengths and weaknesses.
- 4. Theory work will be covered on propulsion, air cushions, buoyancy and water displacement.
- 5. Students will test their designs and complete with one another on the speed, sterring and design of their vehicles.



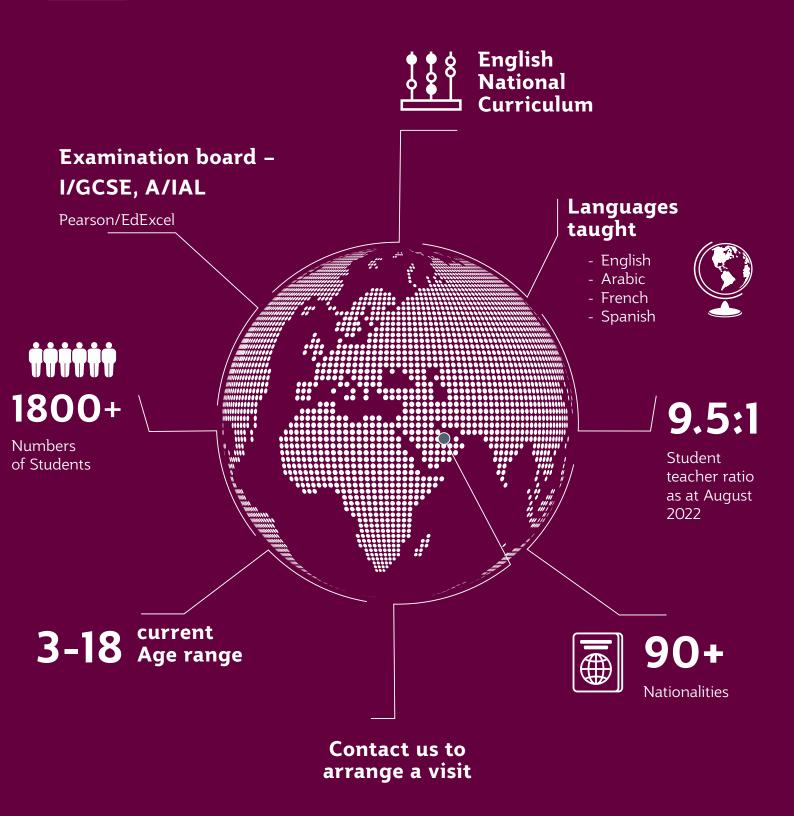
Arabic - Ministry Curriculum

Half Term 1	Half Term 2	Half Term 3
تعريف يالطلاب والقوانين والأنظمة. يقرأ الطالب نص إلى ولدي ويشرحه ويفير بين التشييه والاستعارة ص 23 مع إعطاء أمثلة لكل منهما. يتعرف الأفعال المتصرفة والجامدة ويطبقهما في أمثلة نحوية ص 26 بعدد المحصنات البديعية ويقارن بينهما ص 46 بقارن بين حالات إعراب الفعل المضارع من 48 بستم إلى نص الانفازل والأمل ويجيب عن أمثلته من 52 م يقترأ نص جسم الإنسان القلعة المحاصرة بتعرف على الميزان الصرفي وكيفية وزن ص 61 بتعرف على الميزان الصرفي وكيفية وزن بينعرف على الميزان الصرفي وكيفية وزن	يفرأ الطائب نص من أراق البحر من 83 ويفسر معانيه ويتعرف مغرناته وخصائص النص. 94 ينعرف الأفعال الخمسة وعلامة إعرابها ص يسر حكاية ويتقمص دور أحد الشخصيات في قصة ما يبدي رأيه في قصة ما ص 104 يتخط أبيات من قصيدة فلسطين ويتعرف على والرئيسة من 127 والرئيسة من 127 غنرا نمن التعليم غوق الجبيع ويومنح أهم خصائص النص ويضر مغرناته ومعانيه وألكاره الرئيسة والغرعية ص 109	يظو الأيات القرآنية من هدي النبوة ص يعفظ أبيات من قصيدة نحن هنا ص 21 ينعرف الأسماء الخسسة ويطبقهما في أمثلة من إنشانه ص 27 يتعرف على المبني من الأفعال (الماضي والمضارع والاسر) من 134 مقرناته ويستنتج أهم الأقكار الرئيسة الواردة فيه ص 149 يكتب تعليق على حدث أو موقف أو مقال من 164
الأفعل من 68		
Half Term 4	Half Term 5	Half Term 6
يقرأ نص الاقتصاد الأخضر ص 41 ويضر معانيه ويستنج الأنكار الرئيسة والفرعية فيه والفرعية أله المعالمة الإعرابية للمفعول المطلق مع ذكر أمثلة من إنشائه ص 48 ص 74 مستمع لنص تقبل الأخر ويجيب عن أسئلته ص 77 مستمع لنص السماء ملك الجميع ويتعرف مستص النص المسمة والأنكار الواردة فيه مس 83 يحدد ظرفا الزمان والمكان في الجملة مس 93 يصف موقف معزن، سعيد، مؤلم مز به وص 101	يقرأ الطالب نص السياحة في بلادي ويعدد أهم السنائق السياحية في دولة قطر مس 107 107 107 ويعدد أهم الأفكار الرئيسة والقرعية للنص ويضر معلى المفردات والتراكيب يحدد العلامة الإعرابية للحال ويحدده في الجمل ص 117 يستمع للنص روح المبادرة والابتكار ص 125 يحدد ألفاظ العفود والأعداد المعطوفة ص عدد ألفاظ العفود والأعداد المعطوفة ص 139 يبدي رأيه في أبيات شعرية من 146 يتحدث عن موضوع المخالفات عن طريق يتحدث عن موضوع المخالفات عن طريق رسائل التارصال الاجتماعي ص 150	يقر أنص الإسلام دين الرحمة والتسامح ويحدد الإفكار الفرعية والرئيسة فيه ويقسر مغزداته من 153 الاعرابية من 164 الاعرابية من 164 النوسات من 165 المؤسسات من 165 يقر أنص أمن وحماية المعلومات من 178 يتعرف على اسم المنعول من 178 يتعرف على اسم المنعول من هذا الكلمات التي زينت هذفت منها يعطن الحروف

Islamic Studies - Ministry Curriculum

Half Term 1	Half Term 2	Half Term 3
التعريف بالطلاب والقواهين والأنظمة ينقو أيات من سورة الكهف ص 14 ينعرف تفخيم اللام وترقيقها ص 17 يحفظ أيات من سورة القلم ص 19 يحد صفات المتقين وثوابهم ص 22	يتلو أيات من مورة الكيف ص 96 يتعرف التفخيم وأنواعه ص 9 يحفظ أيات من سورة الحاقة ص 100 يوضح أهمية التجارة الرابحة من خلال سورة العلف ص 103	يتعرف على سنن الفطرة ص 132 يقدي بالصحابي مصعب بن عمير رضي الله عنه من خلال سيرته الشريفة (حياته – جهاده – إسلامه – وفاته) عس 142
يجتهد في حفظ الحديث الشريف، ويعرف بالراوي ويفسر معاني المفردات والتراكيب من 52 يعدد أهم صفات القرآن الكريم من 52 يوضح أحكام المسح على الخفين والجبيرة من 60 يذكر أحداث ووضائع خبير من 70 يقارن بين أحداث مؤتة وخبير من 76 يبين التر الإخلاص في القول في جميع مجالات الحياة من 86	يحفظ الحديث الشريف ويفسر معانيه ومغرانته ويعرف بالراوي (نسبه – علمه – وفاته) ص 112 يوضح حقيقة الموت والبرزخ والتفخ في الصور ص 122	يوضح الر السوولية الأخلاقية في استخدام وسائل التواصل الاجتماعي ص 154 (كذاب يتلو أيات من سورة الكهف ص 14 (كذاب الغمل الذاني) عنظ أيات من سورة المعارج ص 17 يتعرف جزاء الاستقامة ص 20 يحفظ العديث الشريف، ويعرف بالراوي يحفظ العديث الشريف، ويعرف بالراوي
Half Term 4	Half Term 5	ويفسر معانيه ومفرداته عن 28 Half Term 6
يتعرف مفهومي البعث والنشور ص 48 يتعرف صلاة الجمعة (ركعاتها - أهبيتها - فضلها - ثراب تاركها) ص 58 يتعرف مسلاة التطوع (فضلها - أهبيتها - ص 66 ركعاتها)	يتلو آيات من سورة الكيف ص 96 و و و 99 و و 99 و 99 و 99 و 99 و 9	بتعرف مفهوسي الجنة والنار، ويعدد أهم صفات أهل الجنة والنار ص 130 مسفات أهل الجنة والنار ص 130 بشرح كيفية أناء المسلاة في كل من (العبدين - الاستسقاء - الكسوف - المخالز) ص 138 بشرح النتائج من فتح مكة ص 146 برضح أهمية العناية في التصور الإسلامي ص 158

Our school at a glance



British education for children aged 3-18 years

www.oryxschool.qa