



# FURNITURE GUIDE



# CONTENTS

#### Care & Maintenance

Date. Nov 2023

synthetic fabrics	epoxy resin	
036	038	
033	034	035
-	-	-
rattan & cane	leather	natural fabrics
plastic	painted & powder coated	cork
028	029	030
024	025	026
-	-	-
chrome	stainless steel	cast iron
019	O2O	023
-	-	-
silicastone	silestone	brass, copper & zinc
012	○] 4	Oló
-	-	-
marble	granite & quartz	terrazzo
008	OlO	O]]
-	-	-
outdoor timber	laminate	glass
004	005	OO6
-	-	-
introduction	cleaning tools	indoor timber

# care and maintenance// introduction

# what this guide can do for you...

We supply and work with an extensive range of materials and furnishings. This guide includes steps on how to keep your furniture in top shape as well as tips on fixing spills and damages if they do occur.

Please note this is just a guide, and if followed should help improve the lifespan of your furniture.

#### our guarantee...

All of our furniture is suitable for contract use, backed by a min. 12 month frame guarantee. Ou guarantee covers any faults or unexpected damages within what is deemed to be general day to day use. If your furniture however, is damaged from what we consider to be improper use then we are unable to replace or repair the product under our guarantee.

#### a bit about us

We're lucky to have an experienced and friendly team working together across sales, design, production and marketing. From taking your order to finalising delivery, our sales and production team are on hand to assist you step by step on your project. Should you have any questions regarding the care and maintenance of your furniture then please contact us and ask to speak with your account manager or a member of our production squad.

# $^{\rm care\ and\ maintenance\ /\!/}$ cleaning tools

The most common cleaning methods, use these icons to help you at a glance with your furniture. You can find these icons against each material featured in this guide.

















#### material focus // indoor timber

Timber is commonly used throughout furniture for its durability and attractive aesthetics. As a naturally occurring material, timber can change in colour over time. Timber is therefore commonly treated to make it last longer and there are various ways this can be done, you can also paint timber. Veneer is a very fine layer of wood which can be used for furniture such as table tops or to create plywood edging.

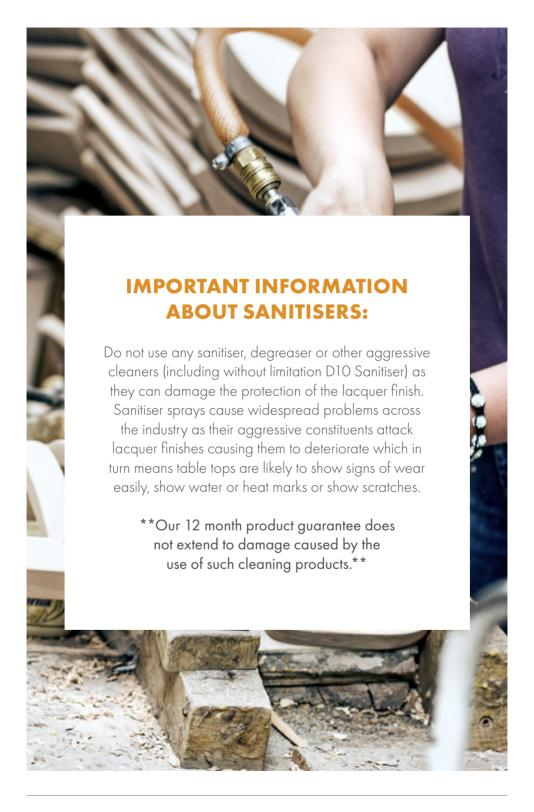
Caring for timber is quite simple and requires just a few steps.



# caring for your indoor timber

- Clean with warm soapy water
- Use a soft cloth
- Apply furniture polish to lacquered wood to enhance shine
- If chips appear, they can be touched up with a lacquer
- $\bullet$   $\,$  For deep chips, sand down the entire surface & re-stain
- Don't place hot pans/dishes directly onto a wooden surface
- Do not use any sanitiser, degreaser or other aggressive cleaners
- $\bullet$  To be stored between 10–25  $^{\circ}$ C with all faces equally exposed to the air





# material focus // outdoor timber

Teak, Robina and Iroko are the only woods suitable for outdoor use as they are far more hard wearing than other timber types. When kept outside, these woods will turn a silvery grey colour over time. Like interior timber, treating exterior timber is recommended to ensure it lasts for many years. We recommend that you apply oil to your outdoor timber every six months.





soapy water



soft cloth



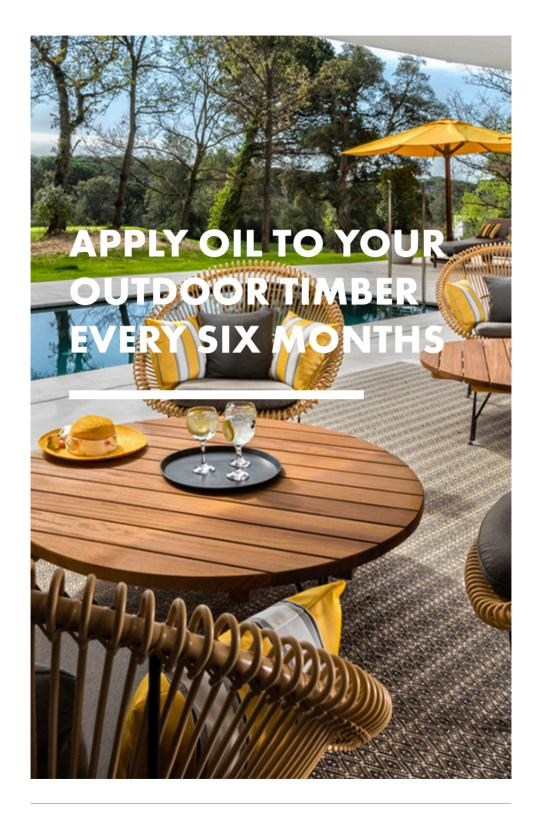
sand paper



oil for wood

# caring for your outdoor timber

- Clean with warm soapy water
- Use a soft cloth
- Prior to re-oiling, sand down gently with a fine sandpaper
- Re-apply oil or protective paint every six months
- If chips appear, they can be touched up with a lacquer
- For deep chips, sand down the entire surface & re-stain
- Don't place hot pans/dishes directly onto a wooden surface



# material focus // laminate

Laminate is a synthetic material that is extremely popular. It is available in virtually any colour and is used for flat surfaces such as table tops and table edges. The benefits of using laminate are that it is highly durable and it won't change its appearance over time as natural materials would.





soapy water



soft cloth



furniture polish

#### caring for your laminate furniture

- Clean with warm soapy water
- Use a soft cloth
- Don't place hot pans/dishes directly onto a laminate surface
- For stubborn marks a careful application of a nonabrasive cleaning cream can be used, but test a concealed area first.

Glass is used often to make table tops. This glass can be clear, frosted, smoked or coloured, depending on the look you're trying to create. It is advisable to use glass without sharp edges. As a material, it's usually tempered, making it strong and is easy to clean.

cleaning tools //



soapy water



soft cloth



glass cleaner

# caring for your glass surfaces

- Clean with warm soapy water
- Use a soft dry micro-fibre or cotton cloth
- Use a glass cleaner to polish your glass to a high shine
- If chips appear on the edge, it is adviseable to file the sharp edges to avoid injury
- Avoid dropping items onto glass or bumping the edges





#### material focus // marble

Marble is a beautiful, naturally occurring stone material. It is both strong and durable but is porous and can stain or etch easily. You can seal or lacquer marble to stem the appearance of stains and etching, but it is important to note that marble requires proper care to keep it looking its best. Etching is a reaction between the acid in liquids we consume such as colas, wine, citrus juices, vinegar-based sauces and calcium which is the main mineral content within the marble and limestone.

You can prevent some of the appearance of staining by choosing lighter colours or choosing the colour according to the nature of the venue.

cleaning tools //



soapy water



soft cloth

# caring for your marble

- Clean with warm water & a gentle soap
- Use a soft cloth
- Apply a stone sealant to protect from stains
- Clean on a daily basis
- Don't place tea pots or hot beverages directly onto surfaces
- Don't place hot pans/dishes directly onto surfaces
- Don't use acidic or alkaline cleaning products

# material focus // granite & quartz


Granite It is a very dense material that weighs about 10% more than marble for the same size and thickness. Granites do not contain calcium, therefore will not etch and have a very low porosity making them highly resistant to staining. Quartz is a man-made stone materials which, unlike marble, aren't particularly porous so are more resistant to staining. There are also types of synthetic quartz which are completely resistent to staining and are a popular table top alternative to natural and porous materials.



#### caring for your table tops

- Clean with warm soapy water
- Use a soft cloth or a soft brush if needed
- Don't place hot pans/dishes directly onto surfaces







# material focus // terrazzo

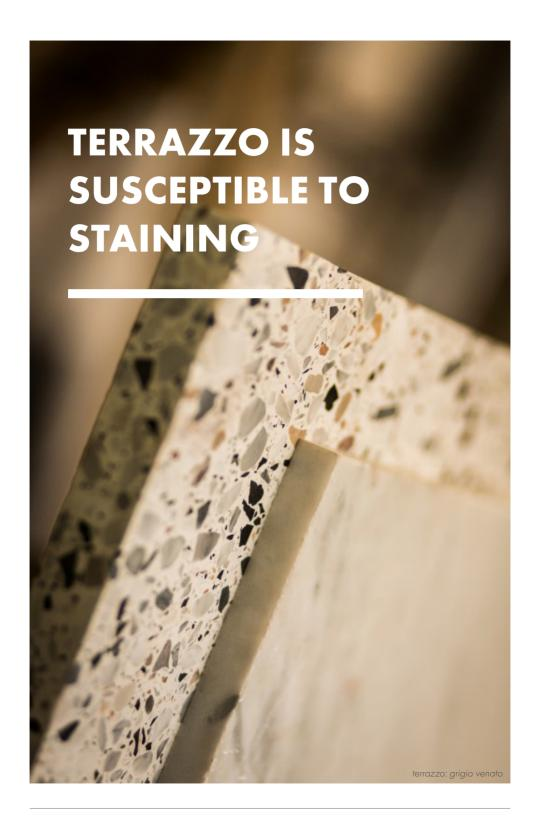
Terrazzo is an attractive man-made product using marble or stone chips, usually bound in concrete. As concrete is a porous material that is softer than marble and granite, it will be <u>susceptible to staining and acid etching</u>. You can prevent some of the appearance of staining and acid etching by choosing darker colours or the colour according to the nature of the venue.

Red wine for example, will be more visible on a light colour terrazzo than a dark one. Terrazzo does come sealed however, this won't prevent the appearance of staining.



#### caring for your terrazzo

- Clean with warm soapy water
- Use a soft cloth or a soft brush if needed
- Use a de-scaler for stubborn stains
- Re-seal regularly
- Don't place hot pans/dishes directly onto surfaces
- Don't use acidic or alkaline cleaning products
- If staining or etching occirs & is not dealt with quickly, it will be permanent







# material focus // silicastone

SilicaStone is made from 98-100% recycled materials and is designed for table tops and furniture. Available as a ceramic-look glazed top or terrazzo, using a mix of ceramic pigments or specially sourced recycled aggregates that would otherwise go to landfill.

SilicaStone is a unique, hard wearing and ethical material. It is heat & fire resistant, non-porous, and frost retistant. SilicaStone terrazzo can also be used outdoors.

cleaning tools //





# caring for your silicastone

- Clean with warm water & a gentle soap
- Use a soft cloth
- Don't use SilicaStone glazed for exterior settings
- Ensure all SilicaStone is properly attached to suitable bonding boards
- Don't use acidic or alkaline cleaning products

# material focus // silestone

Silestone is a hybrid surface made from premium natural minerals and recycled materials. Maintenance is minimal and has a high resistance to stains and scratches. Available in 3 surface finishes, Polished, Suede & Volcano.

Products such as solvent or acetone should not be used for cleaning worktops or slabs. Scouring pads should not be used. Do not use scouring pads, sponges or cleaning products that contain abrasive particles.

cleaning tools //






# caring for your table tops

- Clean with warm soapy water
- Use a soft cloth or a soft brush if needed
- Don't place hot pans/dishes directly onto surfaces
- Do not place the surface outside or anywhere that may be exposed to high levels of ultraviolet radiation.
- Do not use water-repellents, sealants, polishes or similar products.











Brass, copper, zinc and other similar materials all have surfaces with a high shine that tarnishes, or patinas, over time. This patina happens when exposed to air and reacts strongly when contact is made with liquids and other materials. Brass and copper both patina more quickly when exposed to heat. The patina is a sought after feature which creates a distinct aesthetic, adding a unique character to the surface of the metal.

cleaning tools //





# caring for your brass, copper & zinc

- Clean with warm water & a gentle soap
- Use a soft cloth to avoid scratching
- Regular application of beeswax will slow down the formation of the patina
- If scratches appear a <u>fine grade sandpaper</u> & polishing will help to smooth them out contact a metal worker to carry out the work professionally
- Avoid polish if you wish to encourage patina formation
- Don't use acidic or alkaline cleaning products

# material focus // chrome

Chrome is a coating usually applied to steel using a method called electroplating. It has a shiny appearance and can be polished to enhance. It is important not to use abrasive cleaning products on chrome as it can damage and wear away the chrome finish.

cleaning tools //





# caring for your chrome

- Clean with warm soapy water
- Use a soft cloth
- Check regularly for rust formation
- Diluted vinegar can be used to clean stains & tarnishes
- Polish & protect regularly
- Don't use abrasive cleaning products
- Dry thoroughly after cleaning to avoid rust

#### material focus // stainless steel

Stainless steel is widely used outdoors as it is less likely to rust than other metal alloys. It can also be used indoors and is commonly used for table bases. Maintaining stainless steel requires regular care and cleaning so that it doesn't discolour or stain.

cleaning tools //



# caring for your stainless steel

- Clean with gentle detergents or stainless steel cleaner
- Use a soft cloth
- Don't use abrasive or acidic products
- Don't use outdoors unless furniture is specifically sold as an outdoor piece

# material focus // cast iron

Cast iron is a reliable product for exterior furniture as it is heavy, durable and easy to clean. If properly maintained, cast iron will last longer than other outdoor furniture types however, rust can appear. Regular cleaning with soapy water and thorough drying afterwards will help prevent rust. A fine sandpaper will help to remove any rust formation on your cast iron furniture.

cleaning tools //






# caring for your cast iron

- Clean with warm soapy water & a hard brush
- Use wax to protect cast iron from the elements
- If rust occurs, use a fine sandpaper or wire brush to remove

# A FINE SANDPAPER WILL REMOVE RUST FORMATION



# material focus // plastic

Plastic is a durable, lightweight and easy to clean material. It can be made in a wide range of colours and is a popular choice for outdoor chairs and tables. It can however, scratch easily and the thickness of the plastic will affect its durability.

cleaning tools //





# caring for your plastic furniture

- Clean with warm soapy water
- Use a soft anti static cloth
- Protective material specific wax can be applied
- Don't place hot pans/dishes directly onto a plastic surface

cleaning tools //





# caring for your paint & powder coating

- Clean with warm soapy water
- Use a soft cloth
- If you chip the paint or powder coat you can spot-touch with matching coloured paint as a temporary measure
- Don't use abrasive products that may wear down or corrode the surface
- Don't use outdoors unless outdoor powder coating is specified as UV resistant

Cork is a natural, sustainable material that does not require the felling of trees. Instead, cork is harvested from the bark of a cork tree which rapidly grows, allowing you to harvest from the same tree every nine years.


Lightweight and naturally fire retardent, cork does not conduct heat, noise or vibration. Our cork table tops are supplied oiled with a hard wax to prevent damage from liquids. Remember to re-oil your cork tops very six months.

cleaning tools //



# caring for your cork furniture

- Clean with a gentle, non abrasive detergent
- Use a soft damp cloth
- Re-oil every six months to prevent damage & staining from liquids
- Do not put hot pans or direct heat onto the surface as this could burn the wax (hot coffee cups, etc. are okay)
- If you chip the cork, you will need to replace it



Rattan and cane are popular lightweight materials that have been used to make furniture for many years. Their often woven appearance may make them look difficult to clean however, regular maintenance of your rattan and cane furniture will keep them looking fresh. Weakened weaves and breakages are easy to spot.

cleaning tools //



soapy water



soft cloth



vacuum

# caring for your rattan & cane

- Clean with warm soapy water
- Use a soft cloth
- Vacuum with the brush nozzle to remove dust from crevices
- If part of the weave snaps, you can remove & reinsert a new strand contact an upholsterer to carry out the work professionally.

# material focus // leather

Leather is a popular choice for upholstery as it's naturally resilient and there are many different colours and finishes that can be applied to it. Leather can be stained easily and so is often coated with a protective film. As a natural material, leather has markings within its make up and can stretch and become loose over time. With good care practices though, leather can last for many years.

cleaning tools //



#### caring for your leather

- Clean spills straight away
- Use a soft damp cloth to clean
- Dry any excess liquids from cleaning or spills to avoid lasting damage
- Regularly remove dust with a clean damp cloth
- Regularly reat your leather with a leather conditioner to help it last longer
- If stains appear you can remove most stains with a leather cleaner
- Leather can dry out so it's important to use furniture wax to keep it supple

#### material focus // natural fabrics

Natural upholstery is any fabric that comes from natural sources. This includes wool and cotton. Wool provides safe and comfortable upholstery for use in any commercial space. Cotton is lightweight and flexible and is great for many different types of furniture. Natural fabrics can be dyed to any colour.

cleaning tools //



# caring for your natural fabrics

- Soak up spills straight away
- Use lukewarm water & detergent to remove stubborn stains
- Vacuum gently to remove dust
- Remove wax & similar substances by freezing the area with ice cubes & breaking away piece by piece

# material focus // synthetic fabrics

Synthetic upholstery is any fabric that is man-made. This includes nylon, velvet and faux leather, and come in many colours and textures. They're quite easy to care for as they're resistant to creases and moulding but do require regular surface cleaning to maintain quality.

cleaning tools //





# caring for your synthetic fabrics

- Clean any spills straight away with warm water & detergent
- Clean faux leather with warm soapy water
- Use talcum powder to remove oil
- Use salt to remove wine
- Vacuum gently to remove dust
- Remove wax & similar substances by freezing the area with ice cubes & breaking away piece by piece

# material focus // epoxy resin

Epoxy resin is similar in properties to most durable plastics and can be treated in much the same way. In terms of blunt impact and tensile strength it is very durable, however, if impacted with a sharp object scratching and sometimes chipping can occur. The curing process of resin involves a thermal reaction in the chemicals used, as such high heat can also affect the surface. We recommend not placing hot items such as a freshly made cup of tea on the surface. Coating the epoxy in layers like polyurethane, ceramic or oil will add to the surface durability and also help prevent staining from liquids such as coffee, wine or cola. Please check this with your product.

cleaning tools //





# caring for your epoxy resin

- Clean with warm soapy water or glass cleaner
- Use a soft cloth/micro fibre cloth
- If chips or scratches happen, they can be touched up with a lacquer or sanded then buffed back to new
- For deep chips, an epoxy fill will be required
- Don't place hot pans/dishes or mugs directly on the surface
- Do not use any bleach or other aggressive cleaners

# IF YOU HAVE ANY FURTHER QUESTIONS PLEASE CONTACT OUR FRIENDLY TEAM

CONTACTS

#### **PRODUCTION & AFTERSALES**

-

Del Bennett - Production Director email: del@insideoutcontracts.com

Zoe Irvine - Production Coordinator email: production@insideoutcontracts.com

Adam Williams - Production Assistant

Phone: (+44) 020 8305 3130

