


## LIGHT YEARS AHEAD







## WITH STITCHVISION TECHNOLOGY

There's a new star in the sewing world. Presenting the Luminaire Innov-ís XP1. Adorned with revolutionary StitchVision Technology, which, through an innovative projection of light, helps you to find perfection in every stitch. It's an enlightened sewing, embroidery and quilting experience, powered by technology that's light years ahead.



## STITCH PRECISION WITH STITCHVISION TECHNOLOGY

Introducing StitchVision Technology, a revolutionary system for virtually perfect stitch positioning and more precise previews via an intelligent projection of light. Preview, audition, and edit designs and stitches directly on your fabric.

#### SEEING IS BELIEVING!


Choose your desired sewing stitch and watch in amazement as the stitch is projected onto the 5" x 3" virtual preview area.\*

> 5″x 3″ Virtual Preview Area

In some cases, there may be some difference between the projector view and actual embroidery stitch-out, based on materials used.







#### **DUAL PURPOSE STYLUS**

Use the innovative Dual Purpose Stylus to make adjustments to your stitches directly on your fabric for even more accuracy than ever before. Adjust your stitch width, length, and left/right shift using the revolutionary stylus.

Want to choose a different stitch? Easily switch your stitch design by pressing the left or right arrow keys using the stylus.

Dual uses for maximum efficiency. The soft tip works on the LCD display, allowing you to select, move, or enhance projects directly on the screen.

#### **GUIDELINE MARKER LINE AND GUIDELINE MARKER GRID**

The 5" x 3" virtual preview area also displays a guideline marker in single, double, angled, and gridlines. Use gridlines for creating multiple rows of parallel stitching, pin tucks, hems, curtain rod pockets, decorative stitches, cross hatch quilting, or smocking.

When creating mitered corners, sashing strips, or Y seams, diamond cross hatching, or square corners, use the projector to preview your angle lines.

## STITCHVISION TECHNOLOGY FOR MORE PRECISE PLACEMENT OF EMBROIDERY DESIGNS

Use the StitchVision Technology for virtually perfect placement of your embroidery design. After choosing an embroidery design, select the StitchVision Technology icon on the LCD display to see your embroidery design projected on your hooped fabric, allowing you to get a realistic preview before you begin embroidering.\*

See Your Designs PROJECTED on Fabric

\*In some cases, there may be some difference between the projector view and actual embroidery stitch-out, based on material used.

#### EASY-TO-VIEW EMBROIDERY POINTER


A built-in embroidery pointer is shown as a 'T' mark on your fabric. Three color choices ensure visibility, regardless of fabric color. The pointer can show the center of your embroidery design as well as the needle drop position on the fabric.

DUM IXNAIR

brother


0





## LARGE 10.1" HD LCD TOUCH SCREEN **DISPLAY WITH CAPACITIVE TECHNOLOGY**

The simple and intuitive 10.1" capacitive touch screen works like a tablet with familiar sliding, swiping, scrolling and pinch-to-zoom for viewing detailed steps, categories and designs. The user interface offers large, defined crystal-clear icons, and color navigation for easy viewing.





#### **BUILT-IN INSTRUCTIONAL MANUAL** AND TUTORIAL VIDEOS

Built-in HD (version 1.2) tutorials make learning easy! View over 30 tutorial videos, or stream your own creations using the industry standard MP4 format.

#### **ZOOM AND ADJUSTMENT FEATURES**

View your creations in crisp, vivid color and watch them become larger than life with the zoom function of up to 800% within My Design Center, and up to 200% in other modes. Easily adjust your design by rotating in 0.1 degree increments.

### ENHANCED LED LIGHTING

Now more brilliant than ever before! The powerful, high-color LED lighting keeps your workspace bright, with less glare and shadows, making it easy on your eyes. Regulate the brightness between five settings, including an "off" mode to help find your ideal level.



## EXPANSIVE WORKSPACE AND EMBROIDERY AREA

#### 65 SQUARE INCHES OF WORKSPACE - 13.1" NEEDLE TO ARM

Achieve the unimaginable with 65 square inches of workspace. Projects of any size are easily managed. Our largest 13.1" needle to arm is a dream for any quilter with the ability to accommodate a rolled king-sized quilt!

#### LARGE 10 5/8" X 16" FRAME

Make your projects larger than life with the 10 5/8" x 16" frame, the largest that Brother currently offers. This extra-large frame has efficient rubber plates on both sides of the inner frame to hold fabric securely, plus a Spring Lever Release makes it easy on your hands when hooping fabric.



**Camera Detecting Buttonhole Feature** Detect the button to create the correct size buttonhole up to 47mm. Use the stabilizing plate with stretchy or thin fabrics for beautiful buttonhole results.

**Revolutionary StitchVision Technology** An intelligent projection of light for virtually perfect stitch placement and more precise previews.

**192 Built-in Embroidery Designs** Featuring Disney • Pixar characters.



**One Action Needle Plate** Allows for quick needle plate changes without the use of a screwdriver. No need to remove your extension table, embroidery unit or accessory tray.

Jo

Powerful LED Lighting Clear, bright and adjustable for perfect clarity and less shading.

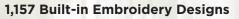
**Non-Reflective Matte Finish** Scratch-resistant surface helps to reduce glare and allows smooth fabric feeding.

Enhanced InnovEye Plus Technology Up to 4x larger viewing area and faster scanning than prior models.



Large 10 5/8" x 16" Frame With Spring Lever Release.

Adjustable Presser Foot Knee Lifter Adjust the lever in three angles for ideal sewing position. Adjust the presser foot in four different heights.



**670 Decorative Stitches** Including 10 Disney sewing stitches.

1- 1

1+

Ĥ

QG



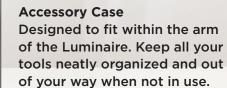
# I.

6.182 00

#### **Dual King Spool Thread Stand**

Open the top cover to easily attach the included magnetic stand. This space saving innovative stand helps ensure proper thread delivery, and also helps prevent broken and distorted stitches and uneven tension.

**Bobbin Winding with 5 Different Levels** Convenient way to set the bobbin to fill up to one of the 5 settings.



Large 10.1" Capacitive Touch Screen Works like a tablet with familiar scrolling, pinching and sliding.

#### Wireless LAN Compatibility\*

Allows you to wirelessly send and receive embroidery stitch data between your PC and the Luminaire.

\*PE-DESIGN 11 Software required. Additional purchase required.

brother

ît

UM I MAIRE Innoris XP1

- So

as y

**65 SQUARE INCHES OF WORKSPACE** 

1 17 1 1 18 1 1 1 19 1 1 1 10 1 1 1 111 1 1 1121

4


## ENHANCED INNOVEYE PLUS TECHNOLOGY -WIDER VIEW AND FASTER SCANNING IN HIGH RESOLUTION

It's like having a built-in camera and scanner! The ability to scan the entire embroidery area provides virtually endless creative options and helps ensure that all your projects are perfect.

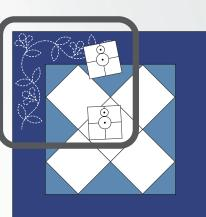


The InnovEye Plus Technology has been enhanced to give you an even more precise and accurate experience. The camera viewing area now scans your embroidery area up to 400% wider than before.

InnovEye Plus Technology has faster scanning speeds than prior models, so you can spend more time creating, and less time waiting.



LIVE MAGNIFIED IMAGE WITH UP-CLOSE VIEWER



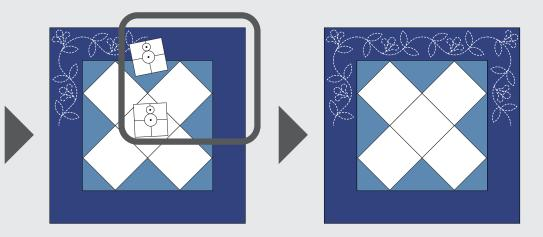
#### SNOWMAN EMBROIDERY POSITIONING MARKER

Pair with InnovEye Plus Technology to automatically position the design for precise embroidery placement. Choose from 9 options for alignment of embroidery designs.

#### **AUTO-SPLIT OF LARGE QUILTING SASHES**

Using the Snowman Embroidery Positioning Marker, now you can easily connect your patterns for beautiful quilt block borders. Choose from 10 built-in motifs.

WITH THE STICKER IN PLACE, **REHOOP THE FABRIC TO SEW** THE 2<sup>ND</sup> PATTERN





#### CAMERA-DETECTING BUTTONHOLE FEATURE

Need to create a buttonhole for a shirt, jacket or blouse? The InnovEye Plus Technology can detect the button and automatically determine what size buttonhole to make! And with the innovative stabilizer plates, twisting or stretching of the fabric is eliminated.

## MY DESIGN CENTER – MAKE YOUR PROJECTS UNIQUE

My Design Center integrates with our industry-first InnovEye Plus Technology to offer design capabilities at your fingertips, all without a PC. There are so many ways to create custom personal works of art - and a really fun way to create embroidery!

Draw or doodle directly on the LCD display and watch it spring to life in the large drawing area. Or, use the industry-first ScanImation Scanning Frame to scan drawings, line art, handwriting, or printed clip art and have it transformed into embroidery data. Or, import a JPEG using the USB port, and watch in amazement as the image is turned into stitch data using just the machine.

CREATE Custom 1. Scan it Works brother 2. Convert it 3. Embroider it of Art ( · · ( + · · · ) • 14.07 (2. 3.

Adding a creative and supple ripple effect to your embroidery design just got simpler. The advanced Echo Quilting feature allows you to surround any embroidery design with beautiful echo stitches that can enhance any project. The echo designs follow the contour of the design. The echo lines spacing can also be adjusted.

#### OUTLINE RECOGNITION FOR STIPPLE AND FILL PATTERNS

Accurately stipple anywhere on any project. Add stippling or fill to any embroidery design, whether built-in or imported. Import your new outline, choose from 30 built-in decorative fill patterns, including 15 new designs, or select stipple stitch and the machine does the rest. You can even add multiple fills to separate sections. Plus, with the enhanced preview mode, see both the scanned design and selected stippling.

#### **INSIDE & OUTSIDE AUTO STIPPLE AND FILL PATTERN**

Use the built-in library of shapes to add interesting detail to any project. You can even combine shapes and apply inside or outside stippling. And now you can choose decorative fill patterns with separate stitch settings to create unique designs. Includes 60 closed and 30 open shapes and 12 new lines with flipping capability!

#### CUSTOM DRAW STIPPLING

Use the ScanImation Scanning Frame or draw directly on the LCD display to create your own unique patterns. Get the look of complicated freehand stippling without the use of software or stitch regulation!

#### **TRAPUNTO-LIKE EMBROIDERY**

Easily create Trapunto-like projects using the save outline feature. The last 20 outlines are saved.

#### ECHO QUILTING



## OVER 1,100 BEAUTIFUL EMBROIDERY DESIGNS

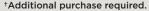
Disnep

Let your imagination and creativity run wild with the extensive library of over 1,100 built-in embroidery designs, including Disney, Anna Aldmon, Zundt, Zentangle and Pierre Joseph Redouté.

#### **DISNEY IS IN OUR DNA**

The Luminaire has the magic of 192 Disney embroidery designs built right in. Plus, get exclusive access to a constant parade of Disney and Disney•Pixar embroidery designs through the iBroidery.com Download Center.<sup>†</sup>

> 192 Built-in Disney Embroidery Designs



#### FAST EMBROIDERY COMPLETION SPEEDS

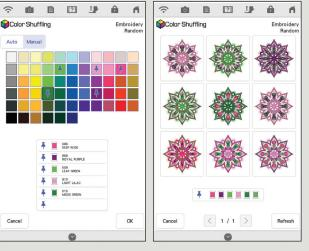
Enjoy embroidery speeds comparable to a 10-needle embroidery machine with speeds up to 1,050 stitches per minute.

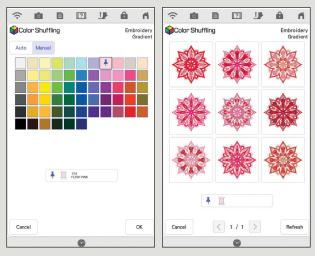
#### ENHANCED THREAD COLOR PALETTES

Our already generous thread color palette has been enhanced with the addition of Iris, Floriani, Simplicity, and Polyfast brands.

#### COLOR SHUFFLING 3 FUNCTION FOR EVEN MORE COLOR POSSIBILITIES

Love a certain color scheme? Not sure how to combine colors? Use the pin function in Random and Gradient modes to ensure your favorite colors are included in your shuffle. Now, enjoy even more options with our enhanced color palettes.





Random Mode

**Gradient Mode** 

## ACCESSORIES TO ENHANCE YOUR LUMINAIRE EXPERIENCE Each accessory has been carefully chosen to give you the best tools to complete your projects. Plus, we offer a range of optional accessories you can choose from to enhance your experience even more. **INCLUDED ACCESSORIES:** FOUR FRAMES, INCLUDING OUR LARGEST FRAME TO DATE Embroider monograms and other small designs with the 4" x 4" frame. Use the 5" x 7" frame for clothing embellishment or choose the 9.5" x 9.5" hoop for guilts and jacket backs. Accommodate your largest designs on the 10 5/8" x 16" frame our largest frame to date. **14 DIFFERENT SEWING & EMBROIDERY FEET** Choose from a wide array of feet, including a free-motion guilting "C" foot, a free-motion echo guilting "E" foot and a 1/4" piecing foot for effortless guilting. Plus, the included industry-first camera detecting buttonhole foot can detect the button and automatically determine what size buttonhole to make. STRAIGHT STITCH NEEDLE PLATE Easily and guickly switch your needle plate for sewing or guilting with a simple press of a lever - no screwdriver needed. ACCESSORY CASE Designed to fit within the arm of the Luminaire, the accessory case will keep all your tools neatly organized and out of your way when not in use. **DUAL KING SPOOL THREAD STAND**

Open the top cover to easily attach the included magnetic Dual King Spool Thread Stand. This space-saving innovative spool thread stand helps ensure proper thread delivery and also helps prevent broken and distorted stitches and uneven tension.

#### ADJUSTABLE PRESSER FOOT KNEE LIFTER

Adjust the lever in three angles for your ideal sewing position. Adjust the presser foot in four different heights.

#### **PE-DESIGN 11 and PE-DESIGN 11 UPGRADE**

• Enable wireless LAN connectivity between your PC and Luminaire to send embroidery designs back and forth wirelessly

• PE-DESIGN 10 owners can purchase PE-DESIGN 11 Upgrade for more quilting features, improved user interface, enhanced PhotoStitch capabilities, and all the features of PE-DESIGN 11

#### DISNEY CLASSIC EMBROIDERY THREAD KIT

#### SCANNCUT DX INNOV-ÍS EDITION

HOME AND HOBBY CUTTING MACHINE

• New PES/PHC data readability with stitch data conversion to utilize existing PES/PHC files

\*Material compatibility may vary. Always perform a trial/test cut to confirm a successful cut.

#### **OPTIONAL ACCESSORIES:**

#### PERSONAL EMBROIDERY AND SEWING DIGITIZING SOFTWARE

• Echo guilting, enhanced image tracing, round and flexible fill stitches

(PEDESIGN11 AND SAVRPED11)

• 24 spools containing 1,100 yards of 100% polyester, color fast, high shine, mini-king threads

• Save \$15 at iBroidery.com with an enclosed coupon (ETPDISCL24)

• Industry-first blade sensor technology which detects the thickness of the material

• New auto blades cut a wide-variety of materials\* like foam and felt, virtually effortlessly

 Redesigned, guieter mechanism for DIY anytime, day or night

#### LUMINAIRE ROLLING BAG SET

- Two-piece rolling bag set with 360-degree wheels and a telescopic handle
- Embroidery arm bag safely stores the machine's arm when not in use
- Zippered compartments to hold embroidery hoops, notions and other supplies
- Soft-sided accessory bag and dust cover are also included

(SASEBXP1)

#### WIDE EXTENSION TABLE

- 26" W x 16" D extension table for large sewing and quilting projects
- Features adjustable table legs and an on-board ruler (SAWTXP1)



#### **GENERAL FEATURES**

- 1. 13.1" needle to arm, and 5" height from sewing bed to top of machine arm
- 2. Almost 13" of full-spectrum lighting around the needle, with five adjustable settings
- 3. Automatic needle threading system
- 4. Separate bobbin winder system with adjustable bobbin winding speed
- 5. 5-level adjustable bobbin winding thread amount
- 6. InnovEye Plus Technology
- 7. 4x larger viewing area and faster scanning in high resolution
- 8. Foldable 2-thread spool stand magnetically attaches to the top cover
- 9. One action needle plate with enhanced guidelines
- 10. Convenient compartment for storing needle plate, on the sewing unit
- 11. Quiet operation during sewing and embroidery
- 12. Wireless LAN compatibility with PE-DESIGN 11 allows you to wirelessly send and receive embroidery stitch data between your PC and the Luminaire
- Dual purpose stylus, to select options on the LCD screen as well as interact with icons displayed on fabric by the projector
- 14. Automatic thread tension
- 15. Automatic thread cutter
- 16. Textured surfaces on the machine bed area and embroidery unit reduce glare and enable smooth fabric feeding
- 17. Presser foot lever in convenient location

#### MY DESIGN CENTER

- 18. Draw directly on the large LCD display to
- create embroidery
- 19. ScanImation Scanning Frame
- 20. Line art scan and embroidery 21. Ability to scan a drawing or JPEG file for embroidery
- 21. Additing to scan a drawing or JPEG file for <u>22. 60 closed shapes and 3</u>0 open shapes
- 23. 30 decorative fill patterns
- 24. 17 line styles with flipping capability, including E and V appliqué stitches
- 25. Scan and stipple for decorative fills
- 26. Recognize embroidery outline from embroidery
- mode and save up to 20 shapes
- 27. Trapunto-like effects
- 28. Up to 800% zoom with an easy pan tool
- 29. Flip design horizontally
- 30. Includes "undo" feature, with added "redo" capability

at your side

#### EMBROIDERY FEATURES

- 31. InnovEye Plus Technology and Snowman Embroidery Positioning Marker for precise positioning
- 32. Camera scanning in "fine" and "standard" modes, with higher scanning speed than previous machines
- 33. Projector to preview the selected pattern position on the hooped fabric
- 34. Projector feature to preview needle drop position in a projected "T" shape with 3 color choices
- 35. Enhanced AccuTrac embroidery system for better embroidery arm support in both horizontal and vertical directions
- Brushless motor for the embroidery unit to provide powerful, quiet and controlled operation with beautiful embroidery output
- 37. Large 10 5/8" x 16" embroidery area
- 38. Embroider up to 1,050 stitches per minute, with faster completion speed than previous machines
- 39. More than 1,100 built-in embroidery designs, including 192 Disney•Pixar characters
- 40. 24 built-in fonts: 22 Alphabet, 2 Cyrillic
- Simplified user interface for text input and editing, with various editing capabilities such as curving, arraying, and space adjustment
- 42. Go forward or backward up to 1,000 stitches, or by choosing a desired point on the progress bar
- 43. Thread sensors for upper and lower threads44. Jump stitch thread trimming with thread wiper
- 45. Enhanced embroidery thread palettes include expanded brand and color choices when reading embroidery data
- and customizing the color further 46. Embroidery drag and drop feature for selecting and
- positioning designs
  47. Easy on-screen handles for digitally resizing and
- rotating designs
- 48. Up to 200% zoom-in preview window, with a convenient pan tool to quickly access the desired area
- 49. On-screen auto density adjustment (stitch to block) 50. Color Shuffling 3 function, which can choose one
- Solution, which can choose on thread brand that has more color variations
   No-fuss stippling in embroidery edit
- 52. Echo quilting button to add echo lines around the
- embroidery motif 53. Thumbnail sizes (large, medium, and small) are adjustable with tablet-like pinch-in and pinch-out
- functionality
- 54. Direct touch button for color change on the screen
- 55. Resume function
- 56. Hoop size and grid options can be adjusted separately

For more information, call 1-800-4-A-BROTHER or visit www.TheLuminaireXP1byBrother.com

f 🎔 🖻 🗿 🖗 /brothersews

images are for illustrative purposes only. All specifications subject to change. ©2018 Brother International Corporation. ©Disney.

- 57. Direct touch button for embroidery order
- 58. Automatic frame detection59. Selectable thread brand when reading built-in designs or external designs
- 60. Progress bar to recognize current position in the active task
- 61. Auto split of quilt block sashes function with 10 built-in designs
- 62. Redo and undo operation up to 10 times in embroidery editing
- 63. Intuitive information key to see thread list before selecting pattern

#### SEWING FEATURES

- 64. Projector that shows adjustable single and double guidelines.
- 65. Projector that displays gridlines with adjustable intervals
- 66. Projector shows stitch image on fabric with width, length, and left/right shift adjustment icons
- 67. Stitch image projected onto fabric will change to match stitch design previewed on LCD screen
- 68. '+' icon to choose to connect an additional stitch design, or to refresh your stitch design.
- 69. MuVit Digital Dual Feed System with included general foot (also compatible with various additional feet)
- 70. My Custom Stitch feature to combine and edit custom stitches and 185 built-in sample stitches
- 71. Automatic Height Adjuster (AHA) feature for automatic presser foot pressure
- 72. Reinforcement stitch
- 73. Virtual Stitch Preview with InnovEye Plus Technology
- 74. Lightning-quick pivoting functionality, with customizable
- foot height
- 75. Sew without thread for paper punching
- 76. Square feeding system with powerful and long feed dogs
  77. Large adjustable knee lifter. Adjust the lever in three angles for our ideal sewing position.
- Flexible presser foot height-stop with the included knee lifter. Adjust the Presser Foot in four different heights.
- 79. Needle plate detector for safe operation
- 80. Ruler design with zero mark at the needle
- 81. 151 utility stitches
- 82. 670 decorative stitches, including 10 Disney sewing stitches
- 83. Sew up to 1,050 stitches per minute
- 84. Free-motion mode automatically adjusts the foot height
- 85. Automatic feed dog drop
- 86. Large size one-step buttonhole, up to 47 mm

- 87. Camera detection buttonhole foot
- 88. Adjustable buttonhole slit length
- 89. Flexible size change for most of the built-in stitches
- 90. Basting stitch with N foot and free-motion technique 91. Easily accessible screen options for needle up/down,
- and pivot

92. Large and clear 10.1" built-in HD LCD display, with

93. More than 16 million possible colors with no color

95. Realistic preview of selected stitches and patterns

94. Select embroidery designs and sewing stitches on the

96. Fast on-screen design rendering than previous models

97. Over 30 instructional videos are available, either built-in

tablet-like operation, including pinch-in and pinch-out

#### LCD DISPLAY FEATURES

shifting on LCD

tablet-like display

or through program update

SOFTWARE FEATURES

(through program update)

102. Operational sounds in 5 levels

ACCESSORY FEATURES

BES 4 Wireless Upgrade Kit

within 13.1" arm of machine

control of select sewing functions

SD card compatibility

optional mouse

103. 12 built-in languages

98. Built-in PDF view of instructional manuals

99. 2 high-speed 2.0 ports for design transfer and

101. Optional external USB embroidery card reader

104. Higher power CPU than previous models

100. Customizable USB mouse pointer function with an

105. Compatible with BES 4 Dream Edition Embroidery

an easy lever, 9.5" x 9.5", 5" x 7" and 4" x 4"

107. 14 accessory feet, including 3 free-motion quilting feet

and 1 piecing foot to fit within 13.1" arm of machine

108. High-quality accessory box with 3 trays for storage,

109. New straight stitch needle plate with angled lines for

110. Optional multifunction foot controller for hands-free

HADFBXP1

piecing placement and straight stitch foot

Lettering Software, BES 4 Power Pack Add-Ons and the

106. Includes four sizes of embroidery frames: 10.5"/8" x 16" with

functionality, flick, and slide scrolling