LUXURY IN EVERY DETAIL

THE DREAM MACHINE 2



brother



LUXURY FEATURES INCLUDE:



NEW wi-Fi CAPABILITY Now, you can effortlessly transfer designs from your PC or tablet without cables or memory sticks.



LCD SCREEN Large 10.1" built-in high definition LCD display – 23% larger than previous Brother screens.



56 SQUARE INCHES OF WORKSPACE Our largest needle to arm is a dream for any quilter, with the ability to accommodate a rolled king-sized quilt! 11.25" needle to arm!



INNOVEYE® 2 TECHNOLOGY It's like having a built-in camera and scanner.



ENHANCED MY DESIGN CENTER for even more creativity.

The newest improvements have the machine recognize embroidery that has already been completed. Background fills of many choices, and stitch attributes can be generated to fill the hoop.

Already own THE Dream Machine Innov-is XV8500D? No worries! Ask your Brother Dealer about the available upgrade to receive all the great new features found in THE Dream Machine 2.

NEW

GO WIRELESS WITH OUR NEW BES® 4 DREAM EDITION SOFTWARE AND BES® WIRELESS UPGRADE KIT

BES®4 Dream Edition is a **full-featured lettering**, **monogramming and customization PC software program** PLUS a free wireless upgrade kit and access to a free cloud-based application for storage and basic on-the-go editing capabilities.

CONNECT WIRELESSLY

- Create beautiful lettering and monogramming on your PC or tablet
- Transfer designs from your PC or tablet to THE Dream Machine 2
- Transfer designs from your PC or tablet to BES® Cloud to access while on-the-go

EDIT AND STORE DESIGNS ON-THE-GO

- Access to BES® Cloud, a free cloud-based software
- No subscription required
- Edit on-the-go from your PC or tablet
- Save designs using the free storage
- Send designs wirelessly to your machine

BES®4 DREAM EDITION LETTERING, MONOGRAMMING AND EMBROIDERY SOFTWARE



840+ EMBROIDERY DESIGNS, INCLUDING 101 NEW DESIGNS

- Wide variety of new professionally digitized designs to customize, from elegant to sporty
- Add decorative frames to monograms or other designs
- Use the monogram décors as small accent designs to enhance your embroidery projects



ENHANCED DESIGN CUSTOMIZING AND EDITING

- Create Word Collage lettering artwork by selecting a predefined shape and typing in words, and BES®4 will randomly generate lettering in the artwork
- Merge multiple designs onto a design page and add text for a finished embroidery design
- New horizontal and vertical distribute tools evenly space designs on the design page



199 PRE-DIGITIZED FONTS, INCLUDING 9 NEW FONTS

 Create unique and personalized embroidery with lettering, including our split letter designs



SCANNCUT COMPATIBLE

- Import and export ScanNCut FCM files to create appliqués
- Convert cut files into embroidery files for your machine



- Full BES® for PC Software
- Wireless Card USB Adapter
- FREE Access to BES® Cloud with Storage



840+
EMBROIDERY
DESIGNS

199
PRE-DIGITIZED FONTS

((•))
WIRELESS
UPGRADE





LARGE BUILT-IN HIGH DEFINITION LCD DISPLAY

B 2 40 A A



BUILT-IN TUTORIAL VIDEOS

Built-in HD tutorials make learning easy! View over 40 tutorial videos directly on the high-definition LCD display, or stream your own creations using the industry standard MP4 format.

THE DREAM MACHINE 2

FEATURES

8.5" QUATTRO 3 **V-SERIES**

ZOOM AND ADJUSTMENT than life with the new zoom function of up to 800% within My Design Center, and up to 200% in other modes. Easily adjust your design by rotating in 0.1 degree increments.


View your creations in crisp, vivid color and watch them become larger

Larger, more defined crystal clear icons, color navigation, scrolling menu and the ability to view your design properties in preview mode.

USER INTERFACE



56 SQUARE INCHES OF WORKSPACE - 11.25" NEEDLE TO ARM



14" x 9.5" STABILITY PLUS™ FRAME

Make your projects larger than life with our largest and strongest embroidery frame yet. With the addition of aluminum, rubber gasket and ribbed corners, our improved embroidery frame offers less slippage for better stitch results.

NEW 9.5" x 9.5" Embroidery Frame

Our NEW 9.5" x 9.5" included embroidery frame is the perfect size for quilt squares, jacket backs and cushions. Also made with aluminum, the rubber gasket and ribbed corners.

ACCUTRAC™ EMBROIDERY SYSTEM

Engineered for superior stitch quality. Bask in the pleasure of even more precise, high quality embroidery with our most advanced AccuTrac™ embroidery system. Created and used in our multi-needle PR machine, it provides better embroidery arm support, reduces bounce, provides better stitch quality, as well as sophisticated mechanical changes for the smoothest frame control to date.



23% LARGER THAN PREVIOUS MODELS

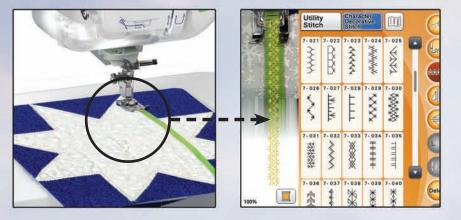


FIRST INNOVEYE® 2 TECHNOLOGY FOR PRECISE POSITIONING



IT'S LIKE HAVING A BUILT-IN CAMERA AND SCANNER

This industry-first technology gives you a live and up-close view of the needle area for the most precise positioning ever. The ability to scan the entire embroidery area provides virtually endless creative options and helps ensure that all of your projects are perfect.



VIRTUAL STITCH PREVIEW™ AND WIDTH ADJUSTMENT

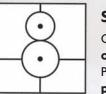
See your desired stitch superimposed on your project, giving you the ability to adjust your stitch width or placement. Seeing is believing!

EDGE SEWING

Using InnovEye® 2 Technology, easily measure the width from the edge of the fabric to the stitching line, and set for edge sewing. The InnovEye® 2 Technology recognizes the edge of the fabric to give you a clean, even seam. The automatic edge sewing provides a perfect seam virtually every time and aids in sewing 1/4" quilt seam allowances.

WITH INNOVEYE® 2 TECHNOLOGY, PRECISE ALIGNMENT OF DESIGNS IS EASIER THAN EVER

Perfectly place your design exactly where you want it every time. Just scan your fabric or garment, preview your design on screen, and you're ready to stitch.

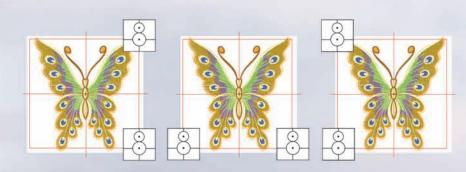


SNOWMAN® EMBROIDERY POSITIONING MARKER

Our beloved Snowman® Embroidery Positioning Marker offers 9 options for alignment of embroidery designs. Pair with InnovEye® 2 Technology to automatically position the design for precise embroidery placement.

DESIGN CONNECTION BY INNOVEYE® 2 TECHNOLOGY

Thanks to InnovEye® 2 Technology, embroidery design connection is easy and more precise. Combined with the Snowman® Embroidery Positioning Marker, you can reposition your design many times in many directions. Perfect for aligning designs for borders and quilt blocks.



9 OPTIONS FOR **ALIGNMENT OF DESIGNS USING THE SNOWMAN®**





FIRST MY DESIGN CENTER MAKE YOUR PROJECTS UNIQUE!

My Design Center integrates with our industry-first InnovEye® 2 Technology to offer new design capabilities at your fingertips, all without a PC. Draw or doodle directly on the LCD display and watch it spring to life in the large drawing area. Or, use the industry-first scanning frame to scan line art, handwriting or printed clip art and have it transformed into embroidery data. Plus, enjoy many new enhancements to My Design Center, including automatic outline recognition and new decorative fill patterns so that you can add detail to any project. There are so many ways to create custom personal works of art!

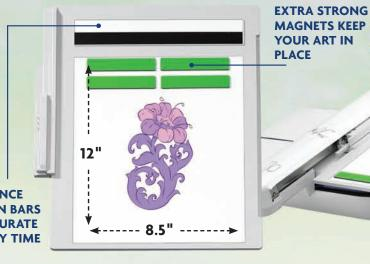
> **SCANIMATION™ SCANNING FRAME**

SCANIMATION™ SCANNING FRAME AND TECHNOLOGY

The industry's first scanning frame that works directly on your machine. Using InnovEye® 2 Technology and our state-of-the-art scanning frame, you can scan drawings and printed clip art directly into My Design Center.

> 1 B 2 40 6 A E 1 138 X 1 M X 1 M

WHITE BALANCE **CALIBRATION BARS ENSURE ACCURATE COLOR EVERY TIME**





DRAW DIRECTLY ON THE LCD DISPLAY

Use the included stylus to draw directly on the LCD display and see your designs or handwriting instantly spring to life in the large drawing area. No more tablet needed.



BUILT-IN USB PORTS

High-speed 2.0 ports to import JPEG images using any standard storage media, and then easily turn them into embroidery data.









LINE ART SCAN AND EMBROIDER

Use the industry-first InnovEye® 2 Technology to scan handwriting or line art on the industry-first ScanImation™ Scanning Frame, and then watch as they are transformed into unique embroidery designs.



- 1. Scan it
- 2. Convert it
- 3.) Embroider it





FIRST MY DESIGN CENTER TURN JUST ABOUT ANYTHING

INTO EMBROIDERY DATA

NO PC OR SOFTWARE NEEDED

ILLUSTRATION SCAN & EMBROIDER

Use the industry-first InnovEye® 2 Technology to scan an image or illustration on the industry-first ScanImation™ Scanning Frame. Or, import a JPEG using the USB port, and watch in amazement as the image is turned into stitch data using just the machine.





MY DESIGN CENTER AUTOMATICALLY **CONVERTS THE FILE** INTO EMBROIDERY DATA, SIZE AND ANGLE INFORMATION IS DISPLAYED.

CREATE BEAUTIFUL PROJECTS BY COMBINING ALL OF THE AMAZING **FEATURES IN MY DESIGN CENTER.**



FIRST MY DESIGN CENTER STIPPLE & FREEHAND WITH EASE

NO PC OR SOFTWARE NEEDED



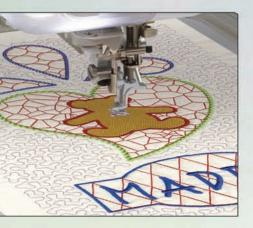
NEW OUTLINE RECOGNITION FOR STIPPLE AND FILL PATTERNS

Accurately stipple anywhere on any project. Add stippling or fill to any embroidery design, whether built-in or imported. Import your saved outline, choose from 10 new built-in decorative fill patterns or stipple stitch and the machine does the rest. The enhanced preview mode allows you to see both the scanned design and selected stippling or fill pattern before you begin to stitch.

CUSTOM DRAW STIPPLING

Use the industry-first ScanImation™ Scanning Frame or draw directly on the LCD display to create your own unique patterns. Get the look of complicated freehand stippling without the use of software or stitch regulation!





NEW INSIDE & OUTSIDE AUTO STIPPLE AND FILL PATTERN

Use the built-in library of shapes to add interesting detail to any project. You can even combine shapes and apply inside or outside stippling. And now you can choose decorative fill patterns with separate stitch settings to create unique designs. Includes 30 new closed shapes, 30 new open **shapes, and 2 new line options** - candlewicking and diamond!

NEW TRAPUNTO-LIKE EMBROIDERY

Easily create Trapunto-like projects using the new save outline feature. The last 6 outlines are saved.




FIRST PERFECT PRECISION HAS NEVER BEEN EASIER



V-SONIC™ PEN PAL FOR SEWING & EMBROIDERY

The V-Sonic[™] Pen Pal system uses ultrasonic technology to allow you to control several functions right on your fabric, so you can reduce the need to look away from your project. When sewing, easily make adjustments to needle position, set stitch width and position, select sewing end point, and set laser guide position. When embroidering, easily adjust the design if the fabric has been hooped crooked.



DROPLIGHT™ LED EMBROIDERY **POSITIONING MARKER**

Trying to guess where to drop the needle is a nightmare of the past! Use the embroidery foot with LED pointer to easily see your needle drop **position** – critical for embroidery. You can check the embroidery field easily with the trial key and the LED pointer. Also helpful while using the stitch forward and backward keys.



SEW STRAIGHT™ 2 LASER VISION GUIDE

Sewing straight has never been easier with the built-in laser guide. Now it's even easier with the **bright laser line** for easier viewing on darker fabrics, and a wide range that extends up to 19mm. With double the brightness and manual adjustment, you will be able to see this guideline on virtually any fabric you can imagine.



COUCHING TECHNIQUE AND MUVIT™

DIGITAL DUAL FEED SYSTEM

allows you to add cording techniques

The **couching foot** with MuVit™

to your projects.

COLOR SHUFFLING™ 2 **FUNCTION FOR EVEN MORE** MUVIT™ DIGITAL DUAL **COLOR POSSIBILITIES**

(. T & J COD 6

Love a certain color scheme? Not sure how to combine colors? Use the pin function in Random and Gradient modes to ensure your favorite colors are included in your shuffle.

a a 121 410 a A







RANDOM MODE

GRADIENT MODE

INNOVACHROME™ LED THREAD COLOR & MONITORING SYSTEM

No more babysitting your machine! Our revolutionary visual status system indicates when a thread color change is needed, what the next color is, as well as thread breakages and alerts.



SOLID BLUE





STITCHING RED



NEED BLUE FOR NEXT SECTION



STITCHING BLUE SECTION

SOLID BLUE FLASHING GREEN

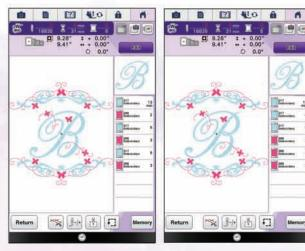


FINISHED





ENHANCED EMBROIDERY EDITING



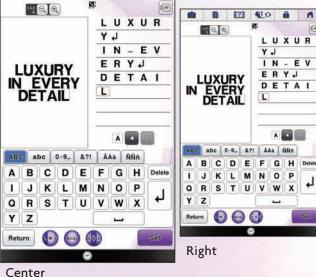


COLOR SORT

When combining designs, you can easily cut down on thread changes by having the machine sort the stitch order by color.

6 1 2 4Lo 6 LUXUR





a B 2 4Lo A A

MULTI-LINE TEXT INPUT AND ALIGNMENT

Easily embroider multi-line words, phrases and notes. Also allows for left, center and right alignment of text.







NEW NO-FUSS STIPPLING!

Easily add stippling around any embroidery design or shape in the Embroidery mode. The machine will recognize the outline of your design and automatically apply stippling. The margin and stippling size are adjustable.



NEW EASY APPLIOUÉ FEATURE

Instant pattern outline for easily creating appliqué. Now you can create multiple appliqués in one hoop!

NEW IMPROVED LETTER INPUT AND EDITING

Now you can easily insert or delete lettering and characters.

NEW MULTIPLE DESIGN TRANSFER

Copy multiple design files from your USB to the machine's memory at once.

NEW MULTIPLE DESIGN SELECTION

Makes editing multiple design creations easy.

NEW NEW ICONS

For showing Hoop Size, Distance from Design and Spacing of Stippling.

NEW GROUP AND UNGROUP

Easily group letters and designs to edit all at once.

NEW COMBINE BOBBIN WORK DESIGNS

Now you can combine Bobbin Work designs and the machine alerts you when a pattern is complete to change the bobbin to stitch the next design.



OVER 980 BEAUTIFUL EMBROIDERY DESIGNS

Including 20 new designs, and new one-point alphabet designs with 4 accent designs.









DISNEY IS IN OUR DNA

Only THE Dream Machine 2 has the magic of **166 Disney embroidery designs built right in.** Plus, get exclusive access to a constant parade of Disney and Disney•Pixar embroidery designs through the iBroidery.com Download Center.



OPTIONAL ACCESSORIES

SIMPLY APPLIQUÉ SOFTWARE CREATE CUSTOM APPLIQUÉS

Get professional results with the exceptional editing capabilities.

- 206+ built-in appliqué designs, 12 appliqué fonts
- 130+ built-in embroidery accent designs and 8 embroidery fonts
- Merge designs from other sources with the built-in designs and fonts
- ScanNCut compatible Design, embroider, and precision-cut your appliqués
- Compatible with most brands of embroidery machines and software (SABESSA)

SCANNCUT 2 CM650W CUTS APPLIQUÉ, FABRIC PIECES AND QUILT BLOCKS WITH EASE

- Large 4.85" color LCD touch screen display, now 30% larger than before
- Works in total harmony with embroidery machines when files contain appliqué stitch data
- Large 12" x 24" scanning and cutting area

PE-DESIGN® 10

THE NEXT STEP IN PERSONAL EMBROIDERY DESIGN

Expand your creative possibilities with this full-feature digitizing software.

- 130 built-in fonts and 1,000+ built-in designs
- Convenient USB-style software key
- Enhanced embroidery wizard, with the ability to see thumbnail previews of your designs in Windows® Explorer
- Superior quality PhotoStitch™ results with new feature enhancements (PEDESIGN10)

THE DREAM MACHINE ROLLING BAG SET

Custom two-piece set includes a rolling bag and an accessory bag. (SASEBXVPLUS)

Additional accessories are available from your Authorized Brother Dealer.





OVER 100 DREAMY FEATURES, PLUS WIRELESS UPGRADE

GENERAL FEATURES

- 1. 11.25" needle to arm
- 2. 5" height from sewing bed to top of machine arm
- 3. Full-spectrum LEDs which mimic natural daylight
- 4. Almost 10" of full-spectrum lighting around the needle
- 5. Adjustable LED lighting in 5 settings
- 6. Automatic needle threading system
- 7. Ergonomic large Start/Stop button
- 8. Separate bobbin winder system
- 9. Adjustable bobbin winding speed
- 10. InnovEye® 2 Technology
- 11. Up to 3x clearer camera resolution than prior models
- 12. Up to 2x faster scanning speed than prior models
- 13. Multi voltage capability
- 14. Extra high lift presser foot
- 15. Damper hinge cover
- 16. Ergonomic handle shape

MY DESIGN CENTER

- 17. Draw directly on the large LCD display to create embroidery
- 18. ScanImation™ Scanning Frame
- 19. Line art scan and embroidery
- 20. Drawing or JPEG scan and embroidery
- 21. 30 new closed shapes
- 22. 30 new open shapes
- 23. 10 new decorative fill patterns
- 24. 2 new line styles
- 25. Scan and stipple/decorative fills
- 26. Trapunto-like effects
- 27. Recognize embroidery outline from embroidery mode and save up to 6 shapes
- 28. Combine creations with pre-digitized and built-in designs and fonts
- 29. Stitch setting attributes
- 30. Customize lines and regions individually
- 31. Object size and degree information displayed
- 32. See scan image and stipple/decorative fill in preview mode
- 33. Up to 800% zoom in Edit window

EMBROIDERY FEATURES

- 34. InnovEye® 2 Technology and Snowman® Embroidery Positioning Marker for precise positioning
- 35. Snowman® Embroidery Positioning Marker offers 9 options
- 36. Embroidery Design Connect by InnovEye® 2 Technology
- 37. High background camera scanning

- 38. Camera scanning in 2 different modes Fine/Standard
- 39. Droplight™ LED Embroidery Positioning Marker
- 40. AccuTrac™embroidery system for better embroidery arm support
- 41. InnovaChrome™ LED Thread Color System
- 42. Large 9.5" x 14" embroidery area
- 43. Embroider up to 1.050 stitches per minute
- 44. 982 total built-in embroidery designs 45. 166 embroidery designs featuring Disney
- and Disnev•Pixar characters 46. 140 frame pattern combinations
- 47. 22 built-in fonts: 17 alphabets, 2 Cyrillic, 3 Japanese
- 48. New stronger frame design with better gripping surface
- 49. Curving text
- 50. Space reduction among embroidery alphabets
- 51. Automatic color sorting on border function
- 52. Go forward or backward up to 1.000 stitches
- 53. Embroidery background color adjusting feature
- 54. Monochrome embroidery for single color embellishment
- 55. Presser foot lever in convenient location
- 56. Automatic thread tension
- 57. Automatic needle threading system
- 58. Thread sensors for upper and lower threads
- 59. Thread wiper
- 60. Jump stitch thread trimming
- 61. Automatic thread cutter
- 62. Embroidery frame display
- 63. Embroidery thread palettes
- 64. Built-in alignment function for designs and borders
- 66. Pattern rotation in 0.1. 1. 10, or 90 degree increments
- 67. Embroidery drag and drop
- 68. On-screen handle for resizing and rotation
- 69. Up to 200% zoom in Preview window
- 70. Design combination
- 71. Embroidery Basting function
- 72. Flip design horizontally
- 73. On-screen auto density adjustment
- 74. Color Shuffling® 2 function
- 75. No-fuss stippling at embroidery edit
- 76. Insert letter at mid-point of text line
- 77. Input second line of text
- 78. Align Left, Center, Right
- 79. Grouping after line break
- 80. Edit single letter
- 81 Edit full line of text
- 82. 2 thumbnail sizes (L-S)
- 83. Advanced multiple design selection

- 84. Grouping of letters and designs
- 85. Combine bobbin work patterns
- 86. Direct touch button for color change
- 87 Resume function
- 88. Built-in Appliqué Creator
- 89. Create multiple appliqués in one hoop
- 90. Divided hoop size and grid options
- 91. Color Sort feature
- 92. Direct touch button for embroidery order
- 93. Automatic frame detection
- 94. Copy multiple files from your USB to the machine

SEWING FEATURES

- 95. Sew Straight™ 2 with bright laser and wide side range
- 96. Ultrasonic Sensor function to set the stitch position, width, length or laser guide position
- 97. MuVit[™] Digital Dual Feed System
- 98. Couching foot for use with MuVit™ Digital Dual Feed System
- 99. Multi-function foot controller for hands-free control of select sewing functions
- 100. My Custom Stitch™ feature with the ability to combine and edit custom and more than 40 built-in sample stitches
- 101. Automatic Height Adjuster™ (AHA®) feature for automatic presser foot pressure
- 102 Reinforcement stitch
- 103. Virtual Stitch Preview™ with InnovEve® 2 Technology
- 104. Edge sewing with InnovEve® 2 Technology
- 105. Lightning-quick pivoting functionality, with customizable foot height
- 106. Sew without thread for paper punching
- 107. Square feeding system with powerful and longer feed dogs
- 108. Large adjustable knee lifter with three positions
- 109. Needle plate detector for safe operation
- 110. Ruler design with zero mark at the needle
- 111. 149 utility stitches
- 112. 577 decorative stitches, including Vintage. Heirloom, and wide designs
- 113. 5 sewing fonts: 3 alphabet and 1 Cyrillic and 1 Japanese font
- 114. Sew up to 1.050 stitches per minute
- 115. Sew decorative stitches up to 710 stitches per minute
- 116. Free motion mode to automatically adjust the foot height
- 117. Automatic feed dog switching
- 118. Back-to-Beginning key

LCD DISPLAY FEATURES

119. Large 10.1" built-in HD LCD display - 23% larger than previous Brother screens

- 120. More than 16 million possible colors with no color shifting on LCD
- 121. MP4 replay function
- 122. Embroidery design and sewing stitch selection scroll bar for easier navigation
- 123. Adjustable display color for easy editing
- 124. Built-in screensavers with viewing adjustment options
- 125. Realistic preview of selected stitches and patterns
- 126. Faster on-screen design rendering
- 127. Personalized screensaver functionality
- 128. 44 built-in instructional videos

SOFTWARE FEATURES

- 129. 2 high-speed 2.0 ports for design transfer
- 130. 1 port for computer connectivity and future upgrades
- 131. SD card Compatibility
- 132. Customizable USB mouse pointer functions for an optional mouse
- 133. Optional external USB embroidery card reader
- 134. Easy-to-use screen layout
- 135. Adjustable sound in 5 levels
- 136. Larger internal memory capacity for embroidery and sewing stitches
- 137. 13 built-in languages
- 138. High-power CPU
- 139. Presser foot and needle changing key for safe operation
- 140. Screen lock
- 141. Time and date key
- 142. Eco mode 143. Shut-off supporting mode

ACCESSORY FEATURES

- 144. Includes BES®4 Dream Edition Software and BES Wireless Upgrade Kit
- 145. Includes 4 sizes of embroidery frames:
- 9.5" x 14". 8" x 12". 5" x 7" and 4" x 4" 146. Includes new 9.5" x 9.5" embroidery frame with rubber gasket and ribbed corners
- 147. 16 accessory feet included 148. Includes 3 free-motion quilting feet and 1 piecing foot
- 149. 2-spool thread stand 150. High-quality accessory box for storage within arm
- of machine
- 151. 3 removable accessory travs 152. Multi-function screwdriver
- 153. V-Sonic™ Pen Pal for sewing and embroidery
- 154. Straight stitch needle plate and straight stitch foot 155. Bobbin case for bobbin work sewing and embroidery





All images are for illustrative purposes only. All specifications subject to change. The Best Buy Seal and other licensed materials are registered certification marks and trademarks of Consumers Digest Communications, LLC, used under license. For award information visit ConsumersDigest.com. ©2016 Brother International Corporation. All rights reserved. ©Disney. ©Disney.