Selection of clinics and testing protocols

Wolfgang Uter

6 April 2016

Department of Medical Informatics, Biometry and Epidemiology Friedrich-Alexander-University Erlangen/Nürnberg, 91052 Erlangen, Germany

Contents

Clinical Samples

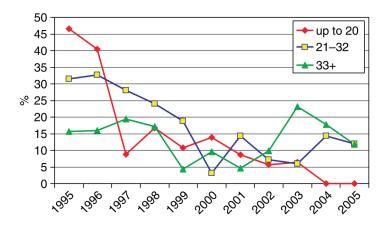
Patch Testing

Documentation

Clinical surveillance

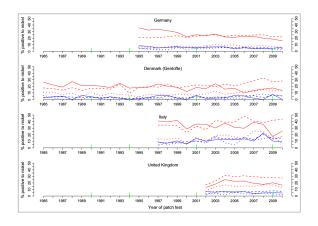
- Patient-based epidemiology is biased by default (morbidity-driven selection)
- Assuption: largely constant selection over mid-term, less between countries/departments
- ► This accepted, clinical surveillance has proven its value in several instances

GMTG in Germany



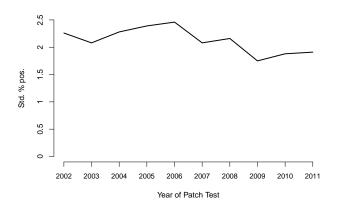
Contact Dermatitis 2006;55:54-56.

Nickel in 4 EU countries



Brit. J. Dermatol. 2013;169:854-858.

HICC in the IVDK



Contact Dermatitis. 2012 Jul;67(1):47-9.

... 2015: no further decrease

The patch test procedure

- ► The European Society of Contact Dermatitis (ESCD) patch test guideline¹ is applicable
- Consecutive ('unselected') patients
- Only 2 days exposure accepted
- ► Readings day (D)2 and D4 or D5 as minimum requirement

¹Contact Dermatitis 2015;73:195-221.

Technical detals

- ▶ Small (8 mm) Finn Chambers[®] on Scanpor[®] tape
- One source of patch test allergens, analytical control of stability and batch-to-batch variation
- Training rounds in standardisation of dosing and reading
- TrueVol [™] dispensers (?)

Eligible departments

- Only those providing general dermatological care
- ► At least > 400 patients per year per department to be recruited
- ▶ As far as possible, representative regions from the EU
- ▶ Preferred: more than 1 clinician reading reactions
- ► Ethical vetting in the responsibility of each department (?)

Online Documentation

- ▶ A secure study server will be set up at IMBE, representing electronically the CRF
- ► Each participating department will receive a log-in and a manual, explaining data entry
- Regular data back-up and extraction
- ightharpoonup Regular reporting (ightarrow lan)