

Restore Louisiana Homeowner Assistance Program Situation & Pipeline Report #56 August 25, 2018 – August 31, 2018 Rev #52

September 1, 2018



Table of Contents

Program Overview	1
Executive Summary	4
Key Program Statistics	
Low to Moderate Income (LMI), Senior Adults and Disabled Reported	7
LMI/Most Impacted Parish Data for Obligated/Disbursed Grants	8
Demographics for Submitted Applications	8
Housing Assistance Center Activity (HAC)	9
Call Center Activity	10
APPENDIX A	11
APPENDIX B	13
APPENDIX C	14
APPENDIX D	15
APPENDIX E	16
APPENDIX F	17
Glossary	18

List of Tables

Table 1: Outreach EventsTable 2: Homeowner Program SnapshotTable 3: Key Program Statistics	5
Table 4 & 5: Submitted Applications with LMI and Urgent Need Data	
Table 6: Submitted Applications with Senior Adult or Disabled Reported	
Table 7: Obligated/Disbursed Grants LMI/Most Impacted Data	8
Table 8: Submitted Applications by Race	8
Table 9: Housing Assistance Center Activity	9
Table 10: Call Center Activity	10
Table 11: Submitted Applications and Grants Offered by Louisiana House Districts	11
Table 12: Submitted Applications and Grants Offered by Louisiana Senate Districts	
Table 13: FEMA Verified Loss (FVL), Submitted Surveys and Submitted Applications by Parish	
Table 14: Grant Awards by Parish	

List of Figures

Figure 1: Requested Assistance	.15
Figure 2: Phase and Tiers	.16
Figure 3: Housing Assistance Centers	. 17



Program Overview

The Restore Louisiana Homeowner Assistance Program is dedicated to helping homeowners affected by the March and/or August 2016 floods repair and restore their damaged homes, or get reimbursed for work already completed. The funding for The Restore Louisiana Homeowner Assistance Program is allocated out of the Department of Housing and Urban Development's (HUD) Community Development Block Grant Disaster Recovery (CDBG-DR) Program. There is currently \$1.3 billion available for this program.

The Restore Louisiana Homeowner Assistance Program has been designed to serve homeowners in six phases. The State of Louisiana's Office of Community Development – Disaster Recovery Unit (OCD-DRU) structured the program in this manner in order to ensure that the limited federal funding is provided to homeowners in the greatest need. It also ensures that the rebuilding process is not slowed by federal environmental requirements.

The first step in the process was a brief survey that all homeowners affected by the 2016 floods must have completed. The purpose of this survey was to gather information about unmet needs related to the repair or reconstruction of flooded homes and responses to the survey were used to determine which phase of the program the homeowner was invited to apply for. The deadline to complete the homeowner survey was July 20, 2018. The program is unable to consider homeowners who did not submit a survey by the deadline.

ALL PHASES					
Must have major/severe home da	amage.				
PHASE I	PHASE II	PHASE III			
 Low-to-moderate income* Elderly or persons with disabilities Outside the floodplain 	 Low-to-moderate income* Elderly or persons with disabilities Inside the floodplain 	 Reside within one of the 10 most impacted or distressed parishes Outside the floodplain No priority due to income 			
PHASE IV	PHASE V	PHASE VI			
 Reside within one of the 10 most impacted or distressed parishes Inside the floodplain No priority due to income 	 All other disaster-declared parishes Inside and outside the floodplain No priority due to income 	 Reimbursement for homeowners who do not qualify under Phases I or II, who have completed the rebuilding process at the time they complete the application No priority due to income 			

Below is a brief explanation of the six phases that are currently funded.

* Household income is at or below 80% of an area's median income.



In addition, in order to be eligible for the Program, homeowners must meet all of the eligibility criteria listed below:

- Owner occupant at time of disaster event
- Damaged address was the applicant's primary residence at the time of disaster event
- Suffered damage as a result of the March or August 2016 Severe Storms and Flooding events
- Eligible structure as determined by program, including single family homes, duplexes, mobile homes and condominiums
- Located in one of 51 disaster declared parishes

For homeowners that do qualify and are eligible for assistance, they can choose one of three solutions based on their progress in the rebuilding process and their capacity to complete the work.

Solution 1 PROGRAM MANAGED	Solution 2 HOMEOWNER MANAGED	Solution 3 REIMBURSEMENT
 Program manages and completes construction process Homeowners do not select contractors or deal directly with the contractor The program's contractors will repair or reconstruct damaged properties Economy-grade materials/finishes only 	 Homeowners manage repair or reconstruction work Homeowners select contractors and deal directly with the contractor Program provides advisory services and monitoring Program provides assistance for economy-grade finishes only, but homeowners are allowed to pay the difference for higher grade materials/finishes 	 Homeowners who have completed partial or full repairs before applying to the assistance program may qualify for reimbursement of eligible expenses incurred before the application process or by September 8, 2018, whichever is sooner.



Below is an overview of the homeowner journey in the program, from initial survey to reimbursement and/or repair.





TAKE THE SURVEY


The survey was the first step in the process. Homeowners who submitted a survey and qualified for one of the six phases were invited to continue in the program.





ELIGIBILITY REVIEW

The Program will review the homeowner's application and supporting documentation to ensure that the information provided confirms that the homeowner meets the eligibility requirements for the program.



SIGN GRANT AWARD

Once a homeowner accepts their award, a program representative will reach out to discuss next steps which will depend on which solution is selected.



ENVIRONMENTAL REVIEW RECORD

The federally-required environmental review is the process of reviewing a project and its potential environmental impact to determine whether it meets federal, state, and local environmental standards. This review is conducted without appointment and from the road or right-of-way.





DAMAGE AND LEAD ASSESSMENT

During this scheduled appointment, inspectors will utilize industry-standard software to inspect the home, document completed work, and determine a scope of work for remaining repairs. Homes constructed before 1978 will receive a lead-based paint inspection. At least one homeowner must be present for all inspections.





REIMBURSEMENT/ REPAIR

Once the grant award is signed, if a homeowner is eligible for reimbursement, funding will be requested and a check will be mailed within 3-4 weeks. Funding for repairs will be disbursed in accordance with the signed grant award.



COMPLETE THE FORMAL APPLICATION

Qualified homeowners will be invited to complete the formal application. The application may be completed online, over the phone, or by scheduling an appointment at one of the Housing Assistance Centers. Homeowners will be required to provide supporting documentation.

REVIEW GRANT AWARD

Once eligibility has been determined, the homeowner will receive a grant award. The homeowner may request to speak to a case manager, accept the award, or appeal the award.



Executive Summary

- 43,511 environmental reviews have been completed, representing 99% of the 43,695 homeowners in Phases I VI.
- 43,614 homeowners have been invited to complete applications from Phase I VI. 34,245 (79%) homeowners have submitted their applications.
- 32,411 scopes of work have been completed, representing 95% of the 34,245 homeowners that have submitted their application.
- There have been a total of 13,910 Grant Awards offered to homeowners, amounting to \$471,867,761.02. Of those, 10,781 homeowners have acknowledged their grant agreements, obligating \$360,978,922.77.
- 4,499 homeowners have completed their housing rehabilitation/reconstruction.
- As of August 31, 2018, there were a total of 68,774 appointments held.
- 265,674 calls were completed by the call center. 172,364 of the completed calls were inbound calls and 93,310 of the completed calls were outbound calls.
- The Program has completed 4 outreach events for this reporting period. The following event is scheduled for the week of September 3 September 9, 2018:
 - 9/5: Multi-Agency Housing Panel Baton Rouge

Month	# of Events Hosted/ Participated In
May 2017	17
June 2017	15
July 2017	38
August 2017	26
September 2017	8
October 2017	15
November 2017	8
December 2017	4
January 2018	11
February 2018	10
March 2018	12
April 2018	7
May 2018	6
June 2018	17
July 2018	25
August 2018	29
Total	248

Table 1: Outreach Events



Table 2: Homeowner Program Snapshot

8/24/18 Surveys Recorded Submitted Surveys 53,729 Phase I - VI Subtotal 43,65 Duplicate Address 4,04 Not Currently In A Phase (mainly FEMA Minor) 6,00 Environmental Reviews 272 Environmental Reviews Available to Work 272 Environmental Reviews Completed 43,402 Scope of Work: Prospective/Completed 32,202 Applications In Process 1,074 Total Scope of Work Available to Work 1,074 Total Number of Invited Applications 43,522 Applications Not Submitted 4,063 Applications Not Submitted 4,063 Applications Not Submitted 4,063 Applications Not Submitted 4,063 Mapplications Available For Grant Determination 39,459 Pending Grant Determination 3,068 Grant Determination 7,630 Withdrawn By Applicant 4,954 Grant Awards Offered 13,770 Grant Awards Offered 13,770 Grant Awards Offered 13,770 Grant Awards Obligated 10,602 Solution	3	 4,050 4,050 5,985 184 43,511 1,081 32,411 43,614 	Percentage 81% 8% 11%	7/20/2018 deadline
Submitted Surveys53,729Phase I - VI Subtotal43,65Duplicate Address4,00Not Currently In A Phase (mainly FEMA Minor)6,00Environmental ReviewsEnvironmental Reviews Completed43,402Scope of Work: Prospective/Completed32,202Applications In Process43,522Total Scope of Work Completed43,522Applications Not Submitted4,063Applications Not Submitted4,063Applications Available For Grant Determination39,459Pending Grant Determination3,068Grant Determination7,630Withdrawn By Applicant4,954Grant Awards10,037Ineligible Determination13,770Grant Awards Offered13,770Grant Awards Offered13,770Grant Awards Obligated10,602Solution 2 Only1,18Solution 3 and 11,60Solution 3 and 25,40Disbursements9,050Solution 2 Only46	21 3 -23 -88 109 7 209 92 -242 334	43,695 4,050 5,985 184 43,511 1,081 32,411 43,614	81% 8%	7/20/2018 deadline
Phase I - VI Subtotal43,65Duplicate Address4,00Not Currently In A Phase (mainly FEMA Minor)6,00Environmental ReviewsEnvironmental Reviews CompletedScope of Work: Prospective/Completed43,402Scope of Work Prospective/Completed32,202Applications In Process1,074Total Scope of Work Completed43,522Applications In Process43,522Applications Not Submitted4,063Applications Not Submitted4,063Applications Not Submitted3,068Grant Determination3,068Grant Determination7,630Withdrawn By Applicant4,954Grant Awards10,037Grant Awards Offered13,770Grant Awards Offered13,770Grant Awards Offered50/ution 1 OnlySolution 3 Only2,16Solution 3 and 11,60Solution 3 and 25,40Disbursements9,050Solution 1 Only5Solution 2 Only46	21 3 -23 -88 109 7 209 92 -242 334	43,695 4,050 5,985 184 43,511 1,081 32,411 43,614	8%	7/20/2018 deadline
Duplicate Address4,04Not Currently In A Phase (mainly FEMA Minor)6,00Environmental ReviewsEnvironmental Reviews Available to Work272Environmental Reviews Completed43,402Scope of Work: Prospective/Completed32,202Scope of Work Available to Work1,074Total Scope of Work Completed32,202Applications In Process43,522Applications Not Submitted4,063Applications Not Submitted4,063Applications Not Submitted4,063Applications Available For Grant Determination39,459Pending Grant Determination3,068Grant Determinations2Zero Award10,037Ineligible Determination7,630Withdrawn By Applicant4,954Grant Awards Offered13,770Grant Awards Offered13,770Grant Awards Offered10,602Solution 1 Only25Solution 3 only2,15Solution 3 and 11,602Solution 3 and 25,402Disbursements9,050Solution 1 Only5Solution 1 Only5Solution 1 Only5Solution 2 Only46	3 -23 -88 109 7 209 92 -242 334	 4,050 5,985 184 43,511 1,081 32,411 43,614 	8%	
Not Currently In A Phase (mainly FEMA Minor)6,00Environmental ReviewsEnvironmental Reviews Available to Work272Environmental Reviews Completed43,402Scope of Work: Prospective/CompletedScope of Work Available to Work1,074Total Scope of Work Completed32,202Applications In Process43,522Applications Not Submitted4,063Applications Not Submitted4,063Applications Not Submitted30,688Grant Determination3,068Grant Determination7,630Withdrawn By Applicant4,954Grant Awards Offered13,770Grant Awards Offered10,037Ineligible Determination10,602Solution 1 Only25Solution 3 Only2,15Solution 3 Only2,15Solution 3 and 11,600Solution 3 and 25,400Disbursements9,050Solution 1 Only55Solution 2 Only460	-23 -88 109 7 209 92 -242 334	3 5,985 184 43,511 1,081 32,411 43,614		
Environmental ReviewsEnvironmental Reviews Available to Work272Environmental Reviews Completed43,402Scope of Work: Prospective/CompletedScope of Work Available to WorkScope of Work Available to Work1,074Total Scope of Work Completed32,202Applications In Process43,522Applications Not Submitted4,063Applications Not Submitted4,063Applications Available For Grant Determination39,459Pending Grant Determination3,068Grant Determinations2Zero Award10,037Ineligible Determination7,630Withdrawn By Applicant4,954Grant Awards Offered To Applicant13,770Grant Awards Offered13,770Grant Awards Obligated10,602Solution 1 Only25Solution 3 and 11,60Solution 3 and 25,40Disbursements9,050Total Disbursements9,050Solution 1 Only5Solution 2 Only46	-88 109 7 209 92 -242 334	184 43,511 1,081 32,411 43,614	11%	
Environmental Reviews Available to Work272Environmental Reviews Completed43,402Scope of Work: Prospective/Completed32,202Applications In Process32,202Total Number of Invited Applications43,522Applications Not Submitted4,063Applications Available For Grant Determination39,459Pending Grant Determination3,068Grant Determination7,630Withdrawn By Applicant4,954Grant Awards10,037Ineligible Determination7,630Withdrawn By Applicant13,770Grant Awards Offered13,770Grant Awards Offered13,770Grant Awards Obligated10,602Solution 1 Only25Solution 3 and 11,60Solution 3 and 25,40Disbursements9,050Solution 1 Only5Solution 2 Only46	109 7 209 92 -242 334	43,511 1,081 32,411 43,614		
Environmental Reviews Completed43,402Scope of Work: Prospective/Completed1,074Scope of Work Available to Work1,074Total Scope of Work Completed32,202Applications In Process43,522Applications Not Submitted4,063Applications Not Submitted4,063Applications Available For Grant Determination39,459Pending Grant Determination3,068Grant Determinations2ero AwardZero Award10,037Ineligible Determination7,630Withdrawn By Applicant4,954Grant Awards Offered To Applicant13,770Grant Awards Offered13,770Grant Awards Obligated10,602Solution 1 Only25Solution 3 and 11,60Solution 3 and 25,40Disbursements9,050Solution 2 Only46	109 7 209 92 -242 334	43,511 1,081 32,411 43,614		
Scope of Work: Prospective/CompletedScope of Work Available to Work1,074Total Scope of Work Completed32,202Applications In Process32,202Total Number of Invited Applications43,522Applications Not Submitted4,063Applications Available For Grant Determination39,459Pending Grant Determination3,068Grant Determinations2Zero Award10,037Ineligible Determination7,630Withdrawn By Applicant4,954Grant Awards Offered To Applicant13,770Grant Awards Offered13,770Grant Awards Offered10,602Solution 1 Only25Solution 3 and 11,60Solution 3 and 25,40Disbursements9,050Total Disbursements9,050Solution 2 Only46	7 209 92 -242 334	1,081 32,411 43,614		
Scope of Work Available to Work1,074Total Scope of Work Completed32,202Applications In Process32,202Total Number of Invited Applications43,522Applications Not Submitted4,063Applications Available For Grant Determination39,459Pending Grant Determination3,068Grant Determinations2Zero Award10,037Ineligible Determination7,630Withdrawn By Applicant4,954Grant Awards13,770Grant Awards Offered To Applicant13,770Grant Awards Offered13,770Grant Awards Obligated10,602Solution 1 Only25Solution 3 and 11,60Solution 3 and 25,40Disbursements9,050Total Disbursements9,050Solution 2 Only46	209 92 -242 334	32,411 43,614		
Total Scope of Work Completed32,202Applications In Process43,522Total Number of Invited Applications43,522Applications Not Submitted4,063Applications Available For Grant Determination39,459Pending Grant Determination3,068Grant Determinations10,037Ineligible Determination7,630Withdrawn By Applicant4,954Grant Awards13,770Grant Awards10,602Grant Awards Offered To Applicant13,770Grant Awards Offered13,770Grant Awards Obligated10,602Solution 1 Only25Solution 3 Only2,15Solution 3 and 11,60Solution 3 and 25,40Disbursements9,050Total Disbursements9,050Solution 1 Only5Solution 2 Only46	209 92 -242 334	32,411 43,614		
Applications In ProcessTotal Number of Invited Applications43,522Applications Not Submitted4,063Applications Available For Grant Determination39,459Pending Grant Determination3,068Grant Determinations3,068Zero Award10,037Ineligible Determination7,630Withdrawn By Applicant4,954Grant Award Offered To Applicant13,770Grant Awards10,602Grant Awards Offered10,602Solution 1 Only25Solution 3 Only2,15Solution 3 and 11,60Solution 3 and 25,40Disbursements9,050Total Disbursements9,050	92 -242 334	43,614		
Total Number of Invited Applications43,522Applications Not Submitted4,063Applications Available For Grant Determination39,459Pending Grant Determination3,068Grant Determinations10,037Ineligible Determination7,630Withdrawn By Applicant4,954Grant Awards13,770Grant Awards Offered To Applicant13,770Grant Awards Obligated10,602Solution 1 Only25Solution 3 Only2,15Solution 3 and 11,60Solution 3 and 25,40Disbursements9,050Solution 1 Only5Solution 2 Only46	-242 334			
Applications Not Submitted4,063Applications Available For Grant Determination39,459Pending Grant Determination3,068Grant Determinations10,037Ineligible Determination7,630Withdrawn By Applicant4,954Grant Award Offered To Applicant13,770Grant Awards10,602Grant Awards Obligated10,602Solution 1 Only25Solution 3 Only2,15Solution 3 Only2,15Solution 3 and 11,60Disbursements9,050Total Disbursements9,050Solution 2 Only46	-242 334			
Applications Available For Grant Determination39,459Pending Grant Determination3,068Grant Determinations10,037Ineligible Determination7,630Withdrawn By Applicant4,954Grant Award Offered To Applicant13,770Grant Awards10,602Grant Awards Obligated10,602Solution 1 Only25Solution 3 Only2,15Solution 3 Only2,15Total Disbursements9,050Solution 1 Only5Solution 2 Only46	334	0.004		
Pending Grant Determination3,068Grant Determinations10,037Zero Award10,037Ineligible Determination7,630Withdrawn By Applicant4,954Grant Award Offered To Applicant13,770Grant Awards13,770Grant Awards Offered13,770Grant Awards Obligated10,602Solution 1 Only25Solution 2 Only1,18Solution 3 and 11,60Solution 3 and 25,40Disbursements9,050Total Disbursements9,050Solution 2 Only46		3,821		
Grant DeterminationsZero Award10,037Ineligible Determination7,630Withdrawn By Applicant4,954Grant Award Offered To Applicant13,770Grant Awards13,770Grant Awards Offered13,770Grant Awards Obligated10,602Solution 1 Only25Solution 2 Only1,18Solution 3 and 11,60Solution 3 and 25,40Disbursements9,050Solution 1 Only5Solution 2 Only46	-64	39,793		
Zero Award10,037Ineligible Determination7,630Withdrawn By Applicant4,954Grant Award Offered To Applicant13,770Grant Awards13,770Grant Awards Offered13,770Grant Awards Obligated10,602Solution 1 Only25Solution 2 Only1,18Solution 3 Only2,15Solution 3 and 11,60Solution 3 and 25,40Disbursements9,050Solution 1 Only5Solution 2 Only46		3,004	8%	
Ineligible Determination7,630Withdrawn By Applicant4,954Grant Award Offered To Applicant13,770Grant Awards13,770Grant Awards Offered13,770Grant Awards Obligated10,602Solution 1 Only25Solution 2 Only1,18Solution 3 Only2,15Solution 3 and 11,600Solution 3 and 25,400Disbursements9,050Total Disbursements9,050Solution 1 Only460		92% Grant De	eterminations	
Withdrawn By Applicant4,954Grant Award Offered To Applicant13,770Grant Awards13,770Grant Awards Offered13,770Grant Awards Obligated10,602Solution 1 Only25Solution 2 Only1,18Solution 3 Only2,15Solution 3 and 11,60Solution 3 and 25,40Disbursements9,050Solution 1 Only5Solution 2 Only46	94	10,131	25%	
Grant Award Offered To Applicant13,770Grant Awards13,770Grant Awards Offered13,770Grant Awards Obligated10,602Solution 1 Only25Solution 2 Only1,16Solution 3 Only2,15Solution 3 and 11,60Solution 3 and 25,40Disbursements9,050Solution 1 Only5Solution 2 Only46	120	7,750	19%	
Grant Awards Grant Awards Offered 13,770 Grant Awards Obligated 10,602 Solution 1 Only 25 Solution 2 Only 1,18 Solution 3 Only 2,15 Solution 3 and 1 1,60 Solution 3 and 2 5,40 Disbursements 9,050 Total Disbursements 9,050 Solution 2 Only 46	44	4,998	13%	
Grant Awards Offered13,770Grant Awards Obligated10,602Solution 1 Only25Solution 2 Only1,18Solution 3 Only2,15Solution 3 and 11,60Solution 3 and 25,40Disbursements9,050Total Disbursements9,050Solution 2 Only46	140	13,910	35%	
Grant Awards Obligated10,602Solution 1 Only25Solution 2 Only1,16Solution 3 Only2,15Solution 3 and 11,60Solution 3 and 25,40Disbursements9,050Total Disbursements9,050Solution 2 Only46			•	Total Dollars
Solution 1 Only 25 Solution 2 Only 1,18 Solution 3 Only 2,15 Solution 3 and 1 1,60 Solution 3 and 2 5,40 Disbursements 9,050 Total Disbursements 9,050 Solution 2 Only 46	140	13,910		471,867,761.02
Solution 2 Only1,18Solution 3 Only2,15Solution 3 and 11,60Solution 3 and 25,40Disbursements9,050Total Disbursements9,050Solution 1 Only5Solution 2 Only46	179	10,781		360,978,922.77
Solution 3 Only2,15Solution 3 and 11,60Solution 3 and 25,40Disbursements9,050Total Disbursements9,050Solution 1 Only5Solution 2 Only46	7	266		13,873,933.66
Solution 3 and 1 1,60 Solution 3 and 2 5,40 Disbursements 9,050 Total Disbursements 9,050 Solution 1 Only 5 Solution 2 Only 46	41	1,221		40,056,936.16
Solution 3 and 2 5,40 Disbursements 9,050 Total Disbursements 9,050 Solution 1 Only 5 Solution 2 Only 46	8	3 2,163		57,687,920.01
Disbursements 9,050 Total Disbursements 9,050 Solution 1 Only 5 Solution 2 Only 46	42	2 1,650		63,939,002.59
Total Disbursements 9,050 Solution 1 Only 5 Solution 2 Only 46	81	5,481		185,421,130.35
Solution 1 Only 5 Solution 2 Only 46				
Solution 2 Only 46	16	9,066		236,367,620.88
Solution 2 Only 46	8	3 66		1,761,716.89
				10,602,999.82
Solution 3 Only 1,98				52,931,463.98
Solution 3 and 1 1,51				36,615,641.23
Solution 3 and 2 5,03				134,455,798.96
Housing Rehabilitation/Reconstruction Complete				,
Total Housing Rehabilitation/Reconstruction Complete 4,443		4,499		
Solution 1 1,27	56	-		
Solution 2 1,19	56			
Solution 3 Only 1,97	56	1,201		



Key Program Statistics

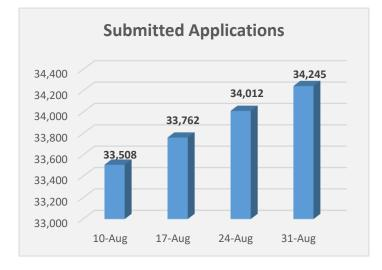
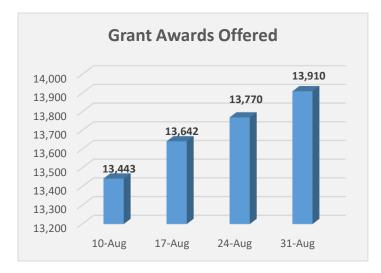


Table 3: Key Program Statistics



Invited 43,614 Homeowners to complete Applications.







Low to Moderate Income (LMI), Senior Adults and Disabled Reported

As of August 31, 2018, there are 19,203 homeowners, 56.08% of the homeowners who submitted applications, that reported their income as low to moderate. There are 12,900 homeowners, 37.67% of the homeowners who submitted applications, that reported they were 62 years of age or older.

Table 4 & 5: Submitted Applications with LMI and Urgent Need Data

Phase	Submitted Applications with LMI Reported	% LMI of Submitted Applications by Phase	Total Submitted Applications
Phase One (I)	5,088	98.20%	5,181
Phase Two (II)	5,843	98.97%	5,904
Phase Three (III)	2,298	33.12%	6,938
Phase Four (IV)	2,639	34.15%	7,728
Phase Five (V)	501	55.36%	905
Phase Six (VI)	1,325	22.00%	6,022
Undetermined	2	100.00%	2
Not In Phase	1,507	96.29%	1,565
Total	19,203	56.08%	34,245

	Submitted Applications	Percentage
Most Impacted LMI	16,916	49.40%
Most Impacted Urgent Need	14,466	42.24%
LMI	2,289	6.68%
Urgent Need	574	1.68%
Total	34,245	100.00%

Table 6: Submitted Applications with Senior Adult or Disabled Reported

Phase	Submitted Applications with Senior Adults Reported	% Senior Adults of Submitted Applications by Phase	Submitted Applications with Disabled Reported	% Disabled of Submitted Applications by Phase	Total Submitted Applications
Phase One (I)	3,334	64.35%	3,339	64.45%	5,181
Phase Two (II)	4,219	71.46%	3,238	54.84%	5,904
Phase Three (III)	1,315	18.95%	772	11.13%	6,938
Phase Four (IV)	1,647	21.31%	1,016	13.15%	7,728
Phase Five (V)	168	18.56%	171	18.90%	905
Phase Six (VI)	1,615	26.82%	824	13.68%	6,022
Undetermined	1	50.00%	2	100.00%	2
Not In Phase	601	38.40%	1,258	80.38%	1,565
Total	12,900	37.67%	10,620	31.01%	34,245

*A Senior Adult is anyone 62 years of age or older.



LMI/Most Impacted Parish Data for Obligated/Disbursed Grants

Table 7: Obligated/Disbursed Grants LMI/Most Impacted Data

	Obligated Grants			Disbursed Grants		
	Count	Total Dollars	Percentage	Count	Total Dollars	Percentage
Total Grants	10,781	360,978,922.77		9,066	236,367,620.88	
LMI	5,477	196,949,888.38	54.5%	4,470	118,966,457.60	50.3%
Urgent Need	5,304	164,029,034.39	45.5%	4,596	117,401,163.28	49.7%
Most Impacted Parishes	10,410	346,964,379.22	96.1%	8,824	230,658,748.04	97.6%
LMI	5,230	187,129,701.20	51.8%	4,323	115,615,664.68	48.9%
Urgent Need	5,180	159,834,678.02	44.3%	4,501	115,043,083.36	48.7%
Other Parishes	371	14,014,543.55	3.9%	242	5,708,872.84	2.4%
LMI	247	9,820,187.18	2.7%	147	3,350,792.92	1.4%
Urgent Need	124	4,194,356.37	1.2%	95	2,358,079.92	1.0%

Demographics for Submitted Applications

Table 8: Submitted Applications by Race

Race (Self-Reported)	Submitted Applications	Percentage
American Indian/Alaska Native	44	0.13%
American Indian/Alaska Native and White	83	0.24%
American Indian/Alaskan Native/Black-African American	53	0.15%
Asian	479	1.40%
Asian and White	45	0.13%
Black/African American	13,346	38.97%
Black/African American and White	248	0.72%
Native Hawaiian/Other Pacific Islander	33	0.10%
Other Multi-Racial	560	1.64%
White	19,306	56.38%
A Race was not provided	48	0.14%
Total	34,245	100.00%



Housing Assistance Center Activity (HAC)

Table 9: Housing Assistance Center Activity

Activity	As of 8/24/2018	Weekly Activity	As of 8/31/2018
Appointments			
Total Number of Appointments	71,955	803	72,758
Walk-ins	40,297	595	40,892
Scheduled	31,658	208	31,866
Held at office	27,100	195	27,295
Home visit	586	1	587
Cancelled	2,624	4	2,628
No Show	1,348	8	1,356
Housing Assistance Center Details			
Baton Rouge			
Total Number of Appointments	47,317	510	47,827
Walk-ins	28,967	455	29,422
Scheduled	18,350	55	18,405
Held at office	15,927	53	15,980
Home visit	223	0	223
Cancelled	1,799	2	1,801
No Show	401	0	401
Hammond			
Total Number of Appointments	14,296	169	14,465
Walk-ins	8,318	111	8,429
Scheduled	5,978	58	6,036
Held at office	4,522	49	4,571
Home visit	345	1	346
Cancelled	503	1	504
No Show	608	7	615
Lafayette			
Total Number of Appointments	5,876	96	5,972
Walk-ins	1,278	18	1,296
Scheduled	4,598	78	4,676
Held at office	4,280	77	4,357
Home visit	6	0	6
Cancelled	203	1	204
No Show	109	0	109
Monroe	4.400		4.42.4
Total Number of Appointments	4,466	28	4,494
Walk-ins	1,734	11	1,745
Scheduled	2,732	17	2,749
Held at office	2,371	16	2,387
Home visit	12	0	12
Cancelled	119	0	119
No Show	230	1	231



Call Center Activity

Table 10: Call Center Activity

Activity	As of 8/24/2018	Weekly Activity	As of 8/31/2018
Call Center			
Total Calls	270,652	3,717	274,369
Total Calls Abandoned	8,562	133	8,695
Abandoned %	3.16%	0.01%	3.17%
Total Calls Processed	262,090	3,584	265,674
Inbound	170,573	1,791	172,364
Outbound	91,517	1,793	93,310
Completed Inbound Calls Details			
Total Inbound Calls Completed	170,573	1,791	172,364
Average Wait Time	1.30 min		1.31 min
Average Call Time	5.70 min		5.69 min
Program Inquiry	48,750	460	49,210
Surveys Status Update	3,736	47	3,783
Surveys Completed	9,642	0	9,642
Case Manager Request	18,011	316	18,327
Application Status Update	60,894	711	61,605
Application In Progress	897	21	918
Application Submitted (Pending Document Upload)	6,141	30	6,171
Applications Completed	253	2	255
Damage Assessment Inquiry	2,268	4	2,272
Award Acknowledgement Inquiry	2,696	15	2,711
Construction Inquiry	3,271	57	3,328
Appeals	1,547	22	1,569
Outbound Project	80	0	80
Invalid Number/ No Answer / Busy / Left Message	9,748	96	9,844
Call Transferred	2,639	10	2,649
Completed Outbound Calls Details			
Total Outbound Calls Completed	91,517	1,793	93,310
Average Call Time	1.61 min		1.60 min
Program Inquiry	5,635	23	5,658
Survey Status Update	1,682	0	1,682
Surveys Completed	858	0	858
Case Manager Request	153	2	155
Application Status Update	16,200	460	16,660
Application In Progress	3	1	4
Application Submitted (Pending Document Upload)	610	10	620
Applications Completed	44	0	44
Damage Assessment Inquiry	14	0	14
Award Acknowledgement Inquiry	44	0	44
Construction Inquiry	303	0	303
Appeals	2	0	2
Outbound Project	5,503	50	5,553
Invalid Number/ No Answer / Busy / Left Message	30,879	749	31,628
Call Transferred	29,587	498	30,085



APPENDIX A

Table 11: Submitted Applications and Grants Offered by Louisiana House Districts

House District	Application Count	Offered Count	House District	Application Count	Offered Count	House District	Application Count	Offered Count
1	45	9	36	1	0	71	3,810	1,451
2	26	0	37	58	10	72	1,355	318
3	15	1	38	82	19	73	853	298
4	49	8	39	102	27	74	194	50
5	13	2	40	94	22	75	199	42
6	2	0	41	138	38	76	19	4
7	26	5	42	183	57	77	138	34
8	11	0	43	294	133	78	0	0
9	75	25	44	44	5	79	0	0
10	88	27	45	79	22	80	0	0
11	35	5	46	130	38	81	1,501	569
12	58	11	47	310	92	83	0	0
13	41	9	48	371	174	84	0	0
14	225	58	49	202	70	85	0	0
15	40	13	50	1	0	86	518	156
16	349	87	51	0	0	88	2,008	672
17	753	262	52	0	0	89	1	0
18	76	17	53	0	0	90	6	0
19	205	57	54	0	0	91	0	0
20	55	15	55	0	0	92	0	0
21	43	6	56	0	0	93	0	0
22	87	23	57	0	0	94	0	0
23	57	13	58	154	34	95	1,667	760
24	46	14	59	452	144	96	304	88
25	5	0	60	45	7	97	0	0
26	16	0	61	1,085	473	98	0	0
27	16	7	62	378	142	99	0	0
28	39	4	63	671	317	100	0	0
29	1,239	685	64	2,388	1,068	101	4,260	2,543
30	7	1	65	4,145	1,882	102	0	0
31	731	310	66	1,135	365	103	0	0
32	25	6	67	86	13	104	5	0
33	36	17	68	44	13	105	0	0
34	11	2	69	142	46	Unknown	0	0
35	2	0	70	46	15	Total	34,245	13,910



Table 12: Submitted Applications and Grants Offered by Louisiana Senate Districts

Senate District	Application Count	Offered Count
1	29	5
2	205	46
3	0	0
4	0	0
5	0	0
6	6,126	2,494
7	0	0
8	0	0
9	0	0
10	0	0
11	536	176
12	1,463	369
13	6,579	2,659
14	1,267	552
15	7,528	4,172
16	333	110
17	648	194
18	3,870	1,331
19	0	0
20	0	0
21	26	3

Senate District	Application Count	Offered Count
22	523	158
23	1,091	490
24	286	52
25	195	47
26	844	309
27	15	2
28	180	43
29	91	19
30	109	41
31	104	25
32	162	44
33	451	106
34	1,053	336
35	150	40
36	163	47
37	49	14
38	57	12
39	112	14
Unknown	0	0
Total	34,245	13,910



APPENDIX B

Table 13: FEMA Verified Loss (FVL), Submitted Surveys and Submitted Applications by Parish

Parish	FVL Count	Survey Count	Application Count
Acadia	1,531	514	237
Allen	75	23	12
Ascension	6,353	4,259	2,801
Avoyelles	274	133	39
Beauregard	113	56	17
Bienville	209	56	20
Bossier	607	282	115
Caddo	589	316	159
Calcasieu	266	180	78
Caldwell	154	54	33
Catahoula	72	20	7
Claiborne	208	55	23
De Soto	141	52	19
East Baton Rouge	24,248	20,705	14,694
East Carroll	237	48	26
East Feliciana	617	280	169
Evangeline	522	136	54
Franklin	58	26	10
Grant	280	79	42
Iberia	1,478	646	301
Iberville	357	133	74
Jackson	74	13	4
Jefferson Davis	508	129	57
Lafayette	4,753	2,736	1,510
LaSalle	73	28	14
Lincoln	152	30	11

Parish	FVL Count	Survey Count	Application Count
Livingston	15,892	10,974	7,456
Madison	85	57	27
Morehouse	1,005	329	179
Natchitoches	598	169	74
Ouachita	3,418	2,217	1,264
Pointe Coupee	444	154	68
Rapides	145	93	37
Red River	46	17	6
Richland	445	150	78
Sabine	100	61	18
St. Helena	976	552	330
St. James	162	103	43
St. Landry	1,615	434	197
St. Martin	1,301	534	255
St. Tammany	1,057	471	246
Tangipahoa	6,183	4,257	2,464
Union	399	100	56
Vermilion	1,786	964	481
Vernon	306	78	30
Washington	1,222	484	229
Webster	525	134	67
West Baton Rouge	110	36	9
West Carroll	336	80	44
West Feliciana	154	63	38
Winn	181	54	22
Total	*82,440	53,554	34,244

* 82,440 with FVL: 57,244 FEMA Major/Severe; 25,196 FEMA Minor

Ineligible Parishes						
Parish	Survey Count	Application Count				
Assumption	8	0				
Cameron	0	0				
Concordia	5	0				
Jefferson	19	0				
Lafourche	4	0				
Orleans	46	0				
Plaquemines	3	0				
St. Bernard	1	0				
St. Charles	3	0				
St. John the Baptist	32	0				
St. Mary	49	1				
Tensas	2	0				
Terrebonne	4	0				
Total	176	1				



APPENDIX C

Table 14: Grant Awards by Parish

Parish	Grant Awards Offered Count	Grant Awards Offered Amount	Grant Awards Obligated Count	Grant Awards Obligated Amount	Disbursed Count	Disbursed Amount
Acadia	71	\$2,186,337.09	46	\$1,236,563.26	37	\$758,209.91
Allen	2	\$69,158.58	2	\$69,158.58	1	\$22,661.10
Ascension	915	\$30,588,529.12	669	\$21,501,418.92	535	\$14,062,709.30
Avoyelles	4	\$99,080.19	2	\$34,495.51	1	\$6,070.29
Beauregard	5	\$192,941.08	3	\$146,319.21	3	\$118,270.09
Bienville	6	\$223,230.11	2	\$73,021.09	2	\$66,332.35
Bossier	33	\$1,237,580.21	11	\$438,038.99	4	\$170,863.99
Caddo	23	\$786,166.10	14	\$444,909.13	6	\$105,075.31
Calcasieu	29	\$1,047,041.42	16	\$534,374.17	11	\$291,715.36
Caldwell	10	\$344,238.41	4	\$115,569.55	2	\$66,176.59
Catahoula	3	\$151,871.07	1	\$77,766.24	0	\$0.00
Claiborne	3	\$103,195.65	2	\$58,413.70	0	\$0.00
De Soto	3	\$75,500.67	2	\$47,672.21	0	\$0.00
East Baton Rouge	7,207	\$239,024,853.25	5,992	\$202,577,650.37	5,286	\$139,462,623.14
East Carroll	4	\$190,198.44	3	\$133,077.41	2	\$35,416.04
East Feliciana	58	\$1,957,405.05	37	\$1,305,591.86	31	\$668,440.69
Evangeline	17	\$725,177.30	11	\$305,392.40	10	\$153,725.70
Franklin	1	\$45,000.00	1	\$45,000.00	1	\$45,000.00
Grant	12	\$553,391.75	4	\$142,368.92	2	\$57,989.33
Iberia	82	\$2,784,246.95	44	\$1,558,150.35	30	\$677,850.23
Iberville	14	\$771,908.71	7	\$331,079.10	5	\$103,429.39
Jefferson Davis	9	\$407,362.23	6	\$210,953.33	4	\$95,968.17
Lafayette	640	\$18,538,240.20	534	\$15,292,968.00	456	\$11,144,425.84
LaSalle	2	\$75,220.81	1	\$54,789.40	1	\$54,789.40
Lincoln	2	\$127,447.75	0	\$0.00	0	\$0.00
Livingston	2,992	\$103,968,676.37	2,225	\$73,574,598.21	1,862	\$49,694,572.51
Madison	1	\$52,470.09	1	\$52,470.09	0	\$0.00
Morehouse	49	\$2,132,716.62	27	\$1,121,376.50	17	\$260,192.76
Natchitoches	19	\$957,555.44	6	\$228,224.49	6	\$160,470.80
Ouachita	396	\$13,777,997.25	262	\$9,183,583.82	179	\$3,768,120.02
Pointe Coupee	15	\$614,187.65	8	\$310,299.47	4	\$82,938.85
Rapides	7	\$283,215.74	3	\$73,047.28	2	\$48,346.84
Red River	2	\$73,481.87	0	\$0.00	0	\$0.00
Richland	22	\$1,054,894.62	9	\$486,720.11	4	\$53,006.86
Sabine	4	\$165,376.42	2	\$86,173.77	1	\$17,503.71
St. Helena	63	\$2,695,147.98	34	\$1,437,604.63	18	\$440,317.10
St. James	7	\$393,969.80	3	\$124,385.11	2	\$84,939.57
St. Landry	39	\$1,578,080.94	20	\$667,476.11	13	\$313,500.49
St. Martin	78	\$3,185,927.20	48	\$1,853,099.48	36	\$836,118.32
St. Tammany	69	\$2,321,843.28	49	\$1,476,681.47	46	\$968,482.01
Tangipahoa	719	\$26,637,682.56	481	\$16,856,720.86	298	\$7,661,202.09
Union	11	\$353,137.49	7	\$223,181.25	3	\$74,314.26
Vermilion	158	\$4,957,561.30	117	\$3,796,987.66	95	\$2,421,249.83
Vernon	10	\$439,214.05	4	\$202,417.52	<u> </u>	\$181,903.22
Washington	47	\$1,854,341.77	35	\$1,467,206.65	30	\$717,153.39
Webster	20	\$947,751.33	<u></u>	\$346,805.71		\$199,596.42
West Baton Rouge	20	\$104,835.05	2	\$104,835.05	0	\$199,596.42
West Carroll	11		2	\$280,612.94	1	\$30,151.33
West Feliciana	11	\$537,344.46 \$410,605,39	<u> </u>	\$280,612.94 \$275,056.79	7	
West Feliciana	3	\$410,605.39 \$64,424,21	<u> </u>		<u> </u>	\$171,182.18 \$14,616,10
Total	3 13,910	\$64,424.21 \$471,867,761.02	10,781	\$14,616.10 \$360,978,922.77	9,066	\$14,616.10 \$236,367,620.88
Total	13,910	ψ4/1,00/,/01.UZ	10,701	φ300,310,322.11	9,000	φ 230,307,020.00



APPENDIX D

In 2016, after Gov. John Bel Edwards sought federal flood recovery funding for Louisiana, Congress provided three appropriations of Community Development Block Grant-Disaster Recovery funds for nationwide recovery from several disasters. These funds were allocated by the U.S. Department of Housing and Urban Development to various states. HUD allocated \$437.8 million from the first appropriation, \$1.2 billion from the second appropriation and \$51 million from the third appropriation to Louisiana. Below is a summary of the funding requested, appropriated, and allocation across Restore Louisiana programs.

PROGRAM AREA	2016 SEVERE STORMS & FLOODING: FIRST & SECOND ALLOCATIONS	THIRD ALLOCATION	TOTAL PROGRAM BUDGETS	TOTAL CONGRESSIONAL REQUEST	APPROXIMATE UNMET NEED GAP
HOMEOWNER ASSISTANCE PROGRAM	\$1,293,693,120	\$37,470,799	\$1,331,163,919	\$2,667,800,000	\$1,336,636,081
RENTAL HOUSING	\$130,000,000	\$4,163,422	\$134,163,422	\$180,000,000	\$45,836,578
INTERIM MORTGAGE ASSISTANCE	\$0	\$0	\$0	\$40,000,000	\$40,000,000
BUSINESS AND AGRICULTURE	\$62,000,000	\$0	\$62,000,000	\$120,000,000	\$58,000,000
FEMA NONFEDERAL SHARE MATCH	\$105,000,000	\$0	\$105,000,000	\$130,000,000	\$25,000,000
INFRASTRUCTURE ENHANCEMENT	\$0	\$9,800,799	\$9,800,799	\$600,000,000	\$590,199,201
ADMIN AND PLANNING	\$66,278,880	\$0	\$66,278,880		
TOTALS	\$1,656,972,000	\$51,435,020	\$1,708,407,020	\$3,737,800,000	\$2,095,671,860

Figure 1: Requested Assistance



APPENDIX E

The table below should help give you an idea of your potential for program eligibility, as well as the application phase in which you are most likely to be included and which tier of funding would most likely apply to you. Please note that to be eligible for a certain application phase, you must meet all of the checked criteria for that phase. Your survey and application results will ultimately determine your specific eligibility.

	HOMEOWNER ASSISTANCE PROGRAM						
PHASE	S AND TIERS	PHASE I	PHASE II	PHASE III	PHASE IV	PHASE V	PHASE VI
DAMAGE LEVEL	MAJOR AND SEVERE	 ✓ 	 	 	 ✓ 	 	
	100% OF REPAIRS COMPLETED	 	~				
STATUS OF REPAIRS	PARTIAL REPAIRS COMPLETED	 	 	 	 	 	
	REMAINING PROSPECTIVE WORK		 	 	~	 	
GEOGRAPHY	ALL 51 IMPACTED PARISHES		 			 	
GEOGRAPHI	10 MOST IMPACTED PARISHES			 	 		
100-YEAR FLOOD PLAIN	INSIDE		 		 	 	~
100-TEAR FLOOD FLAIN	OUTSIDE	 		 		 	~
INCOME	ALL INCOME LEVELS			 	 	 	
INCOME	LMI ONLY	 ✓ 	 				
HOMEOWNER 62+ AND/OR PERSON WITH	YES	 	 	 	 	 	~
DISABILITY IN HOME	NO			 	 	 	~
TIERED AWARD	REIMBURSEMENT OF COMPLETED WORK*	100%	100%	100%	100%	100%	100%
TERED AWARD	PROSPECTIVE CONSTRUCTION	100%	100%	100%	100%	100%	N/A

Figure 2: Phase and Tiers

* Homeowners who have completed partial or full repairs before applying to the assistance program may qualify for reimbursement of eligible expenses incurred before the application process or by September 8, 2018, whichever is sooner.

Note: On August 18, 2017, the program was expanded to include homeowners with structural flood insurance and on July 20, 2018 the program was expanded to increase the reimbursement amount from 50 percent to 100 percent for homeowners in phases 3-6.



APPENDIX F

The Housing Assistance Centers will be open 8 a.m. - 5 p.m. Monday through Friday to help homeowners fill out program applications. They also help homeowners connect with a case manager and offer a view of their options for repairs, reconstruction or reimbursement. If you would like assistance in any of these areas, please visit a Housing Assistance Center.

Figure 3: Housing Assistance Centers

HOUSING ASSISTANCE CENTERS OPEN MONDAY - FRIDAY | 8:00 A.M. - 5:00 P.M.

Baton Rouge

- VISIT: Oak Tree Building, 10000 Celtic Drive
- · CALL: (866) 735-2001

Monroe

- VISIT: Old State Farm Building, 24 Accent Drive, Suite 116
- · CALL: (318) 267-3728

Lafayette

- VISIT: 151 Southpark, Suite 500
- · CALL: (337) 252-4082

Hammond

- VISIT: 130 Robin Hood Dr
- CALL: (985) 520-6716



<u>Glossary</u>

Act of Donation: A form of property transfer without exchange of payment.

<u>Applicant:</u> All homeowners who are owner-occupants of a damaged property are applicants. All owner-occupants must sign program documents.

<u>CDBG-DR</u>: Community Development Block Grant – Disaster Recovery Program

<u>Common Area Under Roof</u>: The total area under the common roof is primarily interior, conditioned spaces, and for single-story homes, equal to the footprint of the house. The term is also synonymous with the eligible area. In addition, exterior spaces such as detached porches and garages are not considered in the eligible area.

Duplication of Benefits: A duplication of benefit is the receipt of funding from multiple sources for the same purpose. The Robert T. Stafford Disaster Assistance and Emergency Relief Act (Stafford Act) prohibits any person, business concern or other entity from receiving financial assistance from CDBG Disaster Recovery funding with respect to any part of the loss resulting from a major disaster as to which he/she has already received financial assistance under any other program or from insurance or any other sources. It is an amount determined by the program that may result in the reduction of an award value.

HCDA: Housing and Community Development Act of 1974

Housing Assistance Center (HAC): A location where applicants meet with case managers and schedule appointments.

HUD: Department of Housing and Urban Development

Low to Moderate Income (LMI) Household: A household is considered to be of low or moderate income if the household income (including income derived from assets) is at or below 80 percent of an area's median income. All income is based on the Area Median Income limits set annually by HUD for each parish or metropolitan statistical area.

<u>Major/Severe Damages:</u> \$8,000 or more of FEMA inspected real property damage or 1 foot or more of flood damage on the first floor.

<u>New Construction</u>: A replacement home that substantially exceeds the original footprint by 20% or more on the existing lot (if permitted) or the construction of a new home in a new location.

NFIP: National Flood Insurance Program. When the Program refers to NFIP in the context of eligibility or duplication of benefits, the Program is referring to private and public flood insurance programs that cover structural repairs resulting from flood damages.

<u>Reconstruction</u>: Demolition and rebuilding of an existing structure based on the program's building standards. Reconstructed property is built on the same footprint as the original structure and will not substantially exceed (limited to an increase of 20% or less) the square footage of the current or demolished structure. This requirement will subordinate to the local jurisdiction's building code requirements.

<u>Rehabilitation</u>: Repairs made to an existing structure based on the program's building standards.