SOCIAL STORY for the DUNDEE THEATER

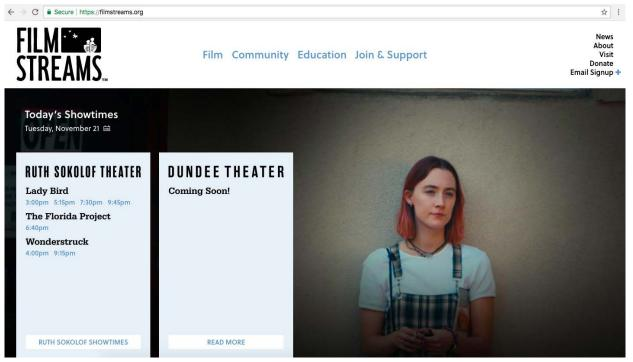
Written by UNO Speech-Language Pathology Graduate Students/UNO Transitions Program




1. I am going to see a movie at Film Streams' Dundee Theater!



2. Before I go to the theater, I can view the website <u>www.filmstreams.org</u> to see movie showtimes and learn more about each movie.



3. I will go through the double doors on the north side of the Dundee Theater, located off Capitol Avenue, to enter the theater. If there is a line at the door, I will wait patiently.




4. I will look up to view the list of movie showtimes above and to the left of the ticket booth to make sure I am buying the right ticket for the movie I want to see.




5. I will tell the employee in the box office which movie and showtime I would like a ticket to. For example, "I would like one ticket to see Wonderstruck at 4:00 please."



6. At Film Streams' Dundee Theater, there are special prices for students. If I am a student, I will tell the employee I am a student. I will show them my student ID to receive a discounted price on my ticket.



7. The employee in the ticket window will tell me the price of my ticket. For example, "That will be 10 dollars please." I will give the employee my cash or credit card.



8. The employee will give me my ticket and any change. I will keep my ticket with me as I go through the lobby.



9. If I would like to purchase food or drink from the concessions, I will patiently wait in line at concessions. If I do not want to purchase food or drink, I will continue walking through the lobby.

10. I will look at the items available and prices on the chalkboard. I will tell the employee behind the counter what I would like to purchase. For example, "I would like a fun-sized popcorn and a small Coke please."



11. I will pay for my items and take them from the employee.



12. I will give my movie ticket to a volunteer in the lobby. If there is a line, I will wait patiently until it is my turn. The volunteer will tell me if the movie I am seeing is in the regular theater or the microcinema. The microcinema is smaller than the regular theater.



13. The volunteer will take half of my ticket and give the other half back to me. They may also give me information about the movie to read.



14. I will enter the theater where my movie is playing.



15. I will look around the theater to find an open seat I would like to sit. If I am unsure if a seat is taken by another person, I will ask a person sitting near the seat, "Is this seat taken?"



16. I will take my seat and wait for the movie to start.



17. The lights will soon dim. This lets me know the movie is starting.




18. During the movie, I will watch quietly and not talk. I will not use my cell phone or put my feet on the back of someone else's chair.

19. If there are loud noises during the film that I do not like, I will cover my ears or quietly leave the theater to take a break.



20. If I have to use the restroom during the film, I can quietly exit the theater to do so.



21. When the movie ends, I will throw away any trash I may have.



22. I will exit the theater through any door marked with a red 'exit' sign. I may exit through the door inside the theater, the door just outside the theater, or the double doors I used to enter the building.



I will enjoy seeing a movie at the Dundee Theater!